
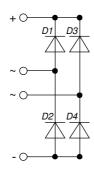
Standard Rectifier

1~ Rectifier Bridge

Part number

GBO25-16NO1





Features / Advantages:

- · Low forward voltage drop
- Planar passivated chips
- · Easy to mount with one screw
- · Space and weight savings

Applications:

- Supplies for DC power equipment
- Input rectifiers for PWM inverter
- Battery DC power supplies
- · Field supply for DC motors

Package: GBFP

- Isolation Voltage: 2500 V~
- Industry standard outline
- RoHS compliant
- Epoxy meets UL 94V-0
- Soldering pins for PCB mounting
- Base plate: Plastic overmolded tab
- Reduced weight

Terms and Conditions of Usage

The data contained in this product data sheet is exclusively intended for technically trained staff. The user will have to evaluate the suitability of the product for the intended application and the completeness of the product data with respect to his application. The specifications of our components may not be considered as an assurance of component characteristics. The information in the valid application- and assembly notes must be considered. Should you require product information in excess of the data given in this product data sheet or which concerns the specific application of your product, please contact your local sales office. Due to technical requirements our product may contain dangerous substances. For information on the types in question please contact your local sales office. Should you intend to use the product in aviation, in health or life endangering or life support applications, please notify. For any such application we urgently recommend

to perform joint risk and quality assessments;
the conclusion of quality agreements;

- to establish joint measures of an ongoing product survey, and that we may make delivery dependent on the realization of any such measures.

IXYS reserves the right to change limits, conditions and dimensions.

20171211c

GBO25-16NO1


1~

Rectifier $V_{RRM} = 1600 V$

I_{DAV} =

25 A

NE72873



LIXYS

GBO25-16NO1

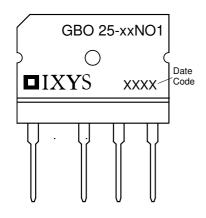
Rectifier	•				Rating	s	
Symbol	Definition	Conditions		min.	typ.	max.	Unit
V _{RSM}	max. non-repetitive reverse bloc	king voltage	$T_{VJ} = 25^{\circ}C$			1700	V
V _{RRM}	max. repetitive reverse blocking	voltage	$T_{VJ} = 25^{\circ}C$			1600	V
I _R	reverse current	$V_{R} = 1600 V$	$T_{VJ} = 25^{\circ}C$			40	μA
		$V_{R} = 1600 V$	$T_{VJ} = 150^{\circ}C$			1.5	mA
V _F	forward voltage drop	I _F = 10 A	$T_{VJ} = 25^{\circ}C$			1.06	V
		I _F = 20 A				1.17	V
		$I_{\rm F} = 10 {\rm A}$	$T_{VJ} = 150 ^{\circ}C$			0.92	V
		$I_{F} = 20 \text{ A}$				1.09	V
DAV	bridge output current	T _c = 105°C	$T_{vJ} = 175^{\circ}C$			25	Α
		rectangular d = 0.5					
V _{F0}	threshold voltage		T _{vJ} = 175°C			0.74	V
r _F	slope resistance } for power	loss calculation only				16.3	mΩ
R _{thJC}	thermal resistance junction to ca	ase				4.3	K/W
R _{thCH}	thermal resistance case to heats	sink			0.50		K/W
P _{tot}	total power dissipation		$T_c = 25^{\circ}C$			35	W
I _{FSM}	max. forward surge current	t = 10 ms; (50 Hz), sine	$T_{VJ} = 45^{\circ}C$			370	Α
		t = 8,3 ms; (60 Hz), sine	$V_{R} = 0 V$			400	Α
		t = 10 ms; (50 Hz), sine	$T_{vJ} = 150 ^{\circ}\text{C}$			315	Α
		t = 8,3 ms; (60 Hz), sine	$V_{R} = 0 V$			340	Α
l²t	value for fusing	t = 10 ms; (50 Hz), sine	$T_{VJ} = 45^{\circ}C$			685	A ² s
		t = 8,3 ms; (60 Hz), sine	$V_{R} = 0 V$			665	A ² s
		t = 10 ms; (50 Hz), sine	$T_{vJ} = 150^{\circ}C$			495	A ² s
		t = 8,3 ms; (60 Hz), sine	$V_{R} = 0 V$			480	A²s
CJ	junction capacitance	V _R = 400 V; f = 1 MHz	$T_{vJ} = 25^{\circ}C$		10		pF

20171211c

LIXYS

GBO25-16NO1

Package GBFP			Ratings				
Symbol	Definition	Conditions		min.	typ.	max.	Unit
I _{RMS}	RMS current	per terminal				70	Α
T _{vj}	virtual junction temperature			-40		175	°C
T _{op}	operation temperature			-40		150	°C
T _{stg}	storage temperature			-40		150	°C
Weight					7		g
M _D	mounting torque			0.5		0.8	Nm
F _c	mounting force with clip			20		120	Ν
$\mathbf{d}_{Spp/App}$	creepage distance on surface striking	distance through air	terminal to terminal	4.9			mm
$\mathbf{d}_{Spb/Apb}$			terminal to backside	2.5			mm
V	isolation voltage	t = 1 second		2500			V
		t = 1 minute	50/60 Hz, RMS; lıso∟ ≤ 1 mA	2100			V
R _{thJA}	thermal resistance junction to ambient				50		K/W



Ordering	Ordering Number	Marking on Product	Delivery Mode	Quantity	Code No.
Standard	GBO25-16NO1	GBO25-16NO1	Tube	16	500240

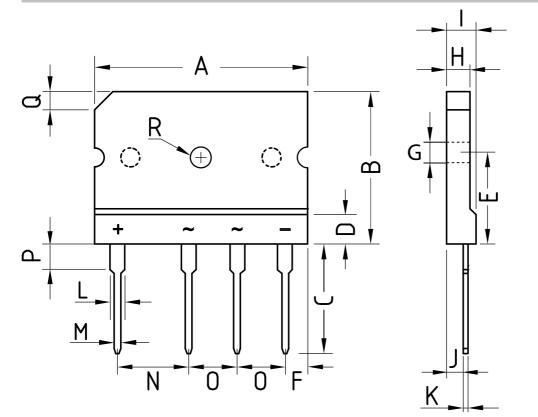
Equiva	alent Circuits for	Simulation	* on die level	$T_{VJ} = 175 ^{\circ}C$
	- Ro-	Rectifier		
V _{0 max}	threshold voltage	0.74		V
$\mathbf{R}_{0 \text{ max}}$	slope resistance *	13.7		mΩ

IXYS reserves the right to change limits, conditions and dimensions.

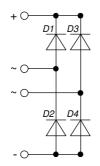
20171211c

GBO25-16NO1

Outlines GBFP

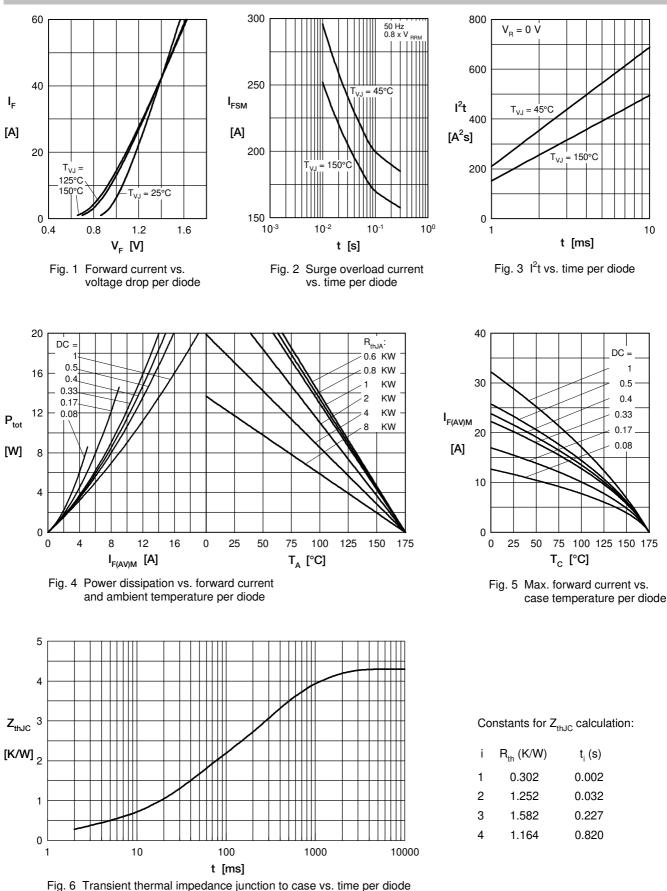


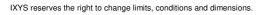
DIM.	MIN.	MAX.	
А	29.7	30.3	
В	19.7	20.3	
C D	17.0	18.0	
D	4.7	4.9	
Е	10.8	11.2	
F	2.3	2.7	
G	3.1	3.4	
Н	3.4	3.8	
Ι	4.4	4.8	
J	2.5	2.9	
K	0.6	0.8	
L	2.0	2.4	
М	0.9	1.1	
Ν	9.8	10.2	
0	7.3	7.7	
Р	3.8	4.2	
Q	(3.0) x 45°		
R (Ø)	3.1	3.4	
All Dimensions in millimeter			



LIXYS







20171211c