

APPROVAL SHEET

FREE ANTENNA

RGFRA Series / Pb free

2.4 GHz ISM Band Working Frequency

P/N: RGFRA1204021A1T

*Contents in this sheet are subject to change without prior notice.



FEATURES

- 1. Surface Mounted Devices with a small dimension of 12.0 x 4.0 x 2.0 mm³.
- 2. Embedded technology is able to future integrate with system design as well as beautifying the housing of final product.

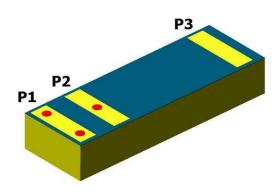
APPLICATIONS

- 1. Bluetooth, ISM 2.4GHz in samrt phone, PDA and other handheld devices.
- 2. ISM band 2.4GHz applications

DESCRIPTION

Walsin Technology Corporation develops a new antenna specified for 2.4 GHz ISM Band application, as shown in below "CONSTRUCTION". It's application typically located on this unlicensed frequency band which range covers from 2.4GHz to 2.4835GHz.

CONSTRUCTION



PIN	Definition		
P1	GND		
P2	Feed		
Р3	Soldering		

Fig 1. Outline of Free Antenna - RGFRA1204021A1T

DIMENSUIONS

Figure	Dimension		Port definition
	L	12.0 ± 0.15 mm	-
L	W	4.0 ± 0.15 mm	-
ANT1204-C3 ▼ WTC	Т	2.0 ± 0.20 mm	-
TÎ W	P_{w}	3.6 ± 0.10 mm	Pad width
P ₁ P ₂ P ₃	P ₁	1.0 ± 0.10 mm	GND
Pw	P ₂	1.0 ± 0.10 mm	Feed
	P ₃	1.0 ± 0.10 mm	Soldering terminal

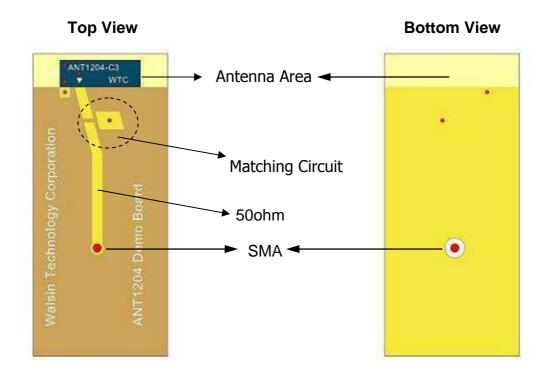


ELECTRICAL CHARACTERICS

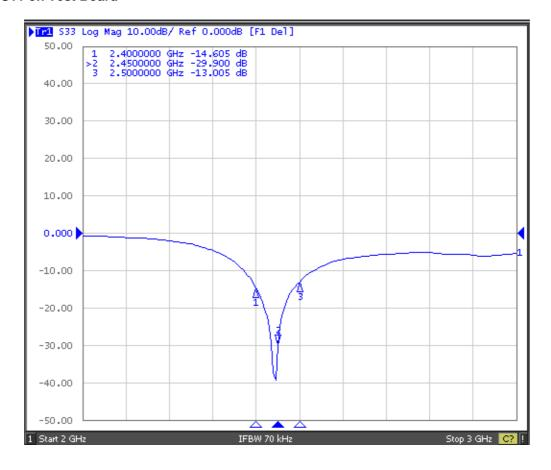
RGFRA1204021A1T	Specification
Working Frequency Range	2.4 GHz ∼ 2.5GHz
Gain	2 dBi (Typical)
VSWR	2.0 max.
Polarization	Linear
Azimuth Bandwidth	Omni-directional
Impedance	50Ω
Operation Temperature	-40°C ~ +85°C

Remark: The specification is defined based on the test board dimension as in below

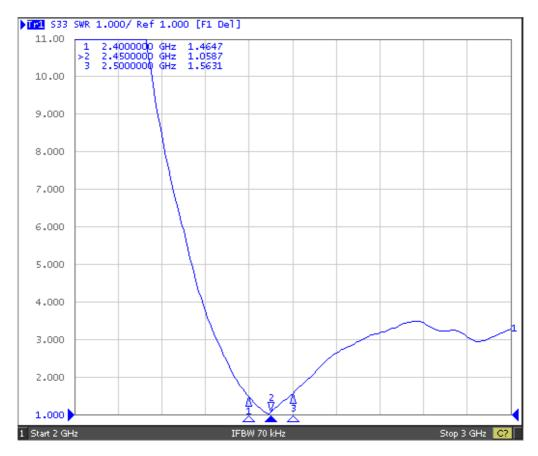
Antenna on Test Board



Antenna S11 on Test Board

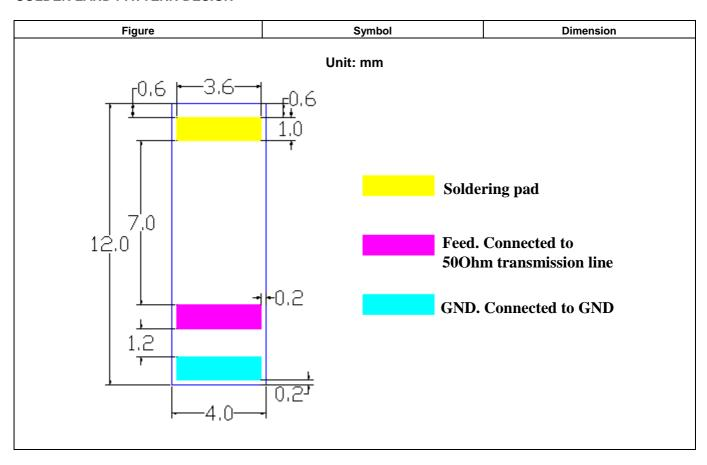


VSWR



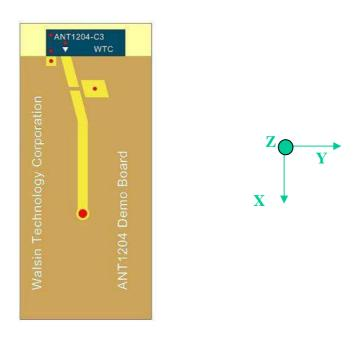


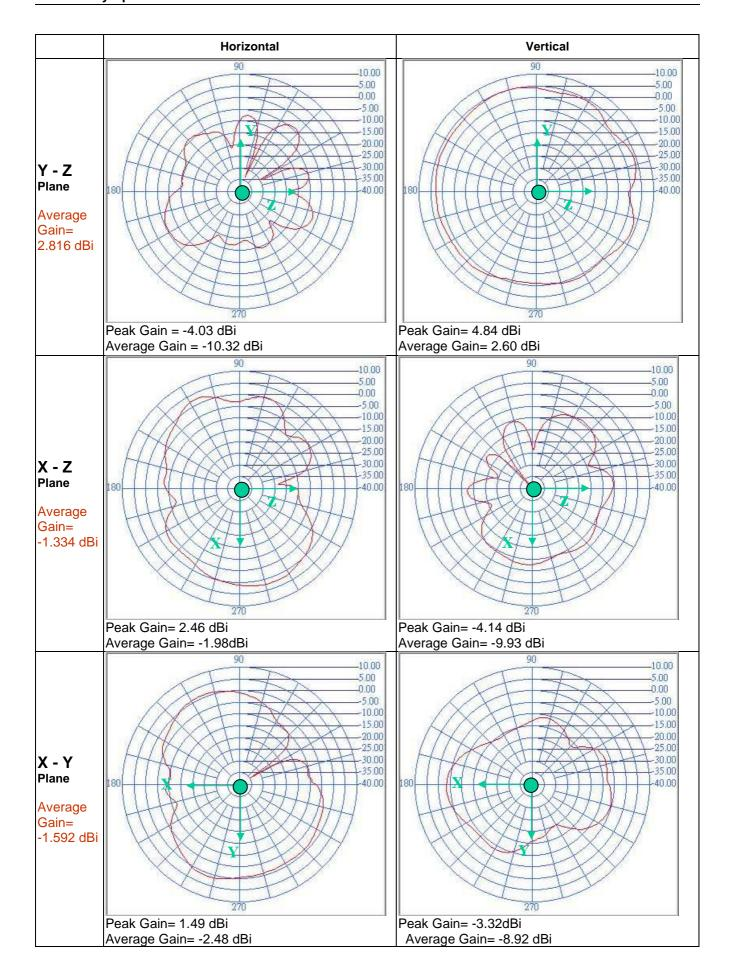
SOLDER LAND PATTERN DESIGN



RADIATION PATTERN

Radiation Pattern and Gain were dependent on measurement board design. The specification of RGFRA1204021A1T antenna was measured based on the test board size and the antenna installation position as shown in the below:







RELIABILITY TEST

Test item	Test condition / Test method	Specification
Solderability JIS C 0050-4.6 JESD22-B102D	*Solder bath temperature : 235 ± 5°C *Immersion time : 2 ± 0.5 sec	At least 95% of a surface of each terminal electrode must be covered by fresh solder.
Leaching (Resistance to dissolution of metallization) IEC 60068-2-58	*Solder : Sn3Ag0.5Cu for lead-free	Loss of metallization on the edges of each electrode shall not exceed 25%.
Resistance to soldering heat JIS C 0050-5.4	*Preheating temperature : 120~150°C, 1 minute. *Solder temperature : 270±5°C *Immersion time : 10±1 sec *Solder : Sn3Ag0.5Cu for lead-free Measurement to be made after keeping at room temperature for 24±2 hrs	No mechanical damage. Samples shall satisfy electrical specification after test. Loss of metallization on the edges of each electrode shall not exceed 25%.
Drop Test JIS C 0044	*Height: 75 cm *Test Surface: Rigid surface of concrete or steel. *Times: 6 surfaces for each units; 2 times for each side.	No mechanical damage. Samples shall satisfy electrical specification after test.
Adhesive Strength of Termination JIS C 0051- 7.4.3	*Pressurizing force : 5N(≤0603) ; 10N(>0603) *Test time : 10±1 sec	No remarkable damage or removal of the termination.
Bending test JIS C 0051- 7.4.1	The middle part of substrate shall be pressurized by means of the pressurizing rod at a rate of about 1 mm/s per second until the deflection becomes 1mm/s and then pressure shall be maintained for 5±1 sec. Measurement to be made after keeping at room temperature for 24±2 hours	No mechanical damage. Samples shall satisfy electrical specification after test.

Temperature cycle	1. 30±3 minutes at -40°C±3°C,	No mechanical damage.
JIS C 0025	2. 10~15 minutes at room temperature,	Samples shall satisfy electrical
	3. 30±3 minutes at +85°C±3°C,	specification after test.
	4. 10~15 minutes at room temperature,	
	Total 100 continuous cycles	
	Measurement to be made after keeping at	
	room temperature for 24±2 hrs	
Vibration	*Frequency: 10Hz~55Hz~10Hz(1min)	No mechanical damage.
JIS C 0040	*Total amplitude: 1.5mm	Samples shall satisfy electrical specification
	*Test times : 6hrs.(Two hrs each in three	after test.
	mutually perpendicular directions)	
High temperature	*Temperature : 85°C±2°C	No mechanical damage.
JIS C 0021	*Test duration: 1000+24/-0 hours	Samples shall satisfy electrical specification
	Measurement to be made after keeping at	after test.
	room temperature for 24±2 hrs	
Humidity	*Humidity: 90% to 95% R.H.	No mechanical damage.
(steady conditions)	*Temperature : 40±2°C	Samples shall satisfy electrical specification
JIS C 0022	*Time: 1000+24/-0 hrs.	after test.
	Measurement to be made after keeping at room temperature for 24±2	
	hrs	
	V 500km managering the first data then	
Low temperature	*Temperature : -40°C±2°C	No mechanical damage.
JIS C 0020	*Test duration : 1000+24/-0 hours	Samples shall satisfy electrical specification
	Measurement to be made after keeping at	after test.
	room temperature for 24±2 hrs	

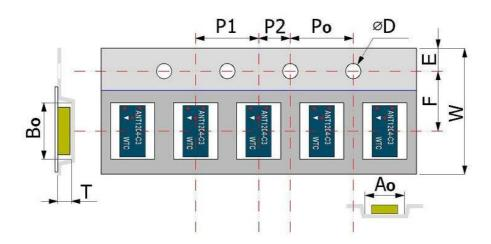
ORDERING CODE

RG	FRA	120402	1	Α	1	- Т
Walsin	Product code	Dimension	Unit of	Application	Specification	Packing
RG: RF	FRA : Antenna	code	dimension	A: 2.4GHZ ISM	Design Code	T : Reeled
/Pb free		Per 2 digits of	0 : 0.1 mm	Band		
device		Length, Width,	1 : 1.0 mm			
		Thickness :				
		e.g. :				
		120402=				
		Length 12.0,				
		Width 4.0,				
		Thickness 2.0				

Minimum Ordering Quantity: 1000 pcs per reel.

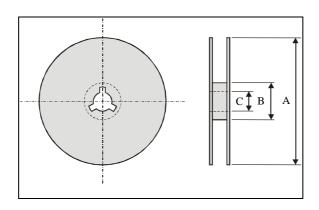
PACKAGING

Plastic Tape specifications (unit :mm)



Index	Ao	Во	ΦD	T	W
Dimension (mm)	4.3 ± 0.1	13.2 ± 0.1	2.5 ± 0.1	1.5 ± 0.1	24 ± 0.3
Index	Е	F	Po	P1	P2
Dimension (mm)	1.75 ± 0.1	11.5 ± 0.1	4.0 ± 0.1	8 ± 0.1	2.0 ± 0.1

Reel dimensions



Index A		В	С
Dimension (mm)	Φ 330 ± 5.0	Φ100 ±2.0	Φ 13.0 ± 0.5

Typing Quantity: 1000 pieces per 13"-32mm reel



CAUTION OF HANDLING

Limitation of Applications

Please contact us before using our products for the applications listed below which require especially high reliability for the prevention of defects, which might directly cause damage to the third party's life, body or property.

- (1) Aircraft equipment
- (2) Aerospace equipment
- (3) Undersea equipment
- (4) Medical equipment
- (5) Disaster prevention / crime prevention equipment
- (6) Traffic signal equipment
- (7) Transportation equipment (vehicles, trains, ships, etc.)
- (8) Applications of similar complexity and /or reliability requirements to the applications listed in the above.

Storage condition

- (1) Products should be used in 6 months from the day of WALSIN outgoing inspection, which can be confirmed.
- (2) Storage environment condition.
 - Products should be storage in the warehouse on the following conditions.

Temperature : -10 to +40°C

Humidity : 30 to 70% relative humidity

- Don't keep products in corrosive gases such as sulfur. Chlorine gas or acid or it may cause oxidization of electrode, resulting in poor solderability.
- Products should be storage on the palette for the prevention of the influence from humidity, dust and son on.
- Products should be storage in the warehouse without heat shock, vibration, direct sunlight and so on.

Products should be storage under the airtight packaged condition.