## **APPLICATION SPECIFICATION**

### 2.4/5GHz BALANCE FLEX ANTENNA

### 1.0 SCOPE

This specification describes the antenna application and surroundings. The information in this document is for reference and benchmark purposes only. The user is responsible for verifying antenna RF performance based on the user's actual implementation.

All measurements are done of the antenna mounted on a PC/ABS material block of 1mm thickness with VNA Agilent 5071C and OTA chamber. All measurements are done with the part no. 1461530100 and 1461531100 with a cable length of 100mm.

Antenna illustrations in this document are generic representations. They are not intended to be An image of any antenna listed in the scope.

### 2.0 PRODUCT DESCRIPTION

### A. DEFINITIONS OF TERMS

The overall antenna size is 34.9mm\*9mm (Figure 1).

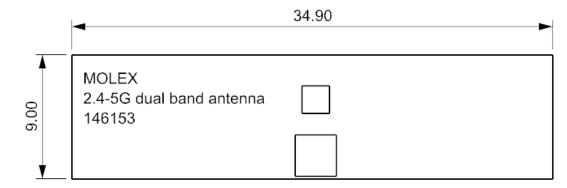


FIGURE 1. DIMENSION OF THE 2.4/5GHZ BALANCE FLEX ANTENNA

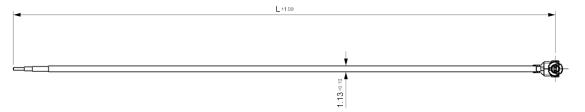


FIGURE 2. CABLE LINE VIEW OF WIFI 2.4/5GHZ BALANCE FLEX ANTENNA

REVISION:	ECR/ECN INFORMATION:	TITLE:			SHEET No.
EC No: 169066		2.4/5GHz BALANCE FLEX ANTENNA			4 - ( 4 0
F1	DATE: 2017/12/07		<b>1</b> of <b>10</b>		
DOCUMEN	T NUMBER:	CREATED / REVISED BY:	CHECKED BY:	APPRO\	/ED BY:
AS-1461530100		Kang Cheng 2017/12/07	Colin Xu 2017/12/07	Stary Song	2017/12/07

## **APPLICATION SPECIFICATION**

# B. RF PERFORMANCE OF ANTENNA LOADED WITH PC/ABS MATERIAL BLOCK OF 1MM THICKNESS IN FREE SPACE

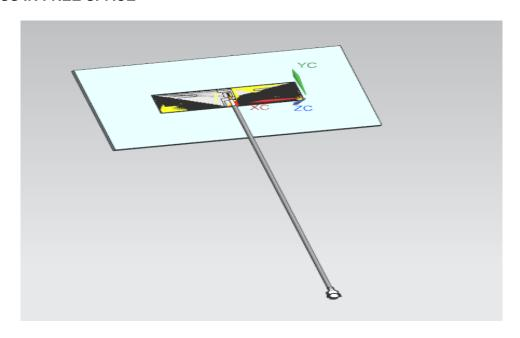


FIGURE 2.1. ANTENNA LOADED WITH PC/ABS BLOCK OF 1MM THICKNESS

DESCRIPTION	TEST CONDITION	REQUIREMENTS		
Frequency Range	2.4GHz~5.85GHz	2.4GHz~2.5GHz	5.15GHz~5.85GHz	
Return Loss	Antenna loaded on PC/ABS housing (thickness 1mm) with 100mm 1.13mm diameter micro coaxial cable Measured by VNA5071C	< -10 dB		
Peak Gain (Max)	Measure antenna on recommended PC/ABS housing through OTA chamber	3.0dBi	4.0dBi	
Total Efficiency	Measure antenna on recommended PC/ABS housing through OTA chamber	>75% >75%		
Polarization	Measure antenna on recommended PC/ABS housing through OTA chamber	Linear		
Input Impedance	Measure antenna on recommended PC/ABS housing through VNA E5071C	50 Ohms		

REVISION:	ECR/ECN INFORMATION:	TITLE:			SHEET No.		
<b>E</b> 4	EC No: 169066	2.4/5GHz B	<b>2</b> of <b>10</b>				
F1	DATE: 2017/12/07						
DOCUMENT NUMBER:		CREATED / REVISED BY:	CHECKED BY:	APPRO\	/ED BY:		
AS-1461530100		Kang Cheng 2017/12/07	Colin Xu 2017/12/07	Stary Song	2017/12/07		

## APPLICATION SPECIFICATION

#### 3.0 REFERENCE DOCUMENTS

- SALES DRAWING: SD-1461530100 AND 1461531100.
- PRODUCT SPECIFICATION: PS-1461530100
- PACKAGING INFORMATION REFER TO THE MOLEX RELATED PACKAGING DRAWINGS.

### 4.0 RF PERFORMANCE AS A FUNCTION OF IMPLEMENTATION

## 4.1 ANTENNA RF PERFORMANCE AS A FUNCTION OF DIFFERENT LOCATION WITH VERTICAL GROUND

Four ground locations with vertical ground have been evaluated, with different distances from the antenna and these locations are shown in figure 4.1. The PCB size is 90mm\*90mm and we move the PCB to four locations for each test. The antennas meet the spec of the return loss and the total efficiency specification at location 4. The minimum ground distance from antenna is recommended to be 20mm to meet the antenna specification.

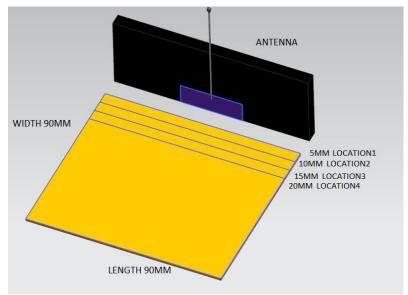


FIGURE 4.1 FOUR LOCATIONS WITH VERTICAL GROUND

Ground Area: 90mm\*90mm

(a)Location 1: Distance between antenna and ground is about 5mm. (b)Location 2: Distance between antenna and ground is about 10mm (c)Location 3: Distance between antenna and ground is about 15mm. (d)Location 4: Distance between antenna and ground is about 20mm.

REVISION:	ECR/ECN INFORMATION:	TITLE:			SHEET No.
F1	EC No: <b>169066</b>	2.4/5GHz BALANCE FLEX ANTENNA			<b>3</b> of <b>10</b>
	DATE: <b>2017/12/07</b>		30110		
DOCUMENT NUMBER:		CREATED / REVISED BY:	CHECKED BY:	APPRO\	/ED BY:
AS-1461530100		Kang Cheng 2017/12/07	Colin Xu 2017/12/07	Stary Song	2017/12/07

## **APPLICATION SPECIFICATION**

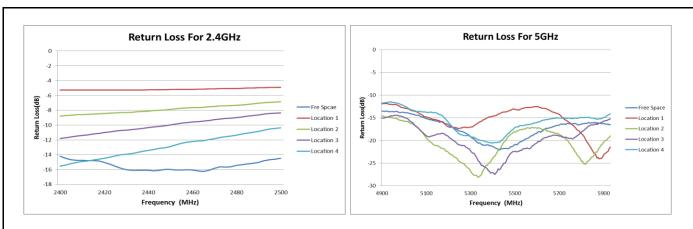


FIGURE 4.1.1 RETURN LOSS OF ANTENNA AT 2.4/5GHZ BAND AT FOUR LOCATIONS WITH VERTICAL GROUND

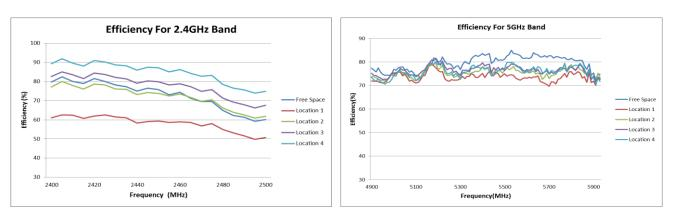


FIGURE 4.1.2 EFFICIATION OF ANTENNA AT 2.4/5GHZ BAND AT FOUR LOCATIONS WITH VERTICAL GROUND

REVISION:	ECR/ECN INFORMATION:	TITLE:			SHEET No.	
<b>L</b> 4	EC No: <b>169066</b>	2.4/5GHz BALANCE FLEX ANTENNA			4 (40	
F1	DATE: 2017/12/07	4 of 1				
DOCUMENT NUMBER:		CREATED / REVISED BY:	CHECKED BY:	APPRO\	/ED BY:	
AS-1461530100		Kang Cheng 2017/12/07	Colin Xu 2017/12/07	Stary Song	2017/12/07	

## APPLICATION SPECIFICATION

# 4.2 ANTENNA RF PERFORMANCE AS A FUNCTION OF DIFFERENT LOCATION WITH PARALLEL GROUND

Four ground locations with parallel ground have been evaluated, and these locations are shown in figure 4.2. The PCB size is 90mm\*90mm and we move the PCB to four locations for each test. Though the antenna cannot meet the return loss specification at 2.4GHz band at location 4 but it can fulfill the efficiency specification. The minimum ground distance from the ground is recommended to be 20mm from the antenna to meet the total efficiency specification.

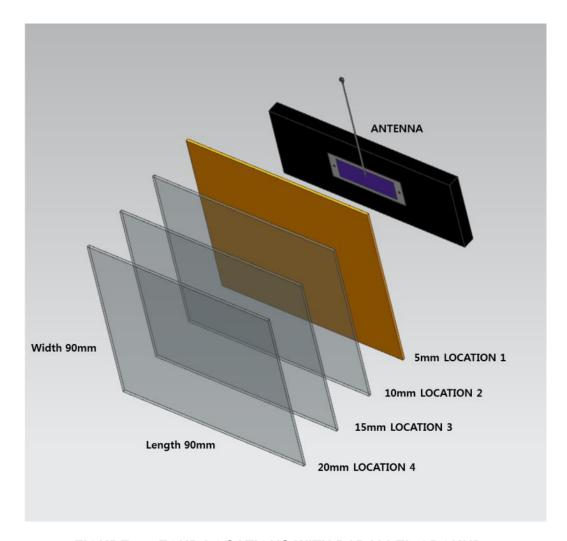


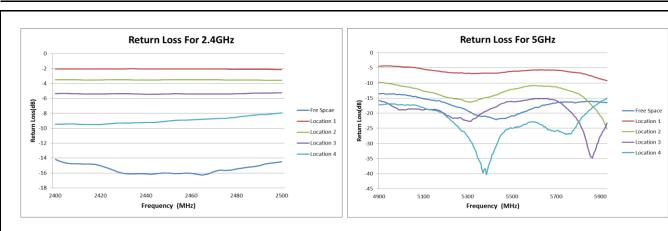
FIGURE 4.2 FOUR LOCATIONS WITH PARALLEL GROUND

Ground Area: 90mm\*90mm

(a)Location 1: Distance between antenna and ground is about 5mm(b)Location 2: Distance between antenna and ground is about 10mm.(c)Location 3: Distance between antenna and ground is about 15mm.(d)Location 4: Distance between antenna and ground is about 20mm.

REVISION:	ECR/ECN INFORMATION:	TITLE:			SHEET No.
<b>E</b> 4	EC No: 169066	2.4/5GHz B	F -: 10		
F1	DATE: 2017/12/07		<b>5</b> of <b>10</b>		
DOCUMEN	T NUMBER:	CREATED / REVISED BY:	REATED / REVISED BY: CHECKED BY: APPRO		/ED BY:
AS-1461530100		Kang Cheng 2017/12/07	Colin Xu 2017/12/07	Stary Song	2017/12/07

## **APPLICATION SPECIFICATION**



### FIGURE 4.2.1 RETURN LOSS OF ANTENNA AT 2.4/5GHZ BAND AT FOUR LOCATIONS WITH PARALLEL GROUND

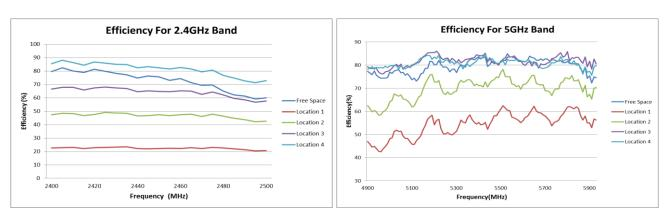


FIGURE 4.2.2 EFFICIENCY OF ANTENNA AT 2.4/5GHZ BAND AT FOUR LOCATIONS WITH PARALLEL GROUND

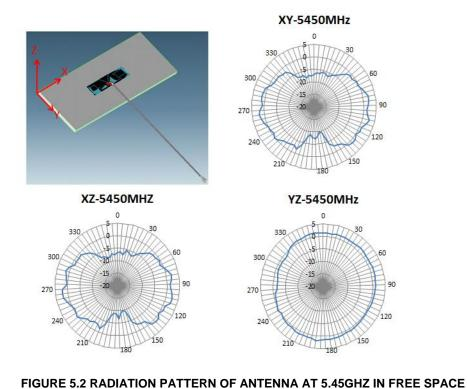
				SHEET No.		
EC No: 169066	2.4/5GHz B	ALANCE FLEX AN	TENNA	<b>6</b> of <b>10</b>		
DATE: 2017/12/07						
DOCUMENT NUMBER:	CREATED / REVISED BY:	CHECKED BY:	APPRO\	VED BY:		
AS-1461530100	Kang Cheng 2017/12/07	Colin Xu 2017/12/07	Stary Song	2017/12/07		



## **APPLICATION SPECIFICATION**

# 

FIGURE 5.1 RADIATION PATTERN OF ANTENNA AT 2.45GHZ IN FREE SPACE



REVISION:	ECR/ECN INFORMATION:	TITLE:			SHEET No.
<b>L</b> 4	EC No: <b>169066</b>	2.4/5GHz B	7 (40		
F1	DATE: <b>2017/12/07</b>		<b>7</b> of <b>10</b>		
DOCUMENT NUMBER:		CREATED / REVISED BY: CHECKED BY: APPR		APPRO\	VED BY:
AS-1461530100		Kang Cheng 2017/12/07	Colin Xu 2017/12/07	Stary Song	2017/12/07



## **APPLICATION SPECIFICATION**

### 6.0 THE ANTENNA PERFORMANCE VARIATION WITH CABLE LENGTH

## 6.0.1 CABLE LOSS

ITEM	DESCRIPTION	TEST CONDITION	REQUIREMENT	
6.0.1.1	Frequency Range	2 GHz~6GHz	2GHz~3GHz	5GHz~6.0GHz
6.0.1.2	Attenuation	1m cable measured by VNA5071C	≤3.5dB/m	≤5dB/m

### 6.0.2 CABLE LENGTH AFFECT THE ANTENNA PERFORMANCE

Balance antenna resonance is insensitive by cable length, but the cable loss will affect the total efficiency. Refer to 6.0.1

### 6.0.3 FOR EXAMPLE

Base on the 100mm cable performance, we can mostly compute the 300mm cable's.

	100mm	n cable		300mm cable	
Frequency (MHz)	Efficiency (dB)	Efficiency (%)	cable loss	Efficiency (dB)	Efficiency (%)
	Х		X-LOSS=Y	Y	
2400	-1.06132	78.3192	0.2m*3.5dB/m	-1.76132	66.66
2410	-1.00181	79.3997		-1.70181	67.58
2420	-1.03427	78.8086		-1.73427	67.08
2430	-0.929705	80.729		-1.629705	68.71
2440	-1.06668	78.2226		-1.76668	66.58
2450	-1.05499	78.4334		-1.75499	66.76
2460	-1.03892	78.7241		-1.73892	67.01
2470	-1.15769	76.6004		-1.85769	65.20
2480	-1.12229	77.2274		-1.82229	65.73
2490	-1.24719	75.0379		-1.94719	63.87
2500	-1.20995	75.6841		-1.90995	64.42

AS-1461530100		Kang Cheng 2017/12/07	Colin Xu 2017/12/07	Stary Song	2017/12/07		
DOCUMENT NUMBER:		CREATED / REVISED BY:	CHECKED BY:	APPRO\	/ED BY:		
ГІ	DATE: 2017/12/07						
F1	EC No: <b>169066</b>	2.4/5GHz B	<b>8</b> of <b>10</b>				
REVISION:	ECR/ECN INFORMATION:	TITLE:			SHEET No.		



## **APPLICATION SPECIFICATION**

	100mm cable			300mm cable	
Frequency (MHz)	Efficiency (dB)	Efficiency (%)	cable loss	Efficiency (dB)	Efficiency (%)
	X	-	X-LOSS=Y	Υ	
4900	-1.11	77.37	0.2*5dB/m	-2.11	61.46
4930	-1.11	77.51		-2.11	61.57
4960	-1.29	74.35		-2.29	59.05
4990	-1.27	74.72		-2.27	59.35
5020	-1.11	77.52		-2.11	61.58
5050	-1.15	76.67		-2.15	60.90
5080	-1.18	76.27		-2.18	60.58
5110	-1.29	74.34		-2.29	59.05
5140	-1.18	76.24		-2.18	60.56
5170	-1.05	78.57		-2.05	62.41
5200	-0.96	80.10		-1.96	63.62
5230	-0.95	80.33		-1.95	63.81
5260	-1.04	78.69		-2.04	62.50
5290	-1.06	78.39		-2.06	62.27
5320	-0.96	80.20		-1.96	63.70
5350	-0.90	81.32		-1.90	64.59
5380	-0.84	82.32		-1.84	65.39
5410	-0.82	82.84		-1.82	65.80
5440	-1.00	79.39		-2.00	63.06
5470	-0.93	80.70		-1.93	64.10
5500	-0.90	81.25		-1.90	64.54
5530	-0.71	84.96		-1.71	67.49
5560	-0.80	83.20		-1.80	66.09
5590	-0.88	81.60		-1.88	64.82
5620	-0.86	82.03		-1.86	65.16
5650	-0.80	83.09		-1.80	66.00
5680	-0.83	82.68		-1.83	65.68
5710	-0.83	82.62		-1.83	65.62
5740	-0.85	82.23		-1.85	65.32
5770	-0.87	81.90		-1.87	65.05
5800	-0.88	81.57		-1.88	64.79
5830	-0.94	80.54		-1.94	63.98
5860	-1.07	78.24		-2.07	62.15
5890	-1.29	74.27		-2.29	58.99
5920	-1.25	74.99		-2.25	59.57
5930	-1.27	74.60		-2.27	59.26

• The data is just for your reference, all accurate performance should be according to the test results in the OTA chamber.

REVISION:	ECR/ECN INFORMATION:	TITLE:			SHEET No.
F1	EC No: 169066	2.4/5GHz B	<b>9</b> of <b>10</b>		
	DATE: 2017/12/07				
DOCUMENT NUMBER:		CREATED / REVISED BY:	CHECKED BY:	APPROVED BY:	
AS-1461530100		Kang Cheng 2017/12/07	Colin Xu 2017/12/07	Stary Song	2017/12/07

# molex<sup>®</sup>

## **APPLICATION SPECIFICATION**

## 7.0 ASSEMBLY GUIDELINES

During the assembly of the antenna in a device, the cable needs to be positioned away from the antenna flex. The antenna cable should not be close to the antenna flex. The cable has to be away from the pattern at least 5mm.


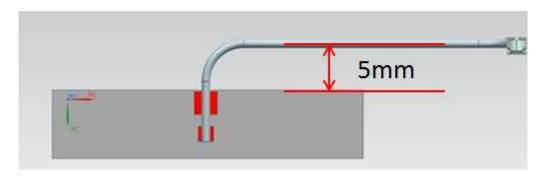


FIGURE 7.1 ASSEMBLY GUIDELINE



**FIGURE 7.2 CABLE BENDING** 

REVISION:	ECR/ECN INFORMATION:	TITLE:			SHEET No.
F1	EC No: 169066	2.4/5GHz B	<b>10</b> of <b>10</b>		
	DATE: 2017/12/07				
DOCUMENT NUMBER:		CREATED / REVISED BY:	CHECKED BY:	APPROVED BY:	
AS-1461530100		Kang Cheng 2017/12/07	Colin Xu 2017/12/07	Stary Song	2017/12/07