



Part No. 1001013 Wi-Fi / BT SMD On Ground / Off Ground Antenna

2400 - 2485 MHz

Supports: Wi-Fi applications, Agriculture, Automotive, Bluetooth, Zigbee, WLAN, Smart Home, Healthcare, Digital Signage



FR4 Wi-Fi / Bluetooth Antenna

2400 – 2485 MHz

KEY BENEFITS Stay-in-Tune

IMD antenna technology provides superior RF field containment, resulting in less interaction with surrounding components.

Quicker Time-to-Market

By optimizing antenna size, performance and emissions, customer and regulatory specifications are more easily met.

Reliability

Products are the latest RoHS version compliant.

APPLICATIONS

•	Embedded	•	Telematics
	design	•	Tracking
•	Cellular,	•	Healthcare
	Headsets,	•	M2M,
	Tablets		Industrial
•	Gateway,		devices
	Access	•	Smart Grid
	Point	•	OBD-II
	I I and all a I al		

Handheld

Ethertronics' antennas deliver on the key needs of device designers for higher functionality and performance in smaller/thinner designs. These innovative antennas provide compelling advantages for a 2.4 GHz enabled handheld devices, media players and other mobile devices.

Real-World Performance and Implementation

Antennas may look alike on the outside, but the important difference is inside. Other antennas may contain simple PIFA or monopole designs that interact with their surroundings, complicating layout or changing performance with use position. Ethertronics' antennas utilize patented IMD technology to deliver a unique size and performance combination.

Greater Flexibility

Ethertronics' IMD technology enables the advance antenna design that delivers superior performance in reception critical applications. 1001013 is capable of being used in off-ground and on-ground (over metal) environments.

Electrical Specifications

Typical Characteristics, on 50 x 70 mm PCB

Frequency	2400 – 2485 MHz		
Mounting	Off Ground	On Ground (Over Metal)	
VSWR Match	1.5:1 max	1.8:1 max	
Average Efficiency	76%	48%	
Peak Gain	2.6 dBi	0.7 dBi	
Feed Point Impedance	50 ohms u	unbalanced	
Polarization	Linear		
Power Handling	0.5 Watt CW		

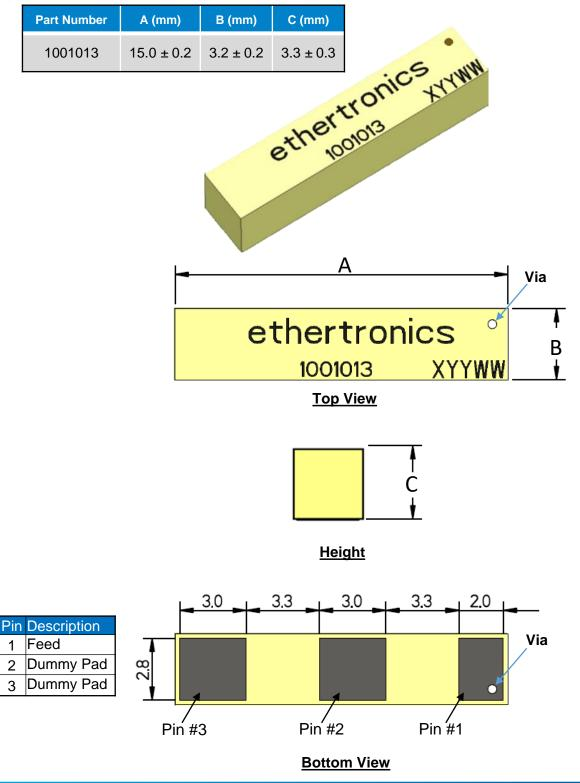
Mechanical Specifications & Ordering Part Number

Ordering Part Number	1001013	
Size (mm)	15.0 x 3.2 x 3.3	
Mounting	Surface mounted to the PCB	
Weight (grams)	0.2	
Packaging	Tape & Reel	
Demo Board	1001013-02	



Antenna Dimensions

Typical antenna dimensions (mm)

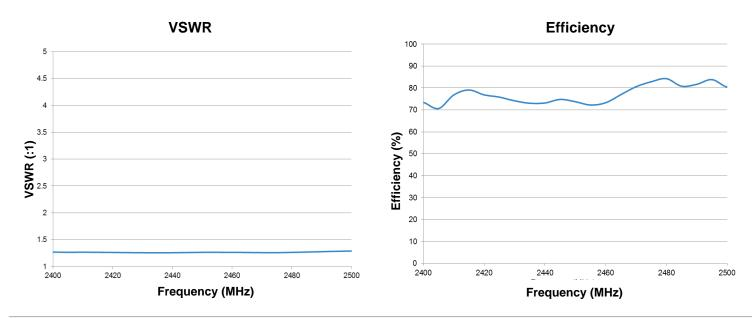


tel +(1) 858.550.3820 | fax +(1) 858.550.3821 email: eth.info@avx.com 5501 Oberlin Drive, Suite 100 San Diego, CA 92121 - USA



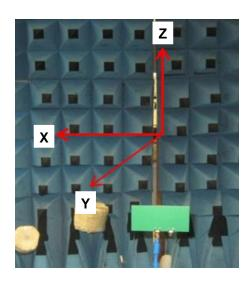
VSWR and Efficiency Plots (Off-Ground)

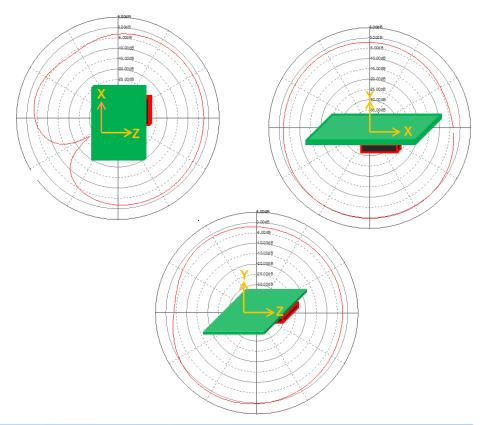
Typical performance on 50 x 70 mm PCB



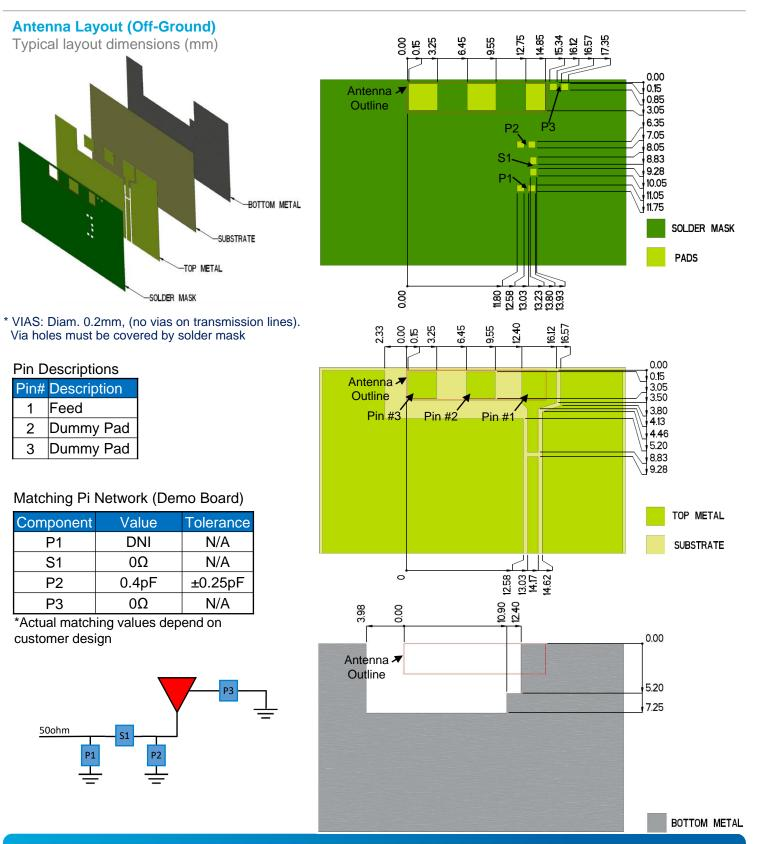
Antenna Radiation Patterns (Off-Ground)

Typical performance on 50 x 70 mm PCB







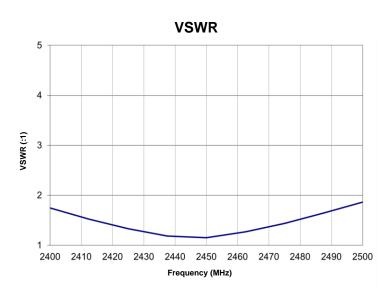


tel +(1) 858.550.3820 | fax +(1) 858.550.3821 email: eth.info@avx.com 5501 Oberlin Drive, Suite 100 San Diego, CA 92121 - USA

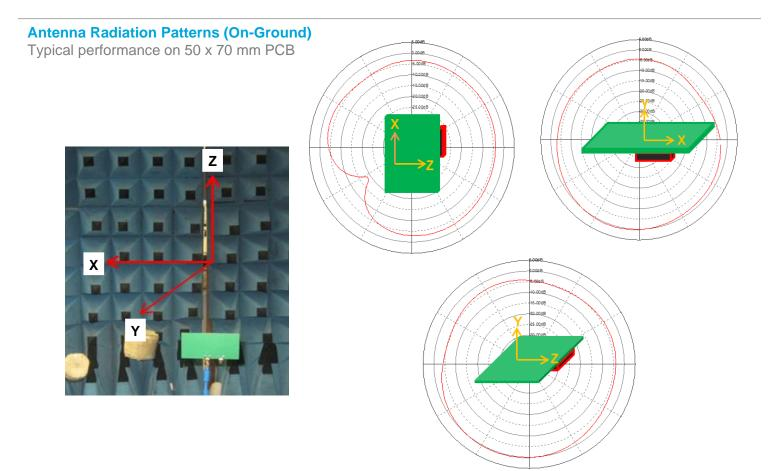


VSWR and Efficiency Plots (On-Ground)

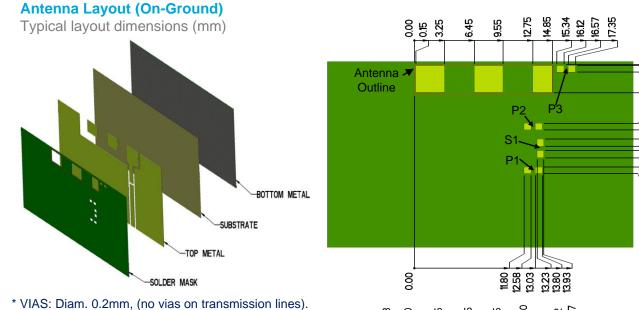
Typical performance on 50 x 70 mm PCB











VIAS: Diam. 0.2mm, (no vias on transmission lines). Via holes must be covered by solder mask

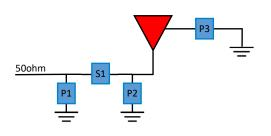
Pin Descriptions

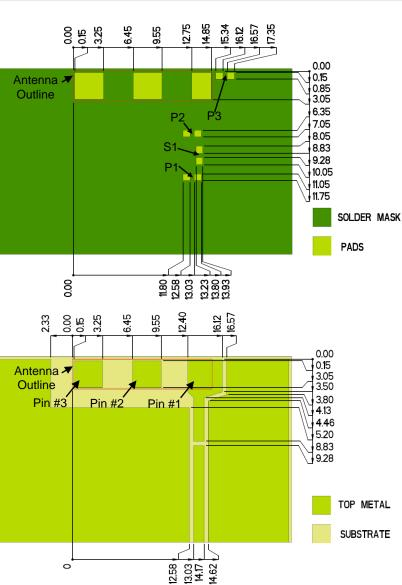
Pin#	Description	
1	Feed	
2	Dummy Pad	
3	Dummy Pad	


Matching Pi Network (Demo Board)

Component	Value	Tolerance	
P1	DNI	N/A	
S1	0Ω	N/A	
P2	DNI	N/A	
P3	0Ω	N/A	

*Actual matching values depend on customer design







BOTTOM METAL

tel +(1) 858.550.3820 | fax +(1) 858.550.3821 email: eth.info@avx.com 5501 Oberlin Drive, Suite 100 San Diego, CA 92121 - USA



2.4 GHz Ethertronics' Embedded Antenna Specifications.

Ethertronics produces a wide variety of standard and custom antennas to meet user needs.

Antenna Demo Board 1001013-02 Off-Ground

Part Number	A (mm)	B (mm)	C (mm)
1001013-02	70.0	50.0	15.0

