

Data brief

Standard I²C and SPI EEPROM memory expansion board based on M24xx and M95xx series for STM32 Nucleo



Features

- Easy portability across different MCU families
- Equipped with Arduino™ UNO R3 connector
- Compatible with STM32 Nucleo boards
- Free comprehensive development firmware library and sample implementation available when the X-NUCLEO-EEPRMA1 expansion board is plugged on top of a NUCLEO-F401RE or NUCLEO-L053R8 development board
- Developer can choose and solder an EEPROM to be tested using the evaluation software provided
- RoHS and WEEE compliant



Description

The X-NUCLEO-EEPRMA1 expansion board is based on M24xx I²C and M95xx SPI EEPROM for data reading and writing.

The expansion board acts as an external storage device that can be used to store data such as manufacturing traceability, calibration, user setting, error flags, data log and monitoring data to make applications more flexible and accurate.

The X-NUCLEO-EEPRMA1 expansion board is compatible with the Arduino UNO R3 connector pin assignment and can be easily plugged to any STM32 Nucleo development board. You can mount the ST morpho connectors if required.

Product summary		
Standard I ² C and SPI EEPROM memory expansion board based on M24xx and M95xx series for STM32 Nucleo	X-NUCLEO-EEPRMA1	
STM32 Nucleo-64 development board with STM32F401RE MCU	NUCLEO-F401RE	
STM32 Nucleo-64 development board with STM32L053R8 MCU	NUCLEO-L053R8	



1 Schematic diagrams

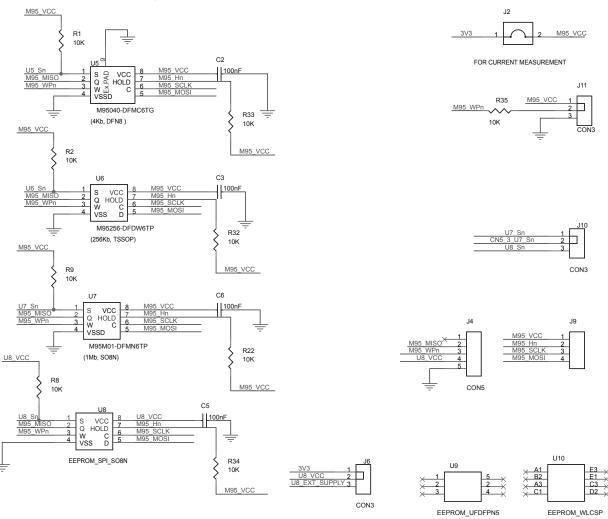
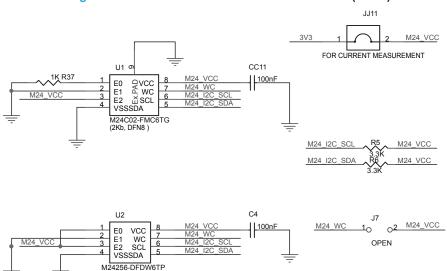


Figure 1. X-NUCLEO-EEPRMA1 circuit schematic (1 of 4)

DB3728 - Rev 1 page 2/6



Figure 2. X-NUCLEO-EEPRMA1 circuit schematic (2 of 4)



(256Kb, TSSOP)

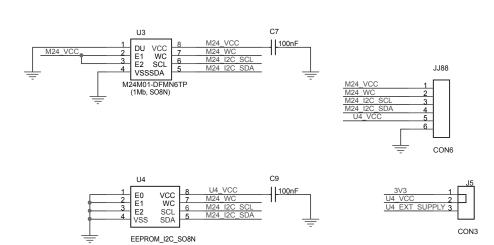
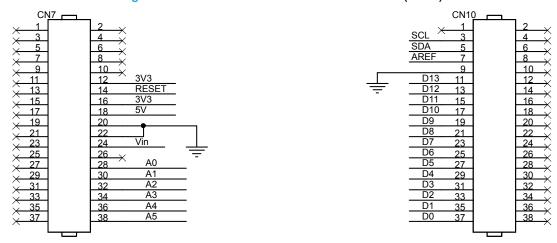


Figure 3. X-NUCLEO-EEPRMA1 circuit schematic (3 of 4)



DB3728 - Rev 1 page 3/6



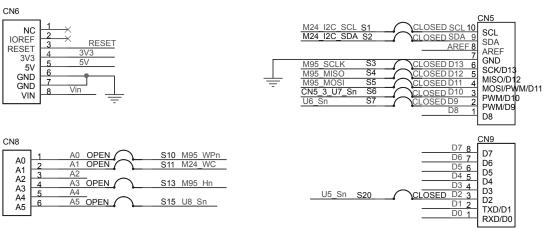


Figure 4. X-NUCLEO-EEPRMA1 circuit schematic (4 of 4)

DB3728 - Rev 1 page 4/6



Revision history

Table 1. Document revision history

Date	Version	Changes
02-Oct-2018	1	Initial release.

DB3728 - Rev 1 page 5/6



IMPORTANT NOTICE - PLEASE READ CAREFULLY

STMicroelectronics NV and its subsidiaries ("ST") reserve the right to make changes, corrections, enhancements, modifications, and improvements to ST products and/or to this document at any time without notice. Purchasers should obtain the latest relevant information on ST products before placing orders. ST products are sold pursuant to ST's terms and conditions of sale in place at the time of order acknowledgement.

Purchasers are solely responsible for the choice, selection, and use of ST products and ST assumes no liability for application assistance or the design of Purchasers' products.

No license, express or implied, to any intellectual property right is granted by ST herein.

Resale of ST products with provisions different from the information set forth herein shall void any warranty granted by ST for such product.

ST and the ST logo are trademarks of ST. All other product or service names are the property of their respective owners.

Information in this document supersedes and replaces information previously supplied in any prior versions of this document.

© 2018 STMicroelectronics - All rights reserved

DB3728 - Rev 1 page 6/6