


7mmL, For Audio Equipment



- Acoustic series, with 7mm height.
- Compliant to the RoHS directive (2011/65/EU).

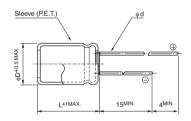




### ■ Specifications

Item	Performance Characteristics										
Category Temperature Range	-40 to +85°C										
Rated Voltage Range	6.3 to 50V										
Rated Capacitance Range	1 to 220µF										
Capacitance Tolerance	±20% at 120Hz, 20°C										
Leakage Current	After 2 minutes' application of rated voltage at 20°C, leakage current is not more than 0.01CV or 3 (μA) , whichever is greater.										
	Measurement frequency : 120Hz at 20°C										
Tangent of loss angle (tan δ)	Rated voltage (V)	6.3	10	16		25	35	50			
	tan δ (MAX.)	0.24	0.20	0.16		0.14	0.12	0.10			
	Measurement frequency: 120Hz										
	Rated voltage (V)		6.3	10	16	25	35	50			
Stability at Low Temperature	Impedance ratio	$Z$ –25 $^{\circ}$ C / $Z$ +20 $^{\circ}$ C	4	3	2	2	2	2			
	ZT / Z20 (MAX.)	Z-40°C / Z+20°C	8	6	4	4	3	3			
	The appointment is the district the liberary to the state of the state										
Endurance	The specifications listed at right shall be met when the capacitors are restored to 20°C after the rated voltage is applied for 1000 hours at			Capacitance change		Within ±20% of the initial capacitance value					
				tan δ		200% or less than the initial specified value					
	85°C.  Leakage current Less than or equal to the initial specified value										
Shelf Life	After storing the capacitors under no load at 85°C for 1000 hours and then performing voltage treatment based on JIS C 5101-4 clause 4.1 at 20°C, they shall meet the specified values for the endurance characteristics listed above.										
Marking	Printed with black color letter on gold sleeve.										

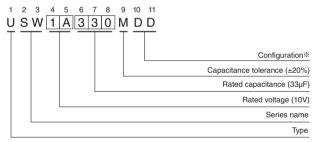
# ■ Radial Lead Type





			(mm)
φD	4	5	6.3
Р	1.5	2.0	2.5
φd	0.45	0.45	0.45

# Type numbering system (Example : 10V 33μF)



 φ D
 Pb-free leadwire Pb-free PET sleeve

 4 to 6.3
 DD

### Dimensions

	V	6.3		10		16		25		35		50	
Cap.(µF) Code		0.5 0J		1A		1C		1E		1V		1H	
1	010		1		!				1		1	4 × 7	10
2.2	2R2		i		i		i		i		i	4 × 7	19
3.3	3R3		-		1				!			4 × 7	24
4.7	4R7		1		1				1	4 × 7	24	4 × 7	28
10	100				i	4 × 7	28	4 × 7	28	4 × 7	31	5 × 7	¦ 38
22	220	4×7	34	4 × 7	35	4 × 7	39	5×7	48	5×7	52	6.3 × 7	58
33	330	4×7	40	4 × 7	43	5×7	55	5 × 7	58	6.3 × 7	65		
47	470	4×7	48	5×7	59	5 × 7	65	6.3 × 7	71				
100	101	5×7	78	6.3 × 7	87	6.3 × 7	98		-			Case size	Rated
220	221	6.3×7	120		į				1		1	φD×L (mm)	ripple

### • Frequency coefficient of rated ripple current

' '					
Frequency	50Hz	120Hz	300Hz	1kHz	10kHz or more
Coefficient	0.70	1.00	1.17	1.36	1.50

Rated ripple current (mArms) at 85°C 120Hz

Please refer to page 20, 21, 22 about the formed or taped product spec. Please refer to page 4 for the minimum order quantity.