

LPD3624CV

36-watt power supply for LED lighting in the IP67 housing

FEATURES:

- compact design
- IP67 enclosure
- reliable and powerful
- high efficiency
- fully protected
- compliant with international lighting standards
- easy to mount housing

APPLICATIONS:

- indoor lighting systems
- retail and industrial lighting
- stage lighting
- digital signage systems
- architectural lighting
- horticultural lighting
- emergency lighting



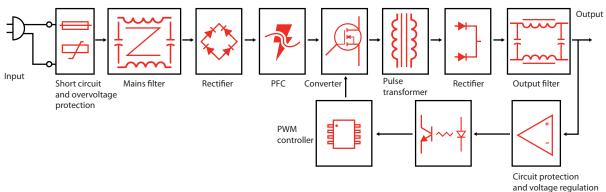
LPD3624CV is a high-performance and high-efficiency 36-watt power supply for LED lighting systems. It is a high-quality power unit, meets the requirements of international standards and provides high output power. It is based on high quality electronic components that allow continuous, long-lasting work in all environmental conditions. The power supply enclosure provides full protection against dust and water (IP67).

TECHNICAL CHARACTERISTICS

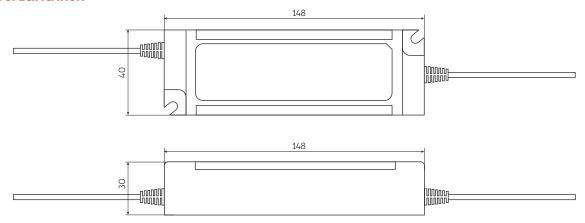
Group	Parameter	Value	Conditions
Input	Rated input voltage	230 VAC	
	Input voltage range	220-240 VAC	
	Mains frequency range	50 Hz	
	AC current (max.)	0.3 A	At 240 VAC and full load
	Inrush current (max.)	40 A	At 240 VAC and full load
	No-load power consumption (max.)	0.5 W	
	Input leakage current (max.)	2.5 mA	At 240 VAC
	Power factor correction	Yes	Active type
	Power factor	Over 0.9	
	Regulation type	CV – constant voltage	
Output	Rated output voltage	24 V	
	No-load output voltage (max.)	25.2 V	
	Full load output voltage (min.)	22.8 V	
	Rated output power	36 W	
	Rated output current	1.5 A	
	Efficiency	85%	At 240 VAC and full load
	Line regulation	±5%	220-240 VAC
	Load regulation	±3%	
	Turn on delay time (max.)	500 ms	
LED brightness	Brightness control	No	
	Working temperature	-10°C to +40°C	
Environmental	Maximum enclosure temperature	85℃	
	Working humidity	20% to 90% RH	Without condensation
	Storage temperature	-20°C to +60°C	
	Cooling method	Free air circulation	
	Input: overvoltage (OVP), undervoltage (UVP)	OVP	
D	Output: overcurrent (OCP), short circuit (SCP)	OCP (105-150%) SCP, OVP (32 V)	Rectangular characteristic
Protection	Spike voltage protection	Yes	MOV
	Automatic recovery on fault remove	Yes	Output sampling
	Thermal switch off	Yes	110°C
	Withstand isolation voltage	3 kVAC (input to output)	5 mA, 1 min
Safety and EMC	Insulation resistance	10 MΩ	500 VDC
	Isolation class	2	Grounding is not required
	Safety compliance	EN61347-1, EN61347-2-13 EN60598-1, EN60598-2-6	
	EMC compliance (emission)	EN55015	
	EMC compliance (harmonic current emission)	EN61000-3-2, -3-3, class C	
	EMC compliance (immunity)	EN61547 EN61000-4-2, -4-5, class C	
	Marking	RoHS, CE	
	Life time	30,000 h	40℃
	Enclosure	White ABS plastic	IP67
	Size	148 × 40 × 30 mm	L × W × H
	Weight	255 g	
Mechanical	Input connector	PVC insulated wire 0.2 m	2 × 0.75 mm ²
	Output connector	PVC insulated wire 0.2 m	2 × 0.51 mm ² UL2464
	Single package	200 × 53 × 50 mm	
	Bulk package	480 × 270 × 270 mm	50 pieces
	Country of manufacturing	China	

Notes:

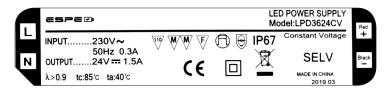
Unless otherwise stated, all parameters are specified at 230 VAC input voltage, 50 Hz, ambient temperature 25°C and relative humidity 70% for rated load output. The values of parameters related to the output voltage regulation is measured from low to high line or for load changes from 0 to 100%, respectively. The power supply is considered as an independent unit, but the final equipment still need to reconfirm that the whole system complies with the EMC directives. If the PSU is installed in the final device as a subassembly, the tests should be repeated to verify that the system has been met compliance. Detailed technical data are available on request.



MECHANICAL SPECIFICATION



PRODUCT LABEL



Legend to the label icons:

- - line connection (brown wire)
- N neutral connection (blue wire)
- $\begin{bmatrix} Red \\ + \end{bmatrix}$ output plus (positive) wire (red)
- | Black | output minus (negative) wire (black)
- Tc: 85°C maximum case temperature
- Ta: 40°C maximum case temperature
- II safety class: no grounding is required, no dangerous voltage even in an emergency situation will appear on output
- $\widehat{\Box}$ power supply intended for indoor use only
- 🕒 it can be installed separately outside a lighting fixture without an additional housing

- $\begin{picture}(40,0)\put(0,0){\line(1,0){10}}\put(0,0){\line(1,0){10}$
- ▼ for direct mounting on or at normal or slightly flammable building materials such as wood
- ¬ thermally protected at 110℃
- $\overline{\mathbb{X}}$ the product must not be disposed of in normal waste containers
- $\ensuremath{\mathsf{SELV}}$ Safety Extra Low Voltage output insulated from both the mains and ground circuits
- IP67 defined in EN 60529 levels of sealing effectiveness of electrical enclosures against intrusion from foreign bodies (tools, dirt) and moisture

ESPE LP LED IP67 24 V POWER SUPPLY FAMILY

Symbol	Output power	Output current	Dimensions
LPA0624CV	6 W	0.25 A	55 × 29.5 × 22 mm
LPB1224CV	12 W	0.5 A	50.5 × 49 × 20 mm
LPC2424CV	24 W	1 A	121 × 37 × 26 mm
LPD3624CV	36 W	1.5 A	148 × 40 × 30 mm
LPE6024CV	60 W	2.5 A	166 × 40 × 33 mm
LPF10024CV	100 W	4.16 A	190 × 52 × 37 mm

