## **Features**

• Compact AC-DC power supply

Low cost AC/DC power supply

- Universal input 80-264VAC or 115-370VDC
- Class II power supply with 3kVACisolation

### Regulated Converters

- Short circuit & over current protected
- IEC/EN/UL60950 certified

#### Description

The compact wired RAC04-C/W modules are available with output voltages of 3.3, 5, 9, 12, 15, and 24V, and the input-to-output isolation is approximately 3kVAC/1min. With a standby consumption of 100mW typical, the mini power supplies are particularly suitable for energy-saving sleep mode and standby applications. Because of its compact design (height <17 mm), it is a versatile solution for home automation and other similar applications. Complete with an integrated input filter, the series has enhanced EMI performance and complies with EN55032, class B. The mini power supplies are also protected against short circuit with fully automatic restart after the error has been solved. The converters are EN/UL60950-1 certified and come complete with a 3 year warranty.

#### **Selection Guide**

Part Number	Input Voltage Range [VAC]	Output Voltage [VDC]	Output Current [mA]	Efficiency typ <sup>(1)</sup> [%]	Max. Capacitive Load <sup>(2,3)</sup> [µF]
RAC04-3.3SC/W	80-264	3.3	1200	67	3000
RAC04-05SC/W	80-264	5	800	72	1600
RAC04-09SC/W	80-264	9	444	76	850
RAC04-12SC/W	80-264	12	333	77	150
RAC04-15SC/W	80-264	15	267	77	100
RAC04-24SC/W	80-264	24	167	79	82

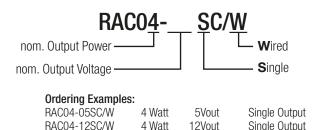
#### Notes:

Note1: Efficiency is tested at nominal input and full load at +25°C ambient

Note2: Measured @ 230VAC / 50Hz / Ta=25°C with constant resistant mode at full load

Note3: If used @ 115VAC / 60Hz with full load, max. capacitive load is less, please contact RECOM Techsupport for detailed information

#### **Model Numbering**



#### Specifications (measured @ Ta= 25°C, nom. Vin, full load and after warm-up unless otherwise stated)

BASIC CHARACTERISTICS					
Parameter	Condition		Min.	Тур.	Max.
Input Voltage Range (4,5)	nom. Vin = 230VAC		80VAC		264VAC
Input voltage hange (***			115VDC		370VDC
laput Current	115VAC				110mA
Input Current	230VAC			72mA	
Inrush Current	$<0.5$ ms cold start at $+25^{\circ}$ C	115VAC			30A
		230VAC			60A
No load Power Consumption	80-264VAC				200mW
Input Frequency Range	AC Input		47Hz		63Hz
Minimum Load (7)	Minimum Load (7)		10%		
	AC Input				6

continued on next page

# RECOM AC/DC Converter

#### RAC04-C/W







IEC/EN60950-1 certified CAN/CSA-C22.2 No. 60950 certified UL60950-1 certified EN55032 compliant EN55024 compliant

# RECOM AC/DC Converter

# RAC04-C/W Series

**Specifications** (measured @ Ta= 25°C, nom. Vin, full load and after warm-up unless otherwise stated)

arameter	Condit	tion	Min.	Тур.	Max.
ernal Operating Frequency	100% load at	nominal Vin		40kHz	
utput Ripple and Noise (7)	20MHz BW	115VAC/230VAC			200mVp-p
Notes:				1	
	ducts were submitted for safety	, files at ΔC-Input operation	n		
	line derating graph on page PA		Л		
	on below 10% load will not harr		fications may not	he met	
	ements are made with a $0.1 \mu F$			50 1101	
fficiency vs. Load					
RAC04-05S	sc/w		BACO	4-12SC/W	
		100		1200/11	
100		100			
90		90			
80		80			
70		70			
		<u>ହ</u>	e starter to		
H 40	80VAC	5 40			80VAC
30	115VAC	30		1	15VAC
	230VAC	20			230VAC
20		20 1		2	264VAC
20	264VAC				1 1
20 10 10 10 10 10 10 10 10 10 10 10 10 10	264VAC	10			

REGULATIONS			
Parameter	Condition	Value	
Output Accuracy		±2.0% typ./ ±5.0% max.	
Line Regulation	low line to high line	±0.5% typ./ ±1.0% max.	
Load Regulation <sup>(6)</sup>	10% to 100% load	1.5% typ./ 5.0% max.	

PROTECTIONS			
Parameter		Туре	Value
Short Circuit Protection (SCP)	belo	w 100mΩ	Hiccup mode, automatic recovery
Over Voltage Category			OVCII
Over Current Limit			105% - 155%
Isolation Voltage	I/P to O/P	tested for 1 minute	3kVAC
Isolation Resistance			1GΩ min.
Isolation Capacitance			1000pF typ.
Leakage Current			0.85mA max.

Notes:

Note8: Refer to local wiring regulations if input over-current protection is also required. Recommended fuse: slow blow type

# RECOM AC/DC Converter

# RAC04-C/W Series

Input Voltage [VAC]

Specifications (measured @ Ta= 25°C, nom. Vin, full load and after warm-up unless otherwise stated)

#### **ENVIRONMENTAL** Parameter Condition Value full load -25°C to +60°C **Operating Temperature Range** @ natural convection 0.1m/s -25°C to +85°C refer to derating graph +100°C Maximum Case Temperature **Operating Humidity** 95% RH max. non-condensing 115VAC 820 x 103 hours +25°C 230VAC 735 x 103 hours MTBF according to MIL-HDBK-217F, G.B. 115VAC 550 x 103 hours +60°C 430 x 103 hours 230VAC **Derating Graph** Line Derating (@ Chamber and natural convection 0.1m/s) 100 100 90 90 85... 80 80 75----75----70 70 Output Load [%] Output Load [%] 60 60 50 50 40 40 30 30 25.... 20 20 10 10 0 0 80 ÷ 85 100 -25 -20 0 20 40 60 : 70 80 90 130 180 230 264 280

#### SAFETY AND CERTIFICATIONS

Ambient Temperature [°C]

Certificate Type (Safety)	Report / File Number	Standard
Information Technology Equipment - General Requirments for Safety	SPCLVD1606038	IEC60950-1:2005 2nd Edition + 2:2013 EN60950-1:2006 + A2:2013
Information Technology Equipment - General Requirments for Safety	E224736-A5-UL	CAN/CSA-C22.2 No. 60950-1-07, 2nd Edition, 2007 UL No. 60950-1, 2nd Edition, 2007
EAC Safety of Low Voltage Equipment	RU-AT.49.09571	TP TC 004/2011
RoHS2+		RoHS-2011/65/EU + AM-2015/863
EMC Compliance	Condition	Standard / Criterion
Electromagnetic compatibility of multimedia equipment – Emission Requirements		EN55032:2015, Class B
Information technology equipment - Immunity characteristics - Limits and methods of measurement		EN55024:2010 + A1:2015
ESD Electrostatic discharge immunity test	Air ±8.0kV, Contact ±4.0kV	IEC61000-4-2:2008, Criteria A
Radiated, radio-frequency, electromagnetic field immunity test	3V/m	IEC61000-4-3:2006 + A2:2010, Criteria A
Fast Transient and Burst Immunity	AC Power Port: ±1.0kV	IEC61000-4-4:2012, Criteria A
Surge Immunity	AC Power Port: L-N ±1.0kV	IEC61000-4-5:2005, Criteria A
Immunity to conducted disturbances, induced by radio-frequency fields	AC Power Port 3.0V	IEC61000-4-6:2008, Criteria A
Voltage Dips and Interruptions	Voltage Dips >95% Voltage Dips 30% Voltage Interruptions > 95%	IEC61000-4-11:2004, Criteria A IEC61000-4-11:2004, Criteria A IEC61000-4-11:2004, Criteria C
Limits of Voltage Fluctuations & Flicker	· ·	EN61000-3-3:2013

# RECOM AC/DC Converter

# RAC04-C/W Series

Specifications (measured @ Ta= 25°C, nom. Vin, full load and after warm-up unless otherwise stated)

DIMENSION AND PHYSICAL CHARACTERISTICS			
Parameter	Туре	Value	
Material	Case	black plastic (UL94V-0)	
	potting	silicone (UL94V-0)	
Dimension (LxWxH)		37.8 x 23.9 x 16.4mm	
Weight		32g typ.	

Wired information

Function

VAC in (L)

VAC in (N)

+VDC out

-VDC out

 $xx.x = \pm 0.5mm$  $xx.xx = \pm 0.25mm$ 

Wire color

brown

blue

red

black

#

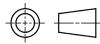
1

2

3

4

#### **Dimension Drawing (mm)**



AWG

22

22

22

22

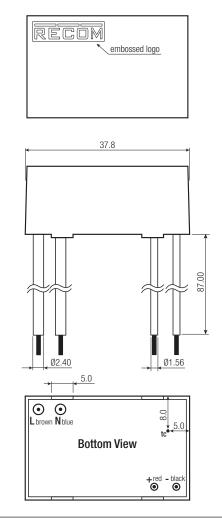
Туре

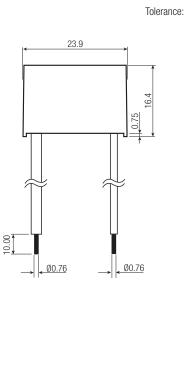
UL-1015

UL-1015

UL-1430

UL-1430





PACKAGING INFORMATION			
Parameter	Туре	Value	
Packaging Dimension (LxWxH)	cardboard box	520.0 x 195.0 x 68.0 mm	
Packaging Quantity		30pcs	
Storage Temperature Range		-40°C to +100°C	
Storage Humidity	non-condensing	95% RH max.	

The product information and specifications may be subject to changes even without prior written notice. The product has been designed for various applications; its suitability lies in the responsibility of each customer. The products are not authorized for use in safety-critical applications without RECOM's explicit written consent. A safety-critical application is an application where a failure may reasonably be expected to endanger or cause loss of life, inflict bodily harm or damage property. The applicant shall indemnify and hold harmless RECOM, its affiliated companies and its representatives against any damage claims in connection with the unauthorized use of RECOM products in such safety-critical applications.