Features

Regulated Converter

- 50mW max. no load power consumption
- High efficiency up to 79%
- Isolated Output 3.75kVAC / 1 minute
- SCP, OVP protection
- Wide operating temperature range
 -40°C to +80°C (only with suffix "-E")
- Universal input 80-305VAC



RAC04-C/277

4 Watt Single and Dual Output

















IEC/EN60950-1 certified IEC/EN62368-1 certified UL60950-1 certified CSA/CAN 22.2 60950-1-07 certified CB Report EN55032 compliance EN55024 compliance

Description

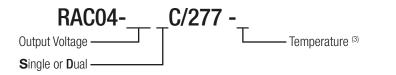
The RACO4-xxS_DC/277 series are fully certified single and dual regulated AC/DC converters in an encapsulated PCB-mount package style with 3.75kVAC isolation and very low stand-by power consumption. The modules are suitable for worldwide use due to their wide input voltage range from 80VAC to 305VAC. Possible uses include home automation, standby applications and industrial controls.

Selection Guide					
Part Number	Input Voltage Range [(VAC]	Output Voltage [VDC]	Output Current [mA]	Efficiency typ. [%]	Max. Capacitive Load ^(1,2) [μF)
RAC04-3.3SC/277 ⁽³⁾	80-305	3.3	1200	72	10000
RAC04-05SC/277 (3)	80-305	5	800	75	7200
RAC04-12SC/277 (3)	80-305	12	333	78	1000
RAC04-15SC/277 (3)	80-305	15	267	79	820
RAC04-24SC/277 (3)	80-305	24	167	79	220
RAC04-0512DC/277 (3)	80-305	5/12	720/33	75	4700/100
RAC04-05DC/277 (3)	80-305	±5	±400	76	±3300
RAC04-12DC/277 (3)	80-305	±12	±166	78	±680

Notes:

Note1: Measured @ 230VAC/50Hz/Ta 25°C with constant resistant mode at full load
Note2: If used @115VAC/60Hz with full load, max. capacitive load is less, please contact
RECOM Tech Support for detailed information

Model Numbering



Ordering Examples:

e.g. RAC04-3.3SC/277-E, Single Output, with -40° to +80°C operating temperature range e.g. RAC04-05DC/277, Dual Output with standard operating temperature range

Notes

Note3: with suffix "-E" for -40°C to +80°C operating temperature range without suffix standard operating temperature range (-25°C to +80°C)



Series

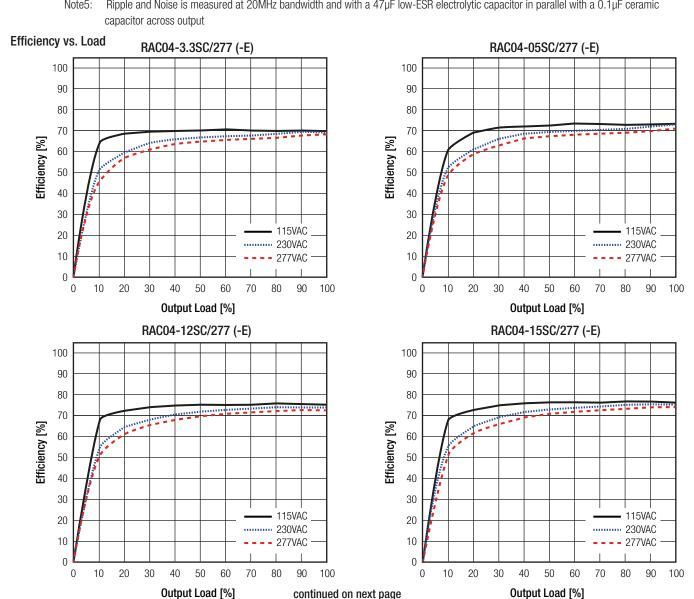
Specifications (measured @ Ta= 25°C, nom. Vin, full load and after warm-up unless otherwise stated)

BASIC CHARACTERISTICS					
Parameter	Condi	tion	Min.	Тур.	Max.
Input Voltage Range (4)				277VAC 390VDC	305VAC 430VDC
Input Current	115V 230V				98mA 64mA
Inrush Current	cold start at +25°C	115VAC 230VAC			15A 30A
No load Power Consumption	80-305VAC	80-305VAC, 50/60Hz			50mW
Input Frequency Range	AC in	AC input			440Hz
Minimum Load		RAC04-0512DC/277(-E) all others		±5% / ±0% 0%	
Hold-up time	115V	115VAC			
Internal Operating Frequency	full lo	full load		67kHz	
Output Ripple and Noise (5)				200mVp-p	

Notes:

Refer to line derating graph on page PA-5 Note4:

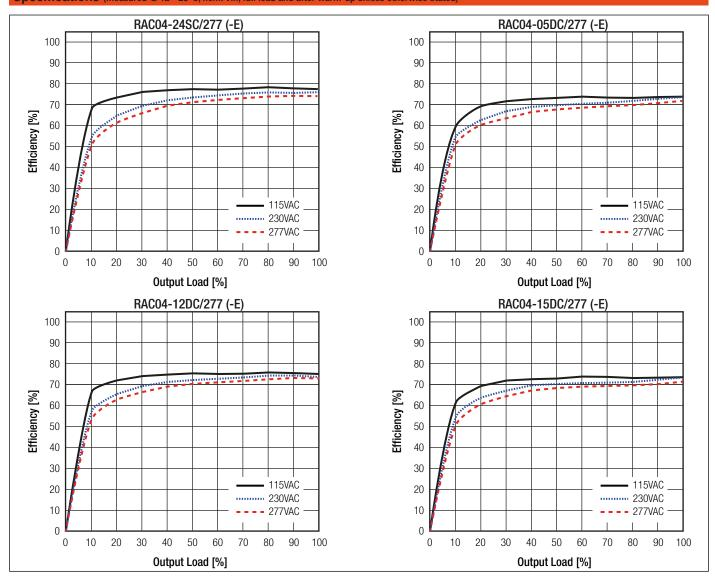
Note5: Ripple and Noise is measured at 20MHz bandwidth and with a 47µF low-ESR electrolytic capacitor in parallel with a 0.1µF ceramic





Series

Specifications (measured @ Ta= 25°C, nom. Vin, full load and after warm-up unless otherwise stated)



REGULATIONS			
Parameter	Con	dition	Value
Output Accuracy	single	and dual	±2.0% typ.
Output Accuracy	5V/12V dua	al assymetrical	$\pm 2.0\% / \pm 10.0\%$ typ.
Line Degulation	90-264VAC	single and dual	±0.2% typ.
Line Regulation	90-204VAC	5V/12V dual assymetrical	$\pm 0.2\% / \pm 1.0\%$ typ.
Load Dogulation		3.3V, 5V output	1.0% typ.
Load Regulation	10% to 100% load	all others	0.5% typ.
(5V minimum load 5% @12V full load)v		5V/12V dual assymetrical	1.0% / 5.0% typ.

PROTECTIONS			
Parameter	Ту	ре	Value
Short Circuit Protection (SCP)			automatic recovery
Over Voltage Category			OVC II
Isolation Voltage	I/P to O/P	tested for 1 minute	3.75kVAC
Isolation Resistance			100MΩ min.
Insulation Grade			reinforced
Leakage Current	277VA	C / 50Hz	0.25mA max.
continued on next page			



Series

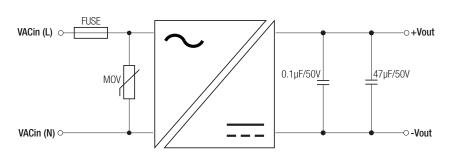
Specifications (measured @ Ta= 25°C, nom. Vin, full load and after warm-up unless otherwise stated)

Notes:

Note6: Refer to local safety regulations if input over-current protection is also required

Note7: To measure the output ripple and noise short runs by $0.1\mu\text{F}/50\text{V}$ & $47\mu\text{F}/50\text{V}$ @20MHz, nominal input and full load Note8: An external MOV is required for 230VAC operation. (MOV model: shall comply with IEC 61051-2) e.g. Epcos S14 Series

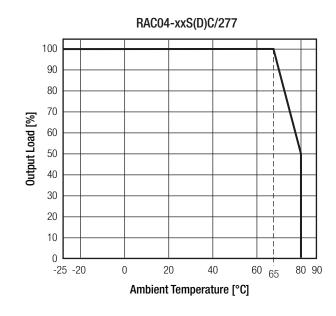
Protection Circuit

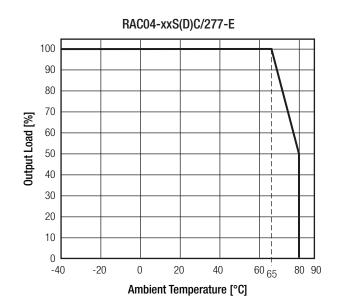


ENVIRONMENTAL				
Parameter		Value		
	230VAC	@ natural convection 0.1m/s	full load	-25°C to +65°C
Operating Temperature Dange			refer to derating graph	-25°C to +80°C
Operating Temperature Range	with ouffix " E"		full load	-40°C to +65°C
	with suffix "-E"	refer to derating graph	-40°C to +80°C	
Maximum Case Temperature				+90°C
Thermal Impedance				10°C/W
Operating Altitude				2000m
Operating Humidity		non-condensing		95%, RH max.
Pollution Degree				PD2
Vibration				MIL-STD-202G
MTBF	according to MIL-HDBK-217F, G.B +25°C			500 x 10 ³ hours

Derating Graph

(@ Chamber and natural convection 0.1m/s)



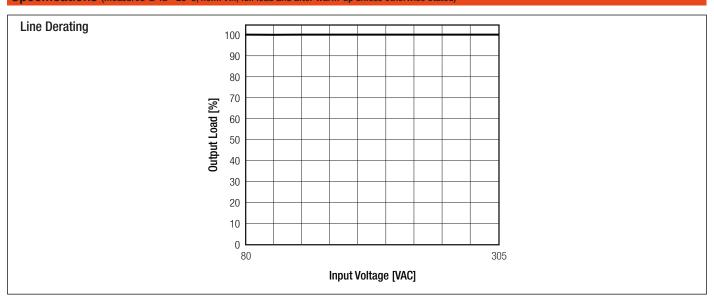


continued on next page



Series

Specifications (measured @ Ta= 25°C, nom. Vin, full load and after warm-up unless otherwise stated)



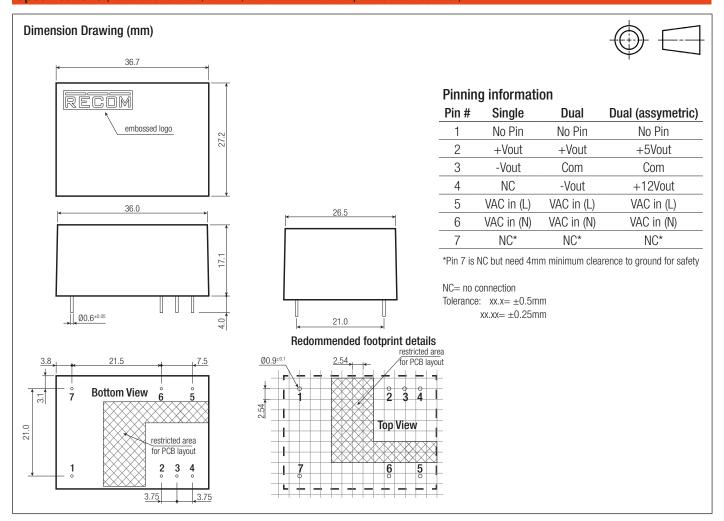
SAFETY AND CERTIFICATIONS		
Certificate Type	Report / File Number	Standard
Information Technology Equipment, General Requirements for Safety (CB Scheme)	1310055-1-CB-M1	IEC60950-1:2005, 2nd Edition + A1:2009
Information Technology Equipment, General Requirements for Safety (LVD)	SPCLVD1605077-04	EN60950-1:2006 + A2:2013 IEC60950-1:2005 2nd Edition + A2:2013
Information Technology Equipment, General Requirements for Safety	E224736-A18	UL No. 60950-1, 2nd Edition, 2011 CAN/CSA C22.2 No. 60950-1-07, 2nd Edition, 2011
Audio/video, information and communication technology equipment - Safety requirements	AL106051	EN62368-1:2014 IEC62368-1:2014 2nd Edition
EAC	RU-AT.03.67361	TP TC 004/020, 2011
RoHS2+		RoHs-2011/65/EU + AM-2015/863
EMC Compliance	Report / File Number	Standard / Criterion
Electromagnetic compatibility of multimedia equipment - Emission requirements	Hoport / The Number	EN55032, Class B
Information technology equipment - Immunity characteristics - Limits and methods of measurement	T160225D10-E	EN55024:2010
ESD Electrostatic discharge immunity test	Air: ±2, 4, 8kV Contact: ±4kV	IEC61000-4-2:2008, Criteria A
Radiated, radio-frequency, electromagnetic field immunity test	3V/m	IEC61000-4-3:2010, Criteria A
Fast Transient and Burst Immunity	AC Power Port: ±1kV	IEC61000-4-4:2004 + A1:2010, Criteria A
Surge Immunity	AC Power Port: L-N ±1kV	IEC61000-4-5:2005, Criteria A
Immunity to conducted disturbances, induced by radio-frequency fields	AC Power Port: 3V	IEC61000-4-6:2008, Criteria A
Power Magnetic Field Immunity	50Hz, 1A/m	IEC61000-4-8:2009, Criteria A
Voltage Dips and Interruptions	Voltage Dips: >95% Voltage Dips: 30% Interruptions: >95%	IEC61000-4-11:2004, Criteria A IEC61000-4-11:2004, Criteria A IEC61000-4-11:2004, Criteria B

DIMENSION and PHYSICAL CHARACTERISTICS			
Parameter	Туре	Value	
	case	black plastic (UL94 V-0)	
Material	potting	silicone (UL94 V-0)	
	PCB	FR4 (UL94 V-0)	
Dimension (LxWxH)		36.7 x 27.2 x 17.1mm	
Weight		41g typ.	
continued on next page			



Series

Specifications (measured @ Ta= 25°C, nom. Vin, full load and after warm-up unless otherwise stated)



PACKAGING INFORMATION			
Parameter	Туре	Value	
Packaging Dimension (LxWxH)	tube	520.0 x 32.0 x 27.0mm	
Packaging Quantity		12pcs	
Storage Temperature Range		-40°C to +100°C	

The product information and specifications may be subject to changes even without prior written notice. The product has been designed for various applications; its suitability lies in the responsibility of each customer. The products are not authorized for use in safety-critical applications without RECOM's explicit written consent. A safety-critical application is an application where a failure may reasonably be expected to endanger or cause loss of life, inflict bodily harm or damage property. The applicant shall indemnify and hold harmless RECOM, its affiliated companies and its representatives against any damage claims in connection with the unauthorized use of RECOM products in such safety-critical applications.