## **Features**

# Switching Regulator

- Designed for 4-20mA loop operation and energy scavenging applications
- Open frame SMD design
- -40°C to +105°C operating temperature @ full load
- Continuous short circuit protection
- No minimum load required
- 5000m operating altitude

### **Description**

The R420 has been designed for auxiliary power from 4-20mA loops and other low power budget applications that require a maximum input current <3.6mA. This low profile SMD converter delivers a regulated, short-circuit protected output that can be adjusted between 1.8V and 5V with a single external resistor and delivers three times the output current of equivalent linear regulators to power microprocessors, data-loggers and HART digital modems without affecting the analog 4-20mA signal. The R420 will also find many applications in energy scavenging and indoor solar powered circuits.

Selection Gui	ide				
Part Number	Input Voltage Range	Adjustable Output Voltage Range	Output Current	Efficiency typ. (1)	Max. Capacitive Load (2)
	[VDC]	[VDC]	[mA]	[%]	[μ <b>F</b> ]
R420-1.8/PL	10-36	1.8-5.0	10	76	1000

#### Notes:

Note1: Efficiency is tested at 10-36VDC, full load and +25°C ambient Note2: Max cap load is tested at nominal input and full resistive load

## **Model Numbering**



Note3: add suffix "-R" for tape and reel packaging

#### **Ordering Examples:**

R420-1.8/PL, standard tray packaging (40pcs/Tray) R420-1.8/PL-R, tape and reel packaging (400pcs/T&R)

### Specifications (measured @ Ta= 25°C, full load, nominal input voltage and after warm-up)

Parameter	Condition	Min.	Тур.	Max.
Internal Input Filter			1μ	F capacitor
Input Voltage Range	nom. Vin= 24VDC	10VDC	24VDC	36VDC
Quiescent Current			0.5mA	1mA
Under Voltage Leekout	DC-DC ON		6VDC	
Under Voltage Lockout	DC-DC OFF		5VDC	
Output Voltage Trimming	with $3.75$ k $\Omega$			5VDC
Minimum Load		0%		
ON/OFF CTRL	DC-DC ON		Open or	2V <vr<5v< td=""></vr<5v<>
UN/UFF CIKL	DC-DC OFF		Short or 0V <vr<0.2< td=""></vr<0.2<>	
Internal Operating Frequency		45kHz	50kHz	52kHz
Output Ripple and Noise	20MHz BW, 0-100% load			30mVp-p
			1	1
	continued on next page			



## R420-1.8/PL

# Low Current Regulator











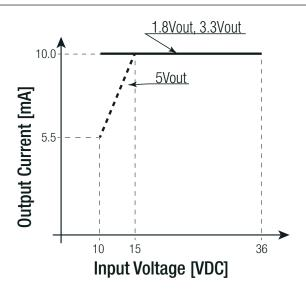
EN60950-1 certified EN55032 compliant



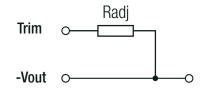
**Series** 

### Specifications (measured @ Ta= 25°C, full load, nominal input voltage and after warm-up)





### **Output Voltage Trimming**



Radj (k $\Omega$ )	Vout
Open	1.8V
8	3.3V
3.75	5.0V

REGULATIONS		
Parameter	Condition	Value
Output Voltage Accuracy	100% load	±2.0% typ.
Line Voltage Regulation	low line to high line, full load	0.2% typ. / 0.5% max.
Load Voltage Regulation	10% to 100% load	0.5% typ. / 0.8% max.
Transient Response	with 100µF output capacitor, 100% <-> 50% load	±75mV typ. / ±100mV max.

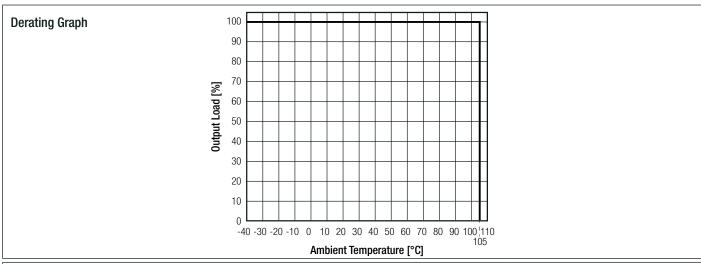
PROTECTIONS		
Parameter	Condition	Value
Short Circuit Protection (SCP)		continuous, automatic recovery

ENVIRONMENTAL			
Parameter	Condition		Value
Operating Temperature Range	without derating (see g	raph)	-40°C to +105°C
Operating Altitude			5000m
Operating Humidity	non-condensing		95% RH max.
Pollution Degree			PD2
Vibration			10-55Hz, 2G, 30min along X, Y and Z
MTBF	MIL-HDBK 217F, G.B. MIL-HDBK 217F, G.B.	+25°C +71°C	7395 x 10 <sup>3</sup> hours 1242 x 10 <sup>3</sup> hours
continued on next page			



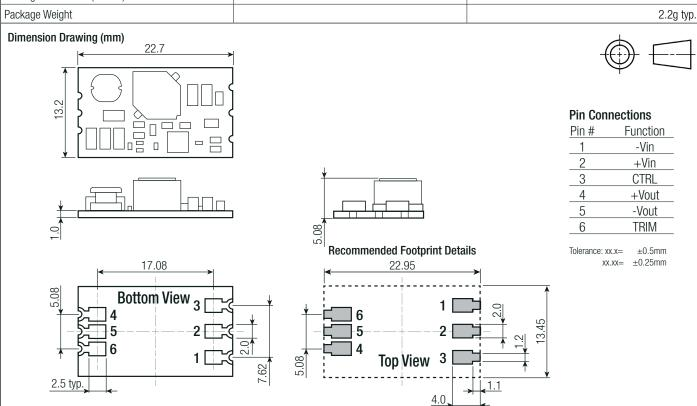
**Series** 

### Specifications (measured @ Ta= 25°C, full load, nominal input voltage and after warm-up)



SAFETY AND CERTIFICATIONS		
Certificate Type	Report / File Number	Standard
Information Technology Equipment - General Requirments for Safety	L0339m12-A-L	EN60950-1, 2nd Edition, A2:2013
EAC	RU-AT.49.09571	TP TC 004/2011
RoHS 2+		RoHS 2011/65/EU + AM2015/863
EMC Compliance	Condition	Standard / Criterion
	without external filter	EN55032, Class A and B

DIMENSION and PHYSICAL CHARACTERISTICS			
Parameter	Туре	Value	
Material	PCB	FR4, (UL94 V-0)	
Package Dimension (LxWxH)		22.7 x 13.2 x 5.08mm	



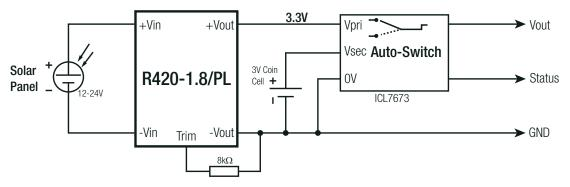


**Series** 

### Specifications (measured @ Ta= 25°C, full load, nominal input voltage and after warm-up)

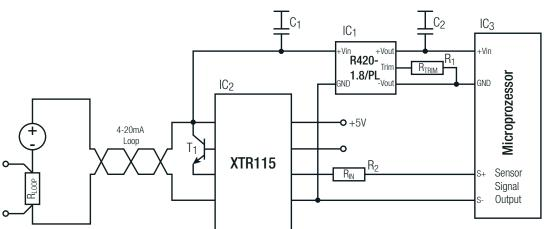
#### **INSTALLATION and APPLICATION**

#### **Solar Application**

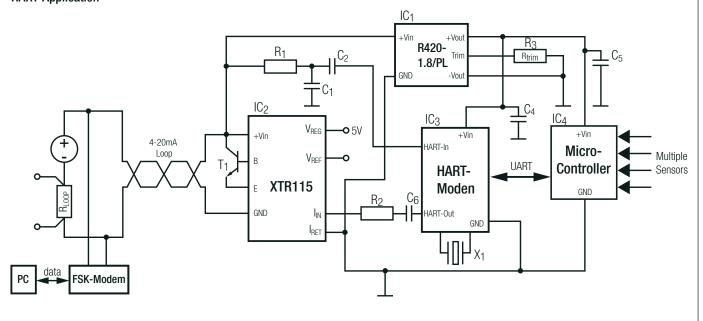


Solar-powered regulated 3.3V supply with automatic switch-over to 3V battery back-up.

### **Sensor Application**



### **HART-Application**





## **Series**

### Specifications (measured @ Ta= 25°C, full load, nominal input voltage and after warm-up)

PACKAGING INFORMATION		
	tray (carton)	260.0 x 205.0 x 25.0mm
Packaging Dimension (LxWxH)	tape and reel (carton)	385.0 x 375.0 x 70.0mm
	reel	330.0 x 330.0 x 50.0mm
Packaging Quantity	tray	40pcs
	tape and reel	400pcs
Tape and Reel Width		44mm
Storage Termperature Range		-55°C to +125°C
Storage Humidity	non-condensing	95%, RH max.

The product information and specifications may be subject to changes even without prior written notice. The product has been designed for various applications; its suitability lies in the responsibility of each customer. The products are not authorized for use in safety-critical applications without RECOM's explicit written consent. A safety-critical application is an application where a failure may reasonably be expected to endanger or cause loss of life, inflict bodily harm or damage property. The applicant shall indemnify and hold harmless RECOM, its affiliated companies and its representatives against any damage claims in connection with the unauthorized use of RECOM products in such safety-critical applications.

www.recom-power.com REV:: 3/2019 I-5