
# Power Supplies



**Encapsulated Solutions 1W ~ 60W** 

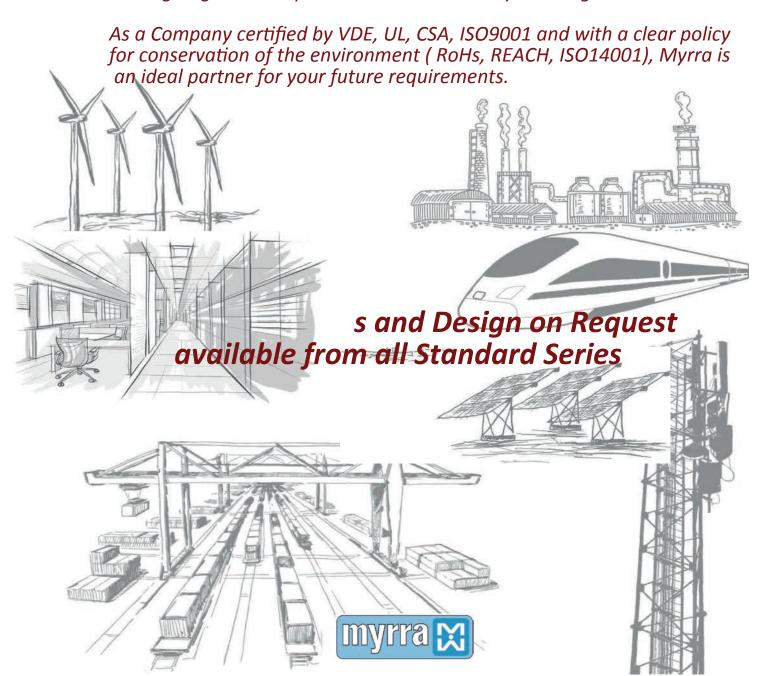
# Myrra company Profile

Myrra Transformers, Inductors, Chokes and Power Supplies are World renowned for their reliability and performance.

This is the result of constant technological development and continuous production process improvements, which has made Myrra Group a leading Company in both design (R&D) and manufacturing.

With their own range of products, including encapsulated Power Supplies, Transformers (50/60Hz), HF Transformers and Value-Added Services, Myrra has become a reliable and renowned Global Supplier.

Since incorporation in 1949, Myrra has become one of the largest European sources for their products in the electrical market, and is striving to grow their position in a continuously evolving market.



# Encapsulated Power Supplies

"We at Myrra, Design and Manufacture all our Power Products, ensuring our Customers experience consistent Quality and Reliability"

# **Catalogue Contents**

<b>Page</b> 2-3	<b>Details</b> Products overview
<b>48000 Ser</b>	<i>ies</i> Single Output 1W ~3W
-	
<b>47000 Ser</b> 6	Single Output 2.5W ~ 5W
8	Single Output 2.4W ~ 5W (relaxed regulation)
10	Dual Output 3W ~ 5W (common ground)
12	Dual Output 3W ~ 4W (isolated outputs)
14	Single Output 7.5W
16	Single Output 10W
18	Single Output 20W
20	Single Output 30W ~ 40W
22	Single Output 40W ~ 60W
Support a	nd Service
24	Application notes 47000 and 48000 series
25	Modified and Custom Solutions





# 1W to 3W

3 Certified Power Ratings in 1 Power Supply



2.5W to 5W





10W




20W to 60W

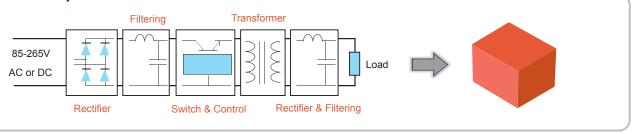


### POWER SUPPLIES 1W to 60W





### Series 47/48000





MYRRA encapsulated Switched Mode Power Supplies is based on Flyback topology.

They constitute an interesting alternative to the traditional supply in the most common applications of power from 1W to 60W.

**ENERGY SAVING** due to high efficiency and low standby power.

### **Application for our Power Supplies:**

- Alternative to the linear transformers in all AC/DC applications of power up to 60W
- Alternative to DC/DC converters for application in D.C. current (Telecom supplies, electric substations etc.)
- Industrial, domestic and consumer electronics applications
- Standby devices and others DC or AC auxiliary supplies

With the same footprint as an El30 transformer, they will replace:

- 50 Hz Transformer
- Fuse
- Bridge Rectifier
- Filtering Capacitor

Regulated types will also replace linear regulator and heatsink

### **MAIN FEATURES**

- Wide input voltage range
- Increased power: 3 x compared to standard EE20-EI30-EI38 transformers
- Better energetic efficiency: 70% typical compared to 40% for the conventional supply
- Very low Standby Power consumption: meets requirements of Energy Star or EC Code of Conduct
- Same footprint as EE20-EI30-EI38-EI48 transformer: (1W~10W) Upgrade your application without redesign of PCB

### SAFETY STANDARDS

Meets all requirements of:

- EN 60950
- EN 60335
- EN 61558-2-16
- ●EN 61558-1
- UL 60950-1
- OSA 22.2 N°60950-1
- •UL 94-V0

### **EMC STANDARDS**

Conducted and radiated emissions conform to

- EN 55014-1
- EN 55032 class B

Immunity conform to

- EN 55014-2
- EN 61000-4-x

# **ONE OUTPUT 1W to 3W - Small Compact Size**



### **MAIN FEATURES:**

- Small Compact Size PCB Mount
- Single Output
- Output Range: 3.3VDC 24VDC
- Input Range: 85VAC 265VAC/47 63Hz Or 120VDC - 370VDC
- Very Low Standby Power Consumption < 0.15W</li>
- Better Energetic Efficiency : Meet Requirements
   Of Energy Star And EC Code Of Conduct
- Encapsulated Design And Same Footprint As EE20 Transformer: Upgrade Your Application Without Redesign Of PCB

- Safety: IEC/EN61558-2-16, IEC/EN60950,
   IEC/EN60335, UL/CUL60950, CE, VDE, ENEC Mark
- Materials: Uses UL 94-V0 Plastic And Resin
- EMC: Conducted And Radiated Emissions Conform To EN55014 CLASS B, EN55032 CLASS B And FCC Part 15
- Immunity Conform To:
   EN61000-3-2 CLASS A, EN61000-3-3,
   IEC61000-4-2, IEC61000-4-3, IEC61000-4-4,
   IEC61000-4-5, IEC61000-4-6, IEC61000-4-11

Part Number	Output Power (W)	Output Voltage (Vdc)	Output Current (mA)	Output Load Regulation (%)	Max.Operating Ambient (°C)	Min. Part Efficiency(%)
	1		300		80	60
48021	2.5	3.3	750	± 6	60	63
	2.75		830		50	03
	1		200		80	60
48022	2.5	5	500		60	65
	3		600		50	03
	1		110		80	67
48023	<b>48023</b> 2.5	9	280		70	70
	3		330		60	
	1		84		80	67
48024	2.5	12	210	± 5	70	72
	3		250		60	12
	1		67	1 3	80	67
48025	2.5	15	170		70	72
	3		200		60	12
	1		56		80	67
48026	2.5	18	140		70	72
	3		170		60	12
	1		42		80	70
48027	2.5	24	105		70	74
	3		125		60	74

# DIMENSIONS and PINOUT

4 pins

PRI: Pins 1 – 5: AC or DC Input

SEC : Pin 7 : DC Output +V Pin 9 : DC Output 0V



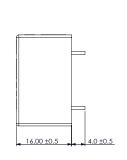


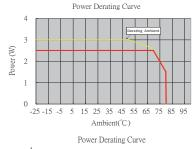
4x Ø 0.80

25.0 ±0.5

25.0 ±0.5

5.00











ı	Model: 1 to 3 Watt	Specification
	Rated AC input Voltage	100~240Vac or 140VDC-340VDC
	AC Input Voltage Range	85~265Vac or 120VDC-370VDC
AC Input	AC Input Frequency Range	47Hz~63Hz
Characteristics	Rated AC Input Frequency	50/60Hz
	Input Current	0.15A Max@85Vac~265Vac, at full load
	Standby Power	0.15W Max(Meet Requirements Of Energy Star And EC Code Of Conduct)
	Output Voltage Accuracy	3.3V type: ± 6 % Other types(5V,9V,12V,15V,18V and 24V): ± 5 %
	Output Voltage Line Regulation	3.3V type: ± 5 % Other types(5V,9V,12V,15V,18V and 24V): ± 3 %
	Output Voltage Load Regulation	3.3V type: ± 6 % Other types(5V,9V,12V,15V,18V and 24V): ± 5 %
	Ripple & Noise	Max 200mVp-p@ Rated AC input, at nominal line (The measuring will be terminated with a 47uF AL E-Cap and a 0.1uF Ceramic-Cap. An oscilloscope set at 20MHz bandwidth)
DC Output	Dynamic Response	The output voltage shall not exceed ±10% rated output voltage @ 50%←→100% Load change, 1A/uS, 1KHz 50% duty cycle
Characteristics	Hold Up Time	5mS min@ 100Vac ~240Vac, DC output with full load
	Turn On Delay	3S max @ 85Vac~265Vac input and DC output with full load
	Rise Time	50ms max @ 85Vac~265Vac input and DC output with full load
	Overshoot	The output voltage shall not exceed +10% rated output voltage @ Power on and 85Vac~265Vac input, and DC with full load
	Undershoot	The output voltage shall not exceed -10% rated output voltage @ Power off and 85Vac~265Vac input and DC output with full load
	Efficiency	See table (Meets Requirements Of Energy Star And EC Code Of Conduct)
	Over Current Protection	The power supply shall automatic protect. The power supply shall auto-recover normal operation after the deformation is removed. No excessive heat, odor, or plastic deformation shall occur with no safety hazard
Protection Characteristics	Output Short Circuit Protection	The power supply shall withstand a continuous output short without damage in 24 hours; The short may be applied before power on, or after power on; The power supply shall resume normal operation after the short is removed, no excessive heat, odor, or plastic deformation shall occur with no safety hazard
	Over temperature protection	The power supply shall shut down when the junction temperature of PWM controller exceeds the thermal shutdown temperature, typically 140°C ±10°C
	Operation Temperature	-25°C ~+ (see table)
	Operation Humidity	10~ 90% RH(No Condensing) @ full load
Environmental	Storage Temperature	-40°C~ +85°C
	Storage Humidity	5%~95%
	Cooling Method	Ordinary or thermostat
	Dielectric Strength	Primary to Secondary: 4000Vac 5mA, 3 secs.
	Radiation	Meeting EN55032,EN55014,FCC part 15, Class B. under 3dB margin
	Conduction	Meeting EN55032,EN55014, FCC part 15,Class B. under 3dB margin
	Harmonic Current Disturbance	Meeting EN61000-3-2:2014, Class A
	Voltage Fluctuation And Flicker	Meeting EN61000-3-3:2013
	Electrostatic Discharge	Meeting IEC61000-4-2:2008 Contact Discharge ±4KV,Air Discharge ±8KV
Safety & EMC	RF Field Strength Susceptibility	Meeting IEC61000-4-3:2006+A1:2007+A2:2010
Requirement	Electrical Fast Transient	Meeting IEC61000-4-4:2012, ±1KV
	Lightning Surge	MeetingIEC61000-4-5:2014, ±1KV (surge level can be extended to 6KV with an external circuit - please refer to MYRRA's website and catalogue for MYRRA SMPS application notes).
	Conducted Susceptibility	Meeting IEC61000-4-6 : 2013
	Voltage Dips And Interruptions	Meeting IEC61000-4-11 : 2004
	Safety Standards	Meet all requirements of: UL/CUL60950, UL/CUL62368, IEC/EN60950, IEC/EN60335, IEC/EN61558-2-16, IEC/EN62368, CE, VDE, ENEC Mark
Reliability	MTBF	Calculated by MIL-HDBK-217-F2 >200K Hours @230VAC input at max operation temperature; >550K Hours @230VAC input at 25deg.C
Requirement	Burn-In Test	The unit shall be burned in for 2~ 5hours under 230Vac input and DC with full load at an ambient temperature of 30~45 degrees C
Net Weight	About 16 grams per product unit	
Guarantee	This product meets RoHS standard	

# **ONE OUTPUT 2.5W to 5W**



### **MAIN FEATURES**

- 2.5 To 5W Small Compact Size PCB Mount
- Single Output
- Output Range: 3.3VDC 24VDC
- Input Range: 85VAC 265VAC/47 63Hz Or 120VDC - 370VDC
- Very Low Standby Power Consumption < 0.2W</li>
- Better Energetic Efficiency : Meet Requirements
   Of Energy Star And EC Code Of Conduct
- Encapsulated Design And Same Footprint As El30 Transformer: Upgrade Your Application Without Redesign Of PCB

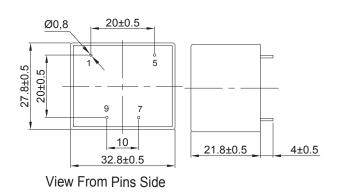
- Safety: Meets All Requirements of: IEC/EN61558-2-16, IEC/EN60950, IEC/EN60335, UL/CUL60950,CE, VDE, ENEC Mark
- Materials: Uses UL 94-V0 Plastic And Resin
- EMC: Conducted And Radiated Emissions Conform To EN55014, EN55032, CLASS B
- Immunity Conform To:
   EN61000-3-2 CLASS A, EN61000-3-3,
   IEC61000-4-2, IEC61000-4-3, IEC61000-4-4,
   IEC61000-4-5, IEC61000-4-6, IEC61000-4-11

Part Number	Output Power (W)	Output voltage (Vdc)	Output current (mA)	Output Load Regulation (%)	Max.Operating Ambient (°C)	Min. Part Efficiency(%)
47121	2.5	3.3	750			65
47122	2.75	5	550			68
47123		9	270		70	72
47124	2.5	12	210	± 2	50	74
47125	2.0	15	170			75
47126		24	110			77
47151	4.5	3.3	1350			65
47152	4.5	5	900			68
47153		9	550			72
47154	5	12	420			75
47155	5	15	320			76
47156		24	220			79
47157	4.5	3.8	1180			66

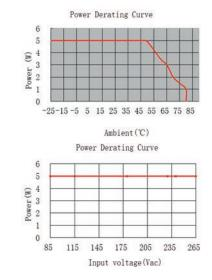
Special Version: 4712xSLI and 4715xSLI = 19.2mm case height (x=1, 2, 3, 4, 5, 6 or 7)

DIMENSIONS and PINOUT

pins 1 & 5 : AC or DC Input pin 7 : DC output +V pin 9 : DC output 0V



4 pins







Mod	lel: 2.5 To 5 Watt	Specification			
	Rated AC input Voltage	100~240Vac Or 140VDC-340VDC			
	AC Input Voltage Range	85~265Vac Or 120VDC-370VDC			
AC Input	AC Input Frequency Range	47Hz~63Hz			
Characteristics	Rated AC Input Frequency	50/60Hz			
	Input Current	0.2A Max@85Vac~265Vac, at full load			
	Standby Power	0.3W Max(Meet Requirements Of Energy Star And EC Code Of Conduct)			
	Output Voltage Accuracy	± 5%			
DC Output Characteristics	Output Voltage Line Regulation	± 3%			
	Output Voltage Load Regulation	± 5%			
	Ripple & Noise	Max 200mVp-p@ Rated AC input(The measuring will be terminated with a 47uF AL E-Cap and a 0.1uF Cer-Cap. An oscilloscope set at 20MHz bandwidth)			
	Efficiency	See Table (Meet Requirements Of Energy Star And EC Code Of Conduct)			
Donatoration	Over Current Protection	The power supply shall automatic protection. The power supply shall autorecovery normal operation after the deformation is removed. No excessive heat, odor, or plastic deformation shall occur, no safety hazard			
Protection Characteristics	Output Short Circuit Protection	The power supply shall withstand a continuous output short without damage in 24 hours;  The short may be applied before power on, or after power on; The power supply shall resume normal operation after the short is removed, no excessive heat, odor, or plastic deformation shall occur, no safety hazard			
	Over Temperature Protection	The power supply shall shut down when the junction temperature of PWM controller exceeds the thermal shutdown temperature, typically $140^{\circ}$ C $\pm 10^{\circ}$ C			
	Operation Temperature	-25°C ~+ (see table)			
Environmental	Operation Humidity	10~ 90% RH(No Condensing) @ full load			
	Storage Temperature	-40°C~ +85°C			
	Storage Humidity	5%~95%			
	Dielectric Strength	Primary to Secondary: 4000Vac 5mA, 3 sec.			
	Radiation	Meet EN55032,EN55014 , Class B. under 3dB margin			
Safety & EMC	Conduction	Meet EN55032,EN55014, Class B. under 3dB margin			
Requirement	Safety Standards	Meet all requirements of UL/CUL60950 - IEC/EN60950 - IEC/EN60335 - EC/EN61558-2-16 CE,VDE, And ENEC Mark VDE Approval No. 40034334 - UL Approval No.E345767			
Reliability	МТВГ	Calculated by MIL-HDBK-217-F2 550K Hours Min. @230VAC input, 25deg.C			
Requirement	Burn-In Test	The unit shall be burned in for 2~ 5hours under 230Vac input and DC with full load at an ambient temperature of 30~45 degrees C			
Net Weight	About 30 grams per product unit				
Guarantee	This product meet to RoHS stand	ard			

# ONE OUTPUT 2.4W to 5W



### **MAIN FEATURES**

- 2.4To 5W Small Compact Size PCB Mount
- Single Output
- Output Range: 5.5VDC 24VDC
- Input Range: 85VAC 265VAC/47 63Hz Or 120VDC - 370VDC
- Very Lo w Standby Power Consumption < 0.3W</li>
- Better Energetic Efficiency : Meet Requirements Of Energy Star
- Encapsulated Design And Same Footprint As El30 Transformer: Upgrade Your Application Without Redesign Of PCB

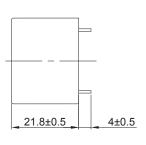
- Safety: Meets All Requirements of: IEC/EN61558-2-16, IEC/EN60950, IEC/EN60335, UL/CUL60950, CE, VDE, ENEC Mark
- Materials: Uses UL 94-V0 Plastic And Resin
- EMC: Conducted And Radiated Emissions Conform To EN55014, EN55032, CLASS B
- Immunity Conform To: EN61000-3-2 CLASS A, EN61000-3-3, IEC61000-4-2, IEC61000-4-3, IEC61000-4-4, IEC61000-4-5, IEC61000-4-6, IEC61000-4-11

Part Number	Output Power (W)	Output Voltage (Vdc)	Output Current (mA)	Output Load Regulation (%)	Ambient (°C)	Min. Part Efficiency(%)
47114	2.4	12	200			74
47132	2.5	5	500			68
47133		9	360		70	73
47134	3.2	12	270			75
47135		18	180			78
47136		24	130	± 5		80
47162		5	900			68
47163		9	560			73
47164	5	12	420		50	75
47165		18	280			78
47166		24	210			80

## **DIMENSIONS and PINOUT**

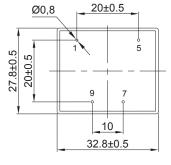
4 pins

pins 1 & 5 : AC or DC Input pin 7 : DC output +V pin 9: DC output 0V




Power Derating Curve 6 5 4 Power (W) 3 -25 -15 -5 5 15 25 35 45 55 65 75 85

Ambient(°C) Power Derating Curve



View From Pins Side







Mod	lel: 2.5 To 5 Watt	Specification				
	Rated AC input Voltage	100~240Vac Or 140VDC-340VDC				
	AC Input Voltage Range	85~265Vac Or 120VDC-370VDC				
AC Input	AC Input Frequency Range	47Hz~63Hz				
Characteristics	Rated AC Input Frequency	50/60Hz				
	Input Current	0.2A Max@85Vac~265Vac, at full load				
	Standby Power	0.3W Max(Meet Requirements Of Energy Star And EC Code Of Conduct)				
	Output Voltage Accuracy	± 5%				
	Output Voltage Line Regulation	± 3%				
DC Output	Output Voltage Load Regulation	± 5%				
Characteristics	Ripple & Noise	Max 200mVp-p@ Rated AC input(The measuring will be terminated with a 47uF AL E-Cap and a 0.1uF Cer-Cap. An oscilloscope set at 20MHz bandwidth)				
	Efficiency	See Table (Meet Requirements Of Energy Star And EC Code Of Conduct)				
D. C.	Over Current Protection	The power supply shall automatic protection. The power supply shall autorecovery normal operation after the deformation is removed. No excessive heat, odor, or plastic deformation shall occur, no safety hazard				
Protection Characteristics	Output Short Circuit Protection	The power supply shall withstand a continuous output short without damage in 24 hours; The short may be applied before power on, or after power on; The power supply shall resume normal operation after the short is removed, no excessive heat, odor, or plastic deformation shall occur, no safety hazard				
	Over Temperature Protection	The power supply shall shut down when the junction temperature of PWM controller exceeds the thermal shutdown temperature, typically $140^{\circ}$ C $\pm 10^{\circ}$ C				
	Operation Temperature	-25°C ~+ (see table)				
Environmental	Operation Humidity	10~ 90% RH(No Condensing) @ full load				
	Storage Temperature	-40°C~ +85°C				
	Storage Humidity	5%~95%				
	Dielectric Strength	Primary to Secondary: 4000Vac 5mA, 3 sec.				
	Radiation	Meet EN55032,EN55014 , Class B. under 3dB margin				
Safety & EMC	Conduction	Meet EN55032,EN55014, Class B. under 3dB margin				
Requirement	Safety Standards	Meet all requirements of UL/CUL60950 - IEC/EN60950 - IEC/EN60335 - IEC/EN61558-2-16 CE,VDE, And ENEC Mark VDE Approval No. 40034334 - UL Approval No.E345767				
Reliability	MTBF	Calculated by MIL-HDBK-217-F2 550K Hours Min. @230VAC input, 25deg.C				
Requirement	Burn-In Test	The unit shall be burned in for 2~ 5hours under 230Vac input and DC with full load at an ambient temperature of 30~45 degrees C				
Net Weight	About 30 grams per product unit	About 30 grams per product unit				
Guarantee	This product meet to RoHS standa	ard				

# TWO OUTPUTS - COMMON 3W to 5W



### **MAIN FEATURES**

- 3W To 5W Small Compact Size PCB Mount
- Two Common Output
- Output Voltage Accuracy:
   See Table For 15 to 100% Rated Load Of Each Output (includes line and load variations)
- •Input Range : 85VAC 265VAC/47 63Hz Or 120VDC 370VDC
- Very Low Standby Power Consumption < 0.2W</li>
- Better Energetic Efficiency : Meet Requirements
   Of Energy Star

- Encapsulated Design And Same Footprint As El30 Transformer: Upgrade Your Application Without Redesign Of PCB
- Safety: Meets All Requirements of: IEC/EN61558-2-16, IEC/EN60950, IEC/EN60335, UL/CUL60950,CE, VDE, ENEC Mark
- Materials: Uses UL 94-V0 Plastic And Resin
- EMC: Conducted And Radiated Emissions Conform To EN55014, EN55032, CLASS B
- Immunity Conform To: EN61000-3-2 CLASS A, EN61000-3-3, IEC61000-4-2, IEC61000-4-3, IEC61000-4-4, IEC61000-4-5, IEC61000-4-6, IEC61000-4-11

Part Number	Output Power (W)	Output Voltage (Vdc)	Output Current (mA)	Output Load Regulation (%)	Max.Operating Ambient (°C)	Min. Part Efficiency(%)	
47243	4.7	(+)10.5	380	± 3		72	
		(+) 7.0	100	± 15	50		
47244	<b>244</b> 5	(+) 15	300	± 3	00	73	
71277		(+) 7.0	70	± 15			
47245	3.2	(+) 12	130	± 5	70	65	
47245	5.2	(+) 5.5	300	± 10			
47246		(+) 5.0	400 (600max)	± 3		05	
4/240	4	(+) 12	170	± 15	60		
47247	4	(+) 15	130	± 8	00	73	
41241		(+) 15	130	± 8		13	

Notes: The dual DC Voltage Outputs share a Common OV reference.

Power deration must be considered at higher Operating Ambient Temperatures.

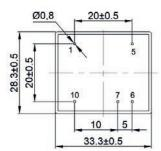
### **DIMENSIONS and PINOUT**

5 pins

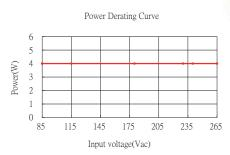
pins 1 & 5: AC or DC Input pin 6: Common output 0V pin 7: DC output 1 pin 10: DC output -25 -15 -5 5 15 25 35 45 55 65 75 85

Ambient(°C)

Power Derating Curve



21.8±0.5 4±0.5





View From Pins Side



Model: Two (	Common Outputs 3 TO 5W	Specification			
	Rated AC input Voltage	100~240Vac Or 140VDC-340VDC			
AC Input Characteristics	AC Input Voltage Range	85~265Vac Or 120VDC-370VDC			
	AC Input Frequency Range	47Hz~63Hz			
	Rated AC Input Frequency	50/60Hz			
	Input Current	0.2A Max@85Vac~265Vac, at full load			
	Standby Power	0.2W Max (Meet Requirements Of Energy Star And EC Code Of Conduct)			
DC Output	Output Voltage Accuracy	See Table For 15 To 100% Rated Load Of Each Output (includes line and load variations)			
Characteristics	Efficiency	See Table(Meet Requirements Of Energy Star And EC Code Of Conduct)			
	Over Current Protection	The power supply shall automatic protection. The power supply shall autorecovery normal operation after the deformation is removed. No excessive heat, odor, or plastic deformation shall occur, no safety hazard			
Protection Characteristics	Output Short Circuit Protection	The power supply shall withstand a continuous output short without damage in 24 hours; The short may be applied before power on, or after power on; The power supply shall resum normal operation after the short is removed, no excessive heat, odor, or plastic deformation shall occur, no safety hazard			
	Over Temperature Protection	The power supply shall shut down when the junction temperature of PWM controller exceeds the thermal shutdown temperature, typically 140°C±10°C.			
	Operation Temperature	-25°C ~ +Ta (see table)			
	Operation Humidity	10~ 90% RH(No Condensing) @ full load			
Environmental	Storage Temperature	-40°C~ +85°C			
	Storage Humidity	5%~95%			
	Dielectric Strength	Primary to Secondary: 4000Vac 5mA, 3 sec.			
	Radiation	Meet EN55032,EN55014, Class B. under 3dB margin			
	Conduction	Meet EN55032,EN55014,Class B. under 3dB margin			
Safety & EMC Requirement	Safety Standards	Meets all requirements of UL/CUL60950 IEC/EN60950 IEC/EN60335 IEC/EN61558-2-16 CE,VDE, And ENEC Mark VDE Approval No. 40034334 UL Approval No.E345767			
Reliability	MTBF	Calculated by MIL-HDBK-217-F2 550K Hours Min. @230VAC input, 25deg.C			
Requirement	Burn-In Test	The unit shall be burned in for 2~ 5hours under 230Vac input and DC with full load at an ambient temperature of 30~45 degrees C			
Net Weight	About 30 grams per product unit				
Guarantee	This product meet to RoHS standard				

# TWO OUTPUTS - ISOLATED 3.5W to 4W



### **MAIN FEATURES**

- Small Compact Size P C B Mount
- Two Isolated Output
  Output Voltage Accuracy:
- See Table For 15 to 100% Rated Load Of Each Output
  - (includes line and load variations)
- •Input Range : 85VAC 265VAC/47 63Hz Or 120VDC 370VDC
- Very Low Standby Power Consumption < 0.2W</li>
- Better Energetic Efficiency : Meet Requirements Of Energy Star

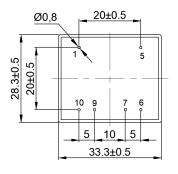
- Encapsulated Design And Same Footprint As El30 Transformer: Upgrade Your Application Without Redesign Of PCB
- Safety: Meets All Requirements of: IEC/EN61558-2-16, IEC/EN60950, IEC/EN60335, UL/CUL60950,CE, VDE, ENEC Mark
- Materials: Uses UL 94-V0 Plastic And Resin
- EMC: Conducted And Radiated Emissions Conform To EN55014, EN55032, CLASS B
- Immunity Conform To: EN61000-3-2 CLASS A, EN61000-3-3, IEC61000-4-2, IEC61000-4-3, IEC61000-4-4, IEC61000-4-5, IEC61000-4-6, IEC61000-4-11

Part Number	Output Power (W)	Output Voltage (Vdc)	Output Current (mA)	Output Load Regulation (%)	Max.Operating Ambient (°C)	Min. Part Efficiency(%)
47252	3.5	5	350 (600 max)	± 3		60
47252	3.5	5	350	± 15		00
47254		12	165 (300max)	± 5		72
47254		12	165	± 15		12
47255		15	135 (200 max)	± 5	60	73
47255	4	15	135	± 15	00	73
47257	4	5	400 (600 max)	± 3		68
4/25/		12	170	± 15		08
47258		18	150 (200 max)	± 5		72
47250		8	150	± 15		12

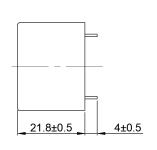
### 6 pins

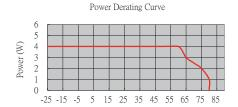
### **DIMENSIONS and PINOUT**

pins 1 & 5: AC or DC Input pin 6: DC output 1 0V pin 7: DC output 1 +V pin 9: DC output 2 0V pin 10: DC output 2 +



View From Pins Side





Power Derating Curve

6
5
4
2
1
0
85
115
145
175
205
235
265
Input voltage(Vac)

Ambient(°C)





Model : Two	Common Outputs 3 TO 5W	Specification		
	Rated AC input Voltage	100~240Vac Or 140VDC-340VDC		
AC Input Characteristics	AC Input Voltage Range	85~265Vac Or 120VDC-370VDC		
	AC Input Frequency Range	47Hz~63Hz		
	Rated AC Input Frequency	50/60Hz		
	Input Current	0.2A Max@85Vac~265Vac, at full load		
	Standby Power	0.2W Max (Meet Requirements Of Energy Star And EC Code Of Conduct)		
DC Output	Output Voltage Accuracy	See Table For 15 To 100% Rated Load Of Each Output (includes line and load variations)		
Characteristics	Efficiency	See Table(Meet Requirements Of Energy Star And EC Code Of Conduct)		
	Over Current Protection	The power supply shall automatic protection. The power supply shall autorecovery normal operation after the deformation is removed. No excessive heat, odor, or plastic deformation shall occur, no safety hazard		
Protection Characteristics	Output Short Circuit Protection	The power supply shall withstand a continuous output short without damage in 24 hours; The short may be applied before power on, or after power on; The power supply shall resume normal operation after the short is removed, no excessive heat, odor, or plastic deformation shall occur, no safety hazard		
	Over Temperature Protection	The power supply shall shut down when the junction temperature of PWM controller exceeds the thermal shutdown temperature, typically 140°C±10°C.		
	Operation Temperature	-25°C ~ +Ta (see table)		
	Operation Humidity	10~ 90% RH(No Condensing) @ full load		
Environmental	Storage Temperature	-40°C~ +85°C		
	Storage Humidity	5%~95%		
	Dielectric Strength	Primary to Secondary: 4000Vac 5mA, 3 sec.		
	Radiation	Meet EN55032,EN55014, Class B. under 3dB margin		
	Conduction	Meet EN55032,EN55014,Class B. under 3dB margin		
Safety & EMC Requirement	Safety Standards	Meets all requirements of UL/CUL60950 IEC/EN60950 IEC/EN60335 IEC/EN61558-2-16 CE,VDE, And ENEC Mark VDE Approval No. 40034334 UL Approval No.E345767		
Reliability	МТВГ	Calculated by MIL-HDBK-217-F2 550K Hours Min. @230VAC input, 25deg.C		
Requirement	Burn-In Test	The unit shall be burned in for 2~ 5hours under 230Vac input and DC with full load at an ambient temperature of 30~45 degrees C		
Net Weight	About 30 grams per product unit			
Guarantee	This product meet to RoHS stands	and .		

# **ONE OUTPUT 7.5W**



### **MAIN FEATURES**

- 7.5W Small Compact Size PC B Mount
- Single Output
- Output Range : 3.3VDC 24VDC
- Input Range: 85VAC 265VAC/47 63Hz Or 120VDC - 370VDC
- Very Lo w Standby Power Consumption < 0.15W</li>
- Better Energetic Efficiency : Meet Requirements
   Of Energy Star
- Encapsulated Design And Same Footprint As El38 Transformer: Upgrade Your Application Without Redesign Of PCB

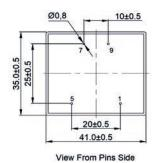
- Safety: Meets All Requirements of: IEC/EN61558-2-16, IEC/EN60950, IEC/EN60335, UL/CUL60950,CE, VDE, ENEC Mark
- Materials: Uses UL 94-V0 Plastic And Resin
- EMC: Conducted And Radiated Emissions ConformTo EN55014, EN55032, CLASS B and FFC Part15
- Immunity Conform To:
   EN61000-3-2 CLASS A, EN61000-3-3,
   IEC61000-4-2, IEC61000-4-3, IEC61000-4-4,
   IEC61000-4-5, IEC61000-4-6, IEC61000-4-11

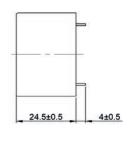
Part Number	Output Power (W)	Output Voltage (Vdc)	Output Current (mA)	Output Load Regulation (%)	Max.Operating Ambient (°C)	Min. Part Efficiency(%)
47206		3.3	2270	± 3	50	74
47200		5	1500			77
47201	7.5	9	830	± 2	70	80
47202		12	625			
47203		15	500			82
47204		18	420			02
47205		24	310			

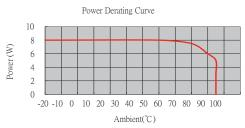


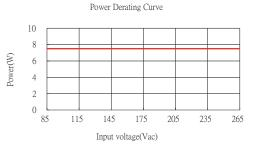
### **DIMENSIONS and PINOUT**

pins 1 & 5 : AC or DC Input pin 7 : DC output +V pin 9 : DC output 0V











Model: 7.5 Watt		Specification			
	Rated AC input Voltage	100~240Vac Or 140VDC-340VDC			
AC Input	AC Input Voltage Range	85~265Vac Or 120VDC-370VDC			
	AC Input Frequency Range	47Hz~63Hz			
Characteristics	Rated AC Input Frequency	50/60Hz			
	Input Current	0.3A Max@85Vac~265Vac, at full load			
	Standby Power	0.15W Max(Meet Requirements Of Energy Star And EC Code Of Conduct)			
	Output Voltage Accuracy	± 2% (5V,9V,12V,15V,18V,24V Types) - ± 3%(3.3V Type)			
	Output Voltage Line Regulation	± 0.5%			
DC Output	Output Voltage Load Regulation	± 1%(5V,9V,12V,15V,18V,24V Types) ± 3%(3.3V Type)			
Characteristics	Ripple & Noise	Max 180mVp-p@ Rated AC input, at nominal line (The measuring will be terminated with a 47uF AL E-Cap and a 0.1uF Cer-Cap. An oscilloscope set at 20MHz bandwidth)			
	Efficiency	Meet Requirements Of Energy Star And EC Code Of Conduct			
	Over Current Protection	The power supply shall automatic protection. The power supply shall autorecovery normal operation after the deformation is removed. No excessive heat, odor, or plastic deformation shall occur, no safety hazard			
Protection Characteristics	Output Short Circuit Protection	The power supply shall withstand a continuous output short without damage in 24 hours; The short may be applied before power on, or after power on; The power supply shall resume normal operation after the short is removed, no excessive heat, odor, or plastic deformation shall occur, no safety hazard			
	Operation Temperature	-20°C ~ +Ta (see table)			
	Operation Humidity	10~ 90% RH(No Condensing) @ full load			
Environmental	Storage Temperature	-40°C~ +85°C			
	Storage Humidity	5%~95%			
	Dielectric Strength	Primary to Secondary: 4000Vac 5mA, 3 sec.			
	Radiation	Meet EN55032,EN55014,FCC, part 15, Class B. under 3dB margin			
	Conduction	Meet EN55032,EN55014, FCC, part 15,Class B. under 3dB margin			
Safety & EMC Requirement	Safety Standards	Meet all requirements of UL/CUL60950 IEC/EN60950 IEC/EN60335 IEC/EN61558-2-16 CE,VDE and ENEC Mark			
Reliability	MTBF	Calculated by MIL-HDBK-217-F2 550K Hours Min. @230VAC input, 25deg.C			
Requirement	Burn-In Test	The unit shall be burned in for 2~ 5hours under 230Vac input and DC with full load at an ambient temperature of 30~45 degrees C			
Net Weight	About 56 grams per product unit				
Guarantee	This product meet to RoHS standard				

# **ONE OUTPUT 10W**



### **MAIN FEATURES**

- •10W Small Compact Size PC B Mount
- Single Output
- Output Range: 3.3VDC 24VDC
- Input Range: 85VAC 265VAC/47 63Hz Or 120VDC - 370VDC
- Very Low Standby Power Consumption < 0.10W</li>
- Better Energetic Efficiency : Meet Requirements
   Of Energy Star
- Encapsulated Design And Same Footprint As El48 Transformer: Upgrade Your Application Without Redesign Of PCB

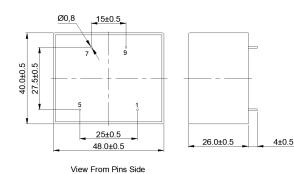
- Safety: Meets All Requirements of: IEC/EN61558-2-16, IEC/EN60950, IEC/EN60335, UL/CUL60950, CE, VDE, ENEC Mark
- Materials: Uses UL 94-V0 Plastic And Resin
- EMC: Conducted And Radiated Emissions ConformTo EN55014, EN55032, CLASS B and FCC Part 15
- Immunity Conform To: EN61000-3-2 CLASS A, EN61000-3-3, IEC61000-4-2, IEC61000-4-3, IEC61000-4-4, IEC61000-4-5, IEC61000-4-6, IEC61000-4-11

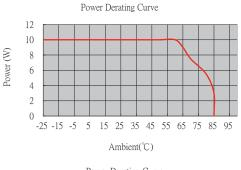
Part Number	Output Power (W)	Output Voltage (Vdc)	Output Current (mA)	Output Load Regulation (%)	Max.Operating Ambient (°C)	Min. Part Efficiency(%)
47210		5	2000	± 3		74
47211		9	1100		60	80
47212		12	830			
47213	10	15	670	± 2	00	82
47214		18	560			02
47215		24	420			
47216		3.3	3000	± 4	50	72

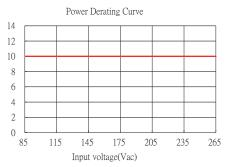
### **DIMENSIONS and PINOUT**

4 pins

pins 1 & 5 : AC or DC Input pin 7 : DC output +V pin 9 : DC output 0V









Power(W)



Model: 10 Watt		Specification				
	Rated input Voltage	100~240Vac Or 140VDC-340VDC				
	Input Voltage Range	85~265Vac Or 120VDC-370VDC				
AC Input	AC Input Frequency Range	47Hz~63Hz				
Characteristics	Rated AC Input Frequency	50/60Hz				
	Input Current	0.4A Max@85Vac~265Vac, at full load				
	Standby Power	0.1W Max(Meet Requirements Of Energy Star And EC Code Of Conduct)				
	Output Voltage Accuracy	± 2% (9V,12V,15V,18V,24V Types), ± 3% (5V Type), ± 4%(3.3V Type)				
	Output Voltage Line Regulation	± 0.5%(9V,12V,15V,18V,24V Types), ± 1%(3.3V and 5V Types )				
DC Outsut	Output Voltage Load	± 1%(9V,12V,15V,18V,24V Types)				
DC Output Characteristics	Regulation	± 3% (5V Type), ± 4%(3.3V Type)				
	Ripple & Noise	Max 150mVp-p @Rated AC input (The measuring will be terminated with a 47uF AL E-Cap and a 0.1uF Cer-Cap. An oscilloscope set at 20MHz bandwidth)				
	Efficiency	Meets Requirements Of Energy Star And EC Code Of Conduct				
	Over Current Protection	The power supply shall automatic protection. The power supply shall auto-recovery norr operation after the deformation is removed. No excessive heat, odor, or plastic deformation shoccur, no safety hazard				
Protection Characteristics	Output Short Circuit Protection	The power supply shall withstand a continuous output short without damage in 24 hours; The sh may be applied before power on, or after power on; The power supply shall resume norm operation after the short is removed, no excessive heat, odor, or plastic deformation shall occur, safety hazard				
	Operation Temperature	-25°C ~ +Ta (see table)				
Environmental	Operation Humidity	10~ 90% RH(No Condensing) @ full load				
Environmental	Storage Temperature	-40°C~ +85°C				
	Storage Humidity	5%~95%				
	Dielectric Strength	Primary to Secondary: 4000Vac 5mA, 3 sec .				
	Radiation	Meeting EN55032,EN55014,FCC part 15, Class B. under 3dB margin				
	Conduction	Meeting EN55032,EN55014, FCC part 15,Class B. under 3dB margin				
		Meet all requirements of				
-6.0		UL/CUL60950				
Safety & EMC Requirement		IEC/EN60950				
nequirement	Safety Standards	IEC/EN60335				
	Safety Standards	IEC/EN61558-2-16				
		CE,VDE,And ENEC Mark				
		VDE Approval No. 40044416				
		UL Approval No.E345767				
		Calculated by MIL-HDBK-217-F2				
Poliobili+.	MTBF	5V ,9V,12V,15V,18V,24V Types: 200K Hours Min. @230VAC input, 60deg.C				
Reliability Requirement		3.3V type:200K Hours Min. @230VAC input, 50deg.C				
	Burn-In Test	The unit shall be burned in for $2^{\sim}$ 5hours under 230Vac input and DC with full load at an ambier temperature of 30 $^{\sim}$ 45 degrees C				
Net Weight	About 80.2 grams per product unit.					
Guarantee	This product meet to RoHS standard					

# **ONE OUTPUT 20W**

### **MAIN FEATURES**

• 20W Small Compact Size - PCB Mount

Single Output

Output Range: 3.3VDC - 24VDC

• Input Range: 85VAC - 265VAC/47 - 63Hz Or

120VDC - 370VDC

Very Low Standby Power Consumption = 0.1W

• Better Energetic Efficiency : Meet Requirements Of Energy Star And EC Code Of Conduct

 Encapsulated Design **PCB Total Power Solution** 

- Safety: Complies with IEC/EN61558-2-16, IEC/ EN60950, IEC/EN60335, UL/CUL60950, CE.
- Materials: Uses UL 94-V0 Plastic And Resin
- EMC : Conducted And Radiated Emissions Conform To EN55014 CLASS B, EN55032 CLASS B And FCC Part 15
- Immunity Conform To: EN61000-3-2 CLASS A, EN61000-3-3, IEC61000-4-2, IEC61000-4-3, IEC61000-4-4, IEC61000-4-5, IEC61000-4-6, IEC61000-4-11

Vin VS Power

Input Voltage(Vac)

Part Number	Output Power (W)	Output voltage (Vdc)	Output current (mA)	Output Load Regulation (%)	Max.Operating Ambient (°C)	Min. Part Efficiency (%)
47220	15	3.3	4500	± 4	50	82
47221		5	4000	± <del>+</del>	30	0 <u>2</u>
47222		9	2200	± 3	60	85
47223	20	12	1700			
47224	20	15	1400			
47225		18	1100			
47226		24	840			

20

10

0

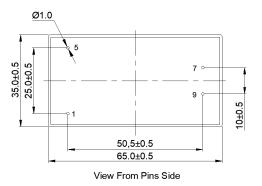
Output Power (W) 15

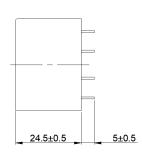


**DIMENSIONS and PINOUT** 

pins 1 & 5 : AC or DC Input

pin 7 : DC output +V pin 9 : DC output 0V







@ pending certification





Mod	el: 20 Watt	Specification				
	Rated input Voltage	100~240Vac Or 140VDC-340VDC				
	Input Voltage Range	85~265Vac Or 120VDC-370VDC				
AC Input	AC Input Frequency	47Hz~63Hz				
Characteristics	Rated AC Input Frequency	50/60Hz				
	Input Current	0.6A Max@85Vac~265Vac, at full load				
	Standby Power	0.15W Max (Meets requirements Of Energy Star And EC Code Of Conduct)				
	Outrout Valtage Assurage	± 3% (9V, 12V, 15V, 18V, 24V Types)				
	Output Voltage Accuracy	± 4% (3.3V Type, 5V Type)				
	Output Voltage Line	± 2% (9V, 12V, 15V, 18V, 24VTypes)				
500	Regulation	± 3% (3.3V and 5V Types )				
DC Output	Output Voltage Load	± 3% (9V, 12V, 15V, 18V, 24V Types)				
Characteristics	Regulation	±4% (3.3V Type, 5V Type)				
	D: 1 0 N :	Max 180mVp-p @Rated AC input (The measuring will be terminated with a 47uF AL				
	Ripple & Noise	E-Cap and a 0.1uF Cer-Cap. An oscilloscope set at 20MHz bandwidth)				
	Efficiency	Meets requirements Of Energy Star And EC Code Of Conduct				
		The power supply shall automatically protect. The power supply shall auto-recover normal				
	Over Current Protection	operation after the deformation is removed. No excessive heat, odor, or plastic				
		deformation shall occur, no safety hazard				
Protection		The power supply shall withstand a continuous output short without damage in 24 hours;				
Characteristics	Output Short Circuit	The short may be applied before power on, or after power on; The power supply shall				
	Protection	resume normal operation after the short is removed, no excessive heat, odor, or plastic				
		deformation shall occur, no safety hazard				
	Operation Temperature	-25°C ~+50°C (see derating curve)				
Fundas and subst	Operation Humidity	10~ 90% RH (No Condensing) @ full load				
Environmental	Storage Temperature	-40°C~ +85°C				
	Storage Humidity	5%~95%				
	Dielectric Strength	Primary to Secondary: 4000Vac 5mA, 3 sec .				
	Radiation	Meeting EN55032, EN55014, FCC part 15, Class B. under 3dB margin				
Safety & EMC	Conduction	Meeting EN55032, EN55014, FCC part 15, Class B. under 3dB margin				
Requirement		Meet all requirements of :				
	Safety Standards	UL/CUL62368 - IEC/EN60335 - IEC/EN61558-2-16 - IEC/EN62368 -				
	MTBF	Calculated by MIL-HDBK-217-F2 200K Hours Minimum @230VAC input, 50deg.C				
Reliability		The unit shall be burned in for 2~ 5hours under 230Vac input and DC with full load at an				
Requirement	Burn-In Test	ambient temperature of 30~45 degrees C				
		The units do not including PINs of input and output , and dimension is :				
Mechanical	Physical Size	(L)65*(W)35*(H)24.5± 0.5mm (see appearance drawing)				
	Net Weight	Approximately 92 grams per product unit.				
Guarantee	This product meets RoHS standard					

# **ONE OUTPUT 40W**

### **MAIN FEATURES**

Small Compact Size - PCB Mount

Single Output

Output Range: 5VDC - 24VDC

• Input Range : 85VAC - 265VAC/47 - 63Hz Or

120VDC - 370VDC

Very Low Standby Power Consumption = 0.1W

Better Energetic Efficiency : Meet Requirements
 Of Energy Star And EC Code Of Conduct

Encapsulated Design
 PCB Total Power Solution

- Safety: Complies with IEC/EN61558-2-16, IEC/ EN60950, IEC/EN60335, UL/CUL60950, CE.
- Materials : Uses UL 94-V0 Plastic And Resin
- EMC: Conducted And Radiated Emissions Conform To EN55014 CLASS B, EN55032 CLASS B And FCC Part 15
- Immunity Conform To: EN61000-3-2 CLASS A, EN61000-3-3, IEC61000-4-2, IEC61000-4-3, IEC61000-4-4, IEC61000-4-5, IEC61000-4-6, IEC61000-4-11

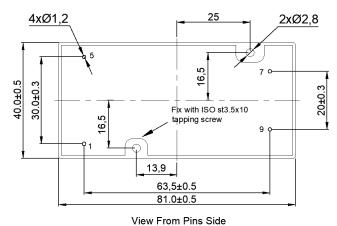
Part Number	Output Power (W)	Output Voltage (Vdc)	Output Current (mA)	Output Load Regulation (%)	Max.Operating Ambient (°C)	Min. Part Efficiency (%)
47231	30	5	6000	± 5		82
47232	36	9	4000			
47233		12	3300		50	
47234	40	15	2700	± 3	30	85
47235		18	2200			
47236		24	1700			



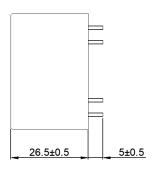
4 pins

### **DIMENSIONS and PINOUT**

pins 1 & 5 : AC or DC Input pin 7 : DC output +V pin 9 : DC output 0V







@ pending certification





Mod	el: 40 Watt	Specification		
	Rated input Voltage	100~240Vac Or 140VDC-340VDC		
	Input Voltage Range	85~265Vac Or 120VDC-370VDC		
AC Input	AC Input Frequency Range	47Hz~63Hz		
Characteristics	Rated AC Input Frequency	50/60Hz		
	Input Current	0.8A Max@85Vac~265Vac, at full load		
	Standby Power	0.15W Max (Meet Requirements Of Energy Star And EC Code Of Conduct)		
	Outrot Vallage Agence	± 3% (9V, 12V, 15V, 18V, 24V Types)		
	Output Voltage Accuracy	± 5% (5V Type)		
	Output Voltage Line	± 2% (9V, 12V, 15V,18V, 24V Types) ±		
DC Control	Regulation	3% ( 5V Types )		
DC Output Characteristics	Output Voltage Load	± 3% (9V, 12V, 15V,18V, 24V Types) ±		
Characteristics	Regulation	5% (5V Type)		
	Dipple 9 Noice	Max 200mVp-p @Rated AC input (The measuring will be terminated with a		
	Ripple & Noise	47uF AL E-Cap and a 0.1uF Cer-Cap. An oscilloscope set at 20MHz bandwidth)		
	Efficiency	See table (Meet Requirements Of Energy Star And EC Code Of Conduct)		
		The power supply shall automatic protection. The power supply shall auto-recovery		
	Over Current Protection	normal operation after the deformation is removed. No excessive heat, odor, or plastic		
Protection		deformation shall occur, no safety hazard		
Characteristics		The power supply shall withstand a continuous output short without damage in 24		
Characteristics	Output Short Circuit	hours; The short may be applied before power on, or after power on; The power supply		
	Protection	shall resume normal operation after the short is removed, no excessive heat, odor, or		
		plastic deformation shall occur, no safety hazard		
	Operation Temperature	-25°C ~ + 50'C (see derating curve)		
Environmental	Operation Humidity	10~ 90% RH (Non Condensing) @ full load		
Liivii Oliilielitai	Storage Temperature	-40°C~ +85°C		
	Storage Humidity	5%~95%		
	Dielectric Strength	Primary to Secondary : 4000Vac 5mA, 3 sec.		
Safety & EMC	Radiation	Meeting EN55032, EN55014, FCC part 15, Class B. under 3dB margin		
Requirement	Conduction	Meeting EN55032, EN55014, FCC part 15, Class B. under 3dB margin		
Requirement	Safety Standards	Meet all requirements of:UL/CUL62368 - IEC/EN60335 - IEC/EN61558-2-16 -		
	Salety Stallual us	IEC/EN62368		
	MTBF	Calculated by MIL-HDBK-217-F2 200K Hours minimum @230VAC input, 50deg.C		
Reliability	Rurn In Tost	The unit shall be burned in for 2~ 5hours under 230Vac input and DC with full load at		
Requirement	Burn-In Test	an ambient temperature of 30~45 degrees C		
	Net Weight	Approximately 150 grams per product unit.		
Guarantee	This product meet to RoHS standard			

we reserve the right to change specifications in this document without notice

# **ONE OUTPUT 60W**

### **MAIN FEATURES**

Small Compact Size - PCB Mount

Single Output

Output Range: 5VDC - 24VDC

• Input Range : 85VAC - 265VAC/47 - 63Hz Or

120VDC - 370VDC

Very Low Standby Power Consumption = 0.1W

Better Energetic Efficiency : Meet Requirements
 Of Energy Star And EC Code Of Conduct

Encapsulated Design
 PCB Total Power Solution

 Safety: Complies with IEC/EN61558-2-16, IEC/ EN60950, IEC/EN60335, UL/CUL60950, CE.

Materials: Uses UL 94-V0 Plastic And Resin

 EMC : Conducted And Radiated Emissions Conform To EN55014 CLASS B, EN55032 CLASS B And FCC Part 15

Immunity Conform To:
 EN61000-3-2 CLASS A, EN61000-3-3,
 IEC61000-4-2, IEC61000-4-3, IEC61000-4-4,
 IEC61000-4-5, IEC61000-4-6, IEC61000-4-11

47266

www.myrra.com

ta 50/B

MADE IN CHINA

(B) '

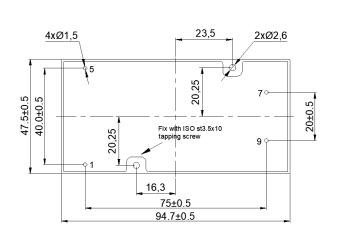
7)+

Part Number	Output Power (W)	Output Voltage (Vdc)	Output Current (mA)	Output Load Regulation (%)	Max.Operating Ambient (°C)	Min. Part Efficiency (%)
47261	50	5	10000	± 5		82
47262		9	6600			
47263		12	5000		50	
47264	60	15	4000	± 3	30	85
47265		18	3300			
47266		24	2500			

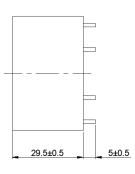
4 pins

**DIMENSIONS and PINOUT** 

pins 1 & 5 : AC or DC Input pin 7 : DC output +V pin 9 : DC output 0V



View From Pins Side



**(5**)

@ pending certification





Mod	el: 60 Watt	Specification		
	Rated input Voltage	100~240Vac Or 140VDC-340VDC		
	Input Voltage Range	85~265Vac Or 120VDC-370VDC		
AC Input	AC Input Frequency Range	47Hz~63Hz		
Characteristics	Rated AC Input Frequency	50/60Hz		
	Input Current	1.5A Max@85Vac~265Vac, at full load		
	Standby Power	0.15W Max (Meet Requirements Of Energy Star And EC Code Of Conduct)		
	Output Voltage Accuracy	± 3% (9V, 12V, 15V, 18V, 24V Types) ± 5% (5V Type)		
	Output Voltage Line	± 3% (9V, 12V, 15V, 18V, 24V Types)		
	Regulation	± 5% ( 5V Types )		
DC Output	Output Voltage Load	± 3%(9V,12V,15V,18V,24V Types)		
Characteristics	Regulation	± 5% (5V Type)		
	Dipple 9 Maice	Max 200mVp-p @Rated AC input (The measuring will be terminated with a		
	Ripple & Noise	47uF AL E-Cap and a 0.1uF Cer-Cap. An oscilloscope set at 20MHz bandwidth)		
	Efficiency	See table (Meet Requirements Of Energy Star And EC Code Of Conduct)		
		The power supply shall automatic protection. The power supply shall auto-recovery		
	Over Current Protection	normal operation after the deformation is removed. No excessive heat, odor, or plastic		
Protection		deformation shall occur, no safety hazard		
Characteristics		The power supply shall withstand a continuous output short without damage in 24		
	Output Short Circuit	hours; The short may be applied before power on, or after power on; The power supply		
	Protection	shall resume normal operation after the short is removed, no excessive heat, odor,		
		or plastic deformation shall occur, no safety hazard		
	Operation Temperature	-25°C ~ + 50′C (see derating curve)		
Environmental	Operation Humidity	10~ 90% RH (Non Condensing) @ full load		
Ziivii Giiiii Eiitai	Storage Temperature	-40°C~ +85°C		
	Storage Humidity	5%~95%		
	Dielectric Strength	Primary to Secondary : 4000Vac 5mA, 3 sec.		
Safety & EMC	Radiation	Meeting EN55032, EN55014, FCC part 15, Class B. under 3dB margin		
Requirement	Conduction	Meeting EN55032, EN55014, FCC part 15, Class B. under 3dB margin		
equiliente	Safety Standards	Meet all requirements of : UL/CUL62368 - IEC/EN60335 - IEC/EN61558-2-16 -		
	Salety Standards	IEC/EN62368		
Reliability	MTBF	Calculated by MIL-HDBK-217-F2 200K Hours minimum @230VAC input, 50deg.C		
Requirement	Burn-In Test	The unit shall be burned in for 2~ 5hours under 230Vac input and DC with full load at		
	Sam in rest	an ambient temperature of 30~45 degrees C		
	Net Weight (TBA)			
Guarantee	This product meet to RoHS standard			

we reserve the right to change specifications in this document without notice

# Application notes for 47000 & 48000 Series



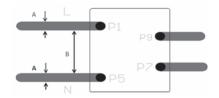
### 1 - Storage Guide:

Storage temperature : -40  $^{\circ}$ C to +85  $^{\circ}$ C, Storage humidity : 5% to 95%

### 2 - Shelf life Guide:

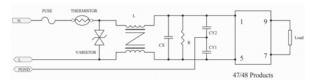
To ensure best power supply reliability and life, we would recommend clients to keep the shelf life less than 6 months. If the power supply is not used or is kept in stock more than 12 months, it is recommended that the Power Supply should be subject to a 2 hour burn-in process.

### 3- Safety and recommend wiring: linewidth A≥2mm, B≥5mm.



### 4- Recommended circuit for applications requiring higher EMC performance :

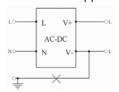
The 47/48 series are already certified as compliant to EN55022 and EN55014 CLASS B for emc. For this compliance no additional external components are required. Should a more stringent emc performance be required the circuit below can be proposed



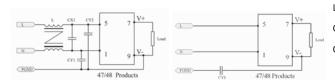
Fuse: recommended parameters: 5A to 10A/250Vac, Time-lag type. THERMISTOR: recommended parameters: 2A,  $5\Omega$ , 1.8W to 5A D10,  $2.5\Omega$ , 2.4W. Varistor: recommended parameters: 14D471.300Vac, maximum energy 118 Joule. L is a common mode inductor: recommended parameters: 10MH to 30MH CX is a X2 capacitor: recommended parameters: 1.0MC to 0.22UF/275Vac CY1 and CY2 are Y capacitors: recommended parameters: 1.000F to 2200F/400V R is a resistor: recommended parameters: 1.0MC to 3.0 MC.

### 5 - Application of the connection to ground:

This application is not supported for 47 / 48 products



The following proposed circuit may assist:



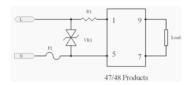
L: is a common mode inductor, the recommended parameters: 10mH to 30mH

CX1: is an X2 capacitor, the recommended parameters: 0.1uF to 0.22uF/275Vac

CY1 and CY2 are Y capacitors, the recommended parameters: 1000pF to 2200pF/400V

### 6 - High surge circuit:

The 47 / 48 Series is tested and certified for a surge level in accordance with IEC61000-4-5 as standard without requiring any additional external components. To extend the surge level to 6KV the external circuit below can be proposed.



VR1 is a varistor, the recommended parameters: 14D471, 300Vac, maximum energy 118 Joule.

R1 is a wire-wound resistor, the recommended parameters : 10R/1W to 10R/3W, resistance wire  $\Phi0.1$  to

0.23mm. F1 is a fuse, the recommended parameters: 6.3A to 10A/250Vac, Time-lag type.

The information contained in this document is subject to change without notice.

# **Modified and Custom Solutions**



### **TECHNICAL SERVICES:**

- Alternative DC Output Voltages
- Single, Dual or Triple Output Voltages
- Addition of Signal Pins for AC OK, Remote on/off, sense etc.
- Alternative Power Rating
- Revised 'Hold-up' timing to suit System needs
- Customer specific product 'Branding/Labelling'
- Specific Power Supply Manufacturing Functional Test Profile
- Integrating the Power Supply on the System PCB
- Alternative Power Supply Housing
- Revised DC Output Filtering

### **CUSTOMER SERVICES:**

- Existing Designs for Modified Standards
- Flexible Manufacturing Batch Sizes
- European Stock-holding locations
- European Engineering and Logistics Support
- Country Specific Distribution Partners
- Manufacturing dynamics for Volume Fluctuations
- Myrra Quality Controlled Design and Manufacturing
- Fast Sample Service

# Contact us for your Power Needs ..... powersupply@myrra.com



# A Reliable Brand for your Application



www.myrra.com

\* \*

MYRRA SAS 2 Bd de la Haye Parc Gustave Eiffel 77600 Bussy St Georges France MYRRA Deutschland GmbH Marie-Curie-Straße 4/1 71083 Herrenberg Germany

powersupply@myrra.com