





■ Features

- Universal AC input / Full range (up to 277VAC)
- · 2 pole AC inlet IEC320-C8
- Built-in active PFC function
- · Constant current design
- · Protections: Short circuit
- · Cooling by free air convection
- · Fully isolated plastic case
- · Class II power unit, no FG
- No load power consumption<0.15W
- · Low cost, high reliability
- 100% full load burn-in test
- 3 years warranty

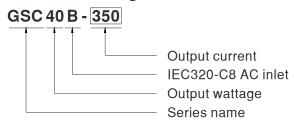
Applications

- · Indoor LED lighting
- Office lighting
- · Commercial lighting
- · Indoor LED decorative lighting

Description

GSC40B series is a 40W external desktop LED power supply with PFC function. The design of this product is based on the "plug and play" concept for adaptors. The AC input side exploits the 2-Pin (Class II, no FG) international standard inlet IEC320-C8, and the output side is equipped with the highly accepted DC connector (2.1x5.5x11mm) in the market. This product accepts 90~277VAC input and offers various constant current output models with 350mA/500mA/700mA/1050mA/1400mA. The design complies with the lighting requirements of EMI EN55015 and the harmonic current demand per EN61000-3-2 Class C. In addition, the no load power consumption is less than 0.15W, and the setup time is less than 500ms, making GSC40B conform to the ErP regulation required by European Union for lighting systems as well.

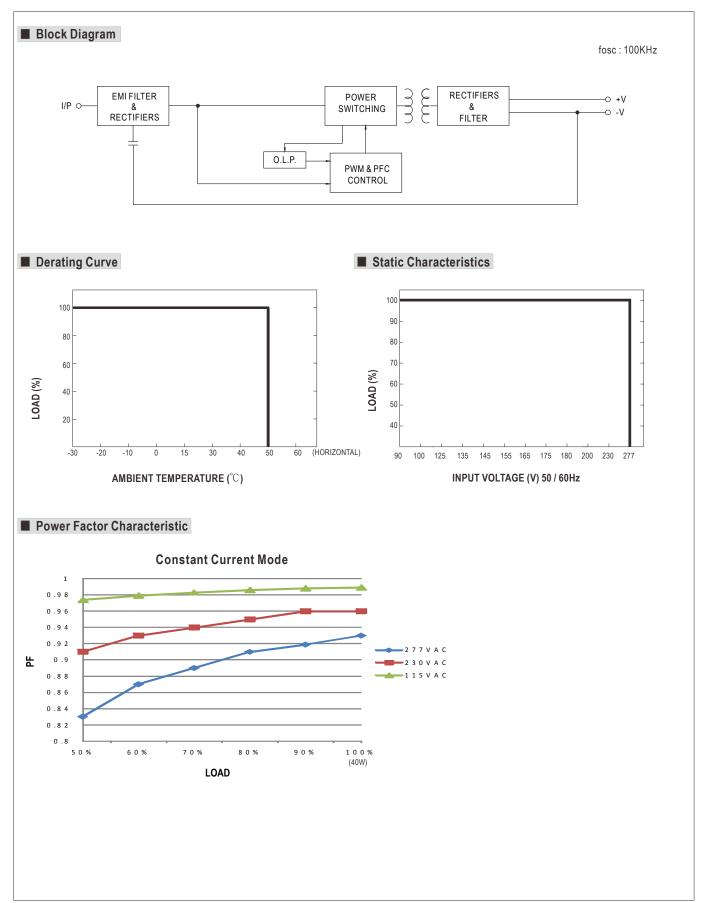
■ Model Encoding



SPECIFICATION

MODEL		GSC40B-350	GSC40B-500	GSC40B-700	GSC40B-1050	GSC40B-1400			
	RATED CURRENT	350mA	500mA	700mA	1050mA	1400mA			
	OPERATING VOLTAGE RANGE Note.4	50 ~ 100V	40 ~ 80V	29 ~ 58V	19 ~ 38V	14 ~ 28V			
	CURRENT ACCURACY Note.3	±8.0%							
OUTPUT	RATED POWER	35W	40W	40.4W	39.6W	39.2W			
	RIPPLE & NOISE (max.) Note.2	11.6Vp-p	8Vp-p	5.8Vp-p	3.8Vp-p	2.9Vp-p			
	NO LOAD OUTPUT VOLTAGE (max.)	120V	100V	80V	55V	40V			
	SETUP TIME	500ms / 230VAC 1000ms / 115VAC at full load							
	VOLTAGE RANGE	90 ~ 277VAC 127 ~ 392VDC							
	FREQUENCY RANGE	47 ~ 63Hz							
INPUT	POWER FACTOR (Typ.)	PF>0.98/115VAC, PF>0.92/230VAC, PF>0.91/277VAC at full load (Please refer to "Power Factor Characteristic" curve)							
	TOTAL HARMONIC DISTORTION	Total harmonic distortion will be lower than 20% when output loading is 75% or higher							
INPUI	EFFICIENCY (Typ.)	89.5%	89.5%	88.5%	87.5%	87%			
	AC CURRENT (Typ.)	0.7A/115VAC							
	INRUSH CURRENT(max.)	COLD START 17A(twidth=110µs measured at 50% Ipeak) at 230VAC							
	LEAKAGE CURRENT	<0.5mA / 240VAC							
PROTECTION	SHORT CIRCUIT	Hiccup mode, recovers automatically after fault condition is removed.							
	WORKING TEMP.	-30 ~ +50°C (Refer to "Derating Curve")							
	WORKING HUMIDITY	20 ~ 95% RH non-condensing							
ENVIRONMENT	STORAGE TEMP., HUMIDITY	-40 ~ +80°C, 10 ~ 95% RH							
	TEMP. COEFFICIENT	±0.03%/°C (0~50°C)							
	VIBRATION	10 ~ 500Hz, 2G 12min./1cycle, period for 72min. each along X, Y, Z axes							
SAFETY & EMC	SAFETY STANDARDS	Dekra GS/ENEC EN61347-1, EN61347-2-13 listed, EN62384 approved							
	WITHSTAND VOLTAGE	I/P-O/P:3.75KVAC							
	ISOLATION RESISTANCE	I/P-O/P:100M Ohms / 500VDC / 25°C / 70% RH							
	EMC EMISSION	Compliance to EN55015, EN61000-3-2 Class C (≥50% load) ; EN61000-3-3							
	EMC IMMUNITY	Compliance to EN61000-4-2,3,4,5,6,8,11,EN61547, light industry level, criteria A							
OTHERS	MTBF	358.9K hrs min. MIL-HDBK-217F (25°C)							
	DIMENSION	79*54*33mm (L*W*H)							
	PACKING	275g; 60pcs / 17.5kg / CARTON							
CONNECTOR	PLUG	2.1ψ * 5.5ψ * 11mm, tuning fork type, center positive for stock							
	CABLE	See page 4							
NOTE	All parameters NOT specially mentioned are measured at 230VAC input, rated load and 25°C of ambient temperature. Ripple & noise are measured at 20MHz of bandwidth by using a 12" twisted pair-wire terminated with a 0.1uf & 47uf parallel capacitor. Please see "AC input voltage drop vs. output current characteristics" table. Direct connecting to LEDs is suggested, but is not suitable for using additional drivers. Constant current operation region is within 50% ~100% rated output voltage. This is the suitable operation region for LED related applications, but please reconfirm special electrical requirements for some specific system design.								

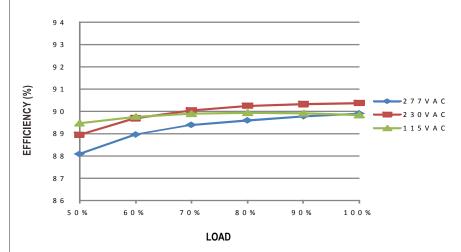






■ EFFICIENCY vs LOAD (GSC40B-350)

GSC40B series possess superior working efficiency that up to 89.5% can be reached in field applications.



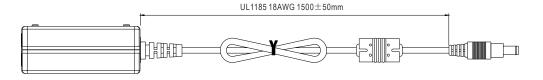
■ AC input voltage drop vs. Output current characteristics

AC input drop	10%	8%	5%	3%
Io drop	<25%	<23%	<15%	<10%

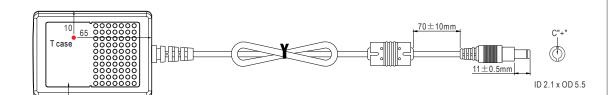
Note: Output current will return to the rated value within 80ms

■ Mechanical Specification

 ${\sf Unit:mm}$

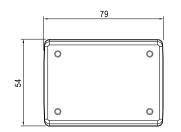


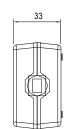




NAME PLATE

** T case: Max. Case Temperature.





■ Installation Manual

Please refer to: http://www.meanwell.com/webnet/search/InstallationSearch.html