

Rechargeable Lithium-Ion battery pack specification

Type: CL18650-29E3S1P-ST

Date of issue	Date of change	Change number	Remarks
27.07.2019	-	-	-



1. SCOPE

This specification describes the technical parameters and requirements of the rechargeable Lilon battery pack powered by Cellevia Batteries.

2. BATTERY PACK BASIC SPECIFICATION

NO	ITEM	SPECIFICATION	REMARK	
1	Туре	CL18650-29E3S1P-ST		
2	Nominal Voltage	10.95 V		
3	Rated Capacity	2750 mAh	0.55 A to 9.0 V discharge	
4	Rated Energy	30 Wh		
5	Internal Resistance	<150 mΩ	at 1kHz, typical	
6	Cell type	INR18650-29E	3 pcs	
7	Cell configuration	3S1P		
8	Dimension	Drawning (see point no. 5)		
9	Weight	148 g ± 2 g		
10	Thermistor NTC			
11	Leads	Wires, 22AWG UL1007/1569 Length: 100 : with plu		
12	Plug	Molex 43025-0200		

3. BATTERY PACK STANDARD TESTING CONDITIONS

NO	ITEM	SPECIFICATION		REMARK
1	Charging Voltage	12.6 V ± 0.1 V		
2	Discharge Cut-off Voltage	9.0 V ± 0.1 V		
3 Charging Current		Standard	1375 mA to 12.6 V, end current 55 mA	CC/CV method
3	Charging Current	Fast 2000 mA to 12.6 V, end current 55 mA		not for cycle life
4 Charging Time	Standard charge	3 hours	or 0.02C end curr.	
	Charging Time	Fast charge	2.75 hours	or 0.02C end curr.
		Continous 2000 mA		Limited by BSU
5 Discharging (Discharging Current	Non continous	3000 mA	Limited by BSU see point no. 4.2
		Charge	0 ~ +45°C	
	Temperature Range (pack surface temp.)	Discharge	-20 ~ +60°C	
	(pasit saliass tomp.)	Storage	-10 ~ +25°C	1 year



4. BATTERY SAFETY UNIT SPECIFCATION

4.1. BASIC PARAMETERS

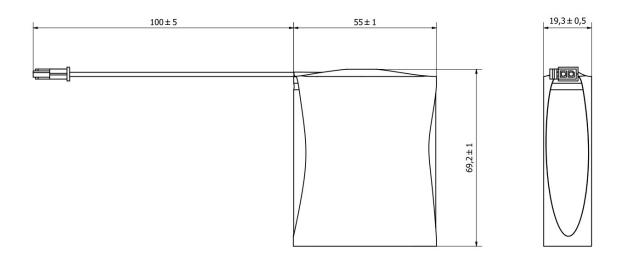
NO	ITENA		NAINI	TVDICAL	NANY	LINIT	DEMARKS
NO	ITEM		MIN	TYPICAL	MAX	UNIT	REMARKS
1 Over charge	Cut off	4.225	4.25	4.275	V/cell	0.5 – 1.5 s	
	detection voltage	Release	4.0	4.05	4.1	V/cell	
2	Over discharge	Cut off	2.9	3.0	3.1	V/cell	50 - 150ms
detection voltage	Release	3.1	3.2	3.3	V/cell		
Dia shanna Ovan	Cut-off	4.5	5.0	6.0	Α	5 – 20 ms	
3	Discharge Over current detection current	Release				-	Cut load, Auto recovery or charging activation
		Delay time	200	300	500	us	
4 Short-circuit protection	Release				-	Cut load or charging activation	
5 Temperatur	Tomporatura rango	Operating	-40		80	°C	
	Temperature range	Storage	-55		125	°C	
6	Resistance		20	40	60	mΩ	
7	Consumption current				20	uA	

4.2. ADDITIONAL PARAMETERS

NO	ITEM	PARAMETER	REMARK
1	Max. continuous current	2 A	Charge/discharge
2	Current limit	3 A	t < 5 s

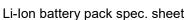
5. OUTLINE DRAWNING





6. PICTURE









7. CAUTION IN USE

To ensure proper use of the battery please read the manual carefully before using it.

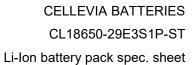
7.1. HAZARD WARNINGS

- Do not expose to, dispose of the battery in fire,
- Do not put the battery in a charger or equipment with wrong terminals connected,
- Avoid shorting the battery,
- Avoid excessive physical shock or vibration,
- Do not disassemble or deform the battery,
- Do not immerse in water.
- Do not use the battery mixed with other different make, type or model batteries
- Keep out of the reach of children

7.2. CHARGE AND DISCHARGE

- Battery must be charged in appropriate charger only,
- Never use a modified or damaged charger,
- Do not leave battery in charger over 24 hours

7.3. STORAGE





- Store the battery in a cool, dry and well-ventilated area,
- Store the battery in a 30% 50% SOC,
- The batteries shall be charged every 6 months during storage

7.4. DISPOSAL

Regulations vary for different countries. Dispose of in accordance with local Regulation.