FESTO



Push-in fittings NPQM Features

FESTO

Application



Effortless selection of the right fitting. Festo offers a secure solution for every connection. The convenient push-in fitting system includes well over 1000 types of standard and function fittings.

Applications	Fitting	Tubing	Description
Standard	QS	PEN	Suitable for a wide range of tasks and attractively priced. Flexible thanks to highly resistant
			materials, easy to install thanks to optimised bending radii. High level of abrasion resistance in
			dynamic applications.
	QS	PUN	Maximum flexibility in standard applications thanks to an extremely wide range of options for
			combining the different types.
	QS	PAN	Meets all requirements, even for standard applications with increased pressure and
			temperature ranges.
High pressures	NPQM	PAN-MF	Meets DIN standard 73378: ideal for use in mobile pneumatics. Suitable for increased
			temperature ranges combined with high pressure ranges.
	NPQH	PAN-R	Powerful in pressure ranges up to 20 bar, for example in applications with the pressure booster
			DPA.
Resistant to chemicals,	NPQP	PLN	Resistant to cleaning agents, FDA compliant and economical. Can be used instead of the
food safe and hydrolysis			combination with stainless steel fittings.
resistant	NPKA	PUN-H	Hydrolysis resistant and suitable for water applications. Combination suitable for use in clean
			rooms, FDA compliant and corrosion resistant thanks to 100% polymer construction. Very easy
			to install thanks to the "one click principle".
	NPQH	PFAN/PTFEN	For high temperatures up to 150 °C. Suitable for use in the food industry, FDA compliant and
			resistant to cleaning agents.
	NPCK	PFAN/PTFEN	Easy to clean thanks to the union nut's edge-free design. Maximum resistance to corrosion
			(CRC 4) and FDA compliant. Suitable for a wide range of media.
	CRQS	PFAN/PTFEN	Maximum resistance to corrosion (CRC 4) and to aggressive acids and lyes.
Anti-static	NPQM	PUN-CM	Anti-static tubing plus solid metal fitting: maximum protection for electrical and electronic
			components.
Flame retardant	NPQM	PUN-V0	Very safe in areas where there is a risk of fire thanks to flame-retardant properties. The tubing
			has been tested to DIN 5510-2.
Resistant to welding	NPQH	PUN-V0-C	Ideal for applications involving welding spatter. Reliable thanks to a tubing wall thickness of
spatter			2 mm for all diameters.
	QS-V0	PAN-V0	Safe even in the mediate vicinity of welding spatter thanks to the double-walled tubing with
			special fitting.

Features

FESTO

Push-in fittings product range

QSM, mini series



Technical data → Internet: qsm

Miniature push-in fittings for maximum component density in confined spaces. For pneumatic applications with a temperature range up to 80 °C and a pressure range up to 14 bar. Tubing O.D.Ø of 2, 3, 4 and 6 mm with connecting threads M3, M5, M6, M7, R½ and G½.

QS, standard series



Technical data → Internet: qs

Wide selection of push-in fittings for pneumatic applications with a temperature range up to 80 °C and a pressure range up to 14 bar. Tubing O.D. \oslash of 4, 6, 8, 10, 12, 16 and 22 mm with connecting threads R½ ... R½ and G½ ... G¾.

CRQS, stainless steel



Technical data → Internet: crqs

Stainless steel push-in fitting. High corrosion resistance (CRC4) and chemical resistance with approval for use in the food and packaging industry. For pneumatic applications with a temperature range up to 120 °C and a pressure range up to 10 bar.

Tubing O.D. \varnothing of 4, 6, 8, 10, 12 and 16 mm with connecting threads M5 and R $\frac{1}{8}$... R $\frac{1}{2}$.

QS-V0, weld spatter resistant



Technical data → Internet: qs-v0

Flame-retardant push-in fitting for use in all areas where there is a risk of fire, for example welding systems in the automotive industry and in the construction industry. For pneumatic applications with a temperature range up to 60 °C and a pressure range up to 10 bar.

Tubing O.D. \varnothing of 4, 6, 8, 10 and 12 mm with connecting threads R½ ... R½ and G½ ... G½ .

NPQH



Technical data → Internet: npqh

All metal push-in fitting made of chemically nickel-plated brass. High corrosion resistance (CRC3) and chemical resistance. For pneumatic applications with a temperature range up to 150 °C and a pressure range up to 20 bar.

Tubing O.D. \varnothing of 4, 6, 8, 10, 12 and 14 mm with connecting threads M5, M7 and G½ s... G½ .

NPQM



Technical data → Internet: npgm

Attractively priced metal push-in fitting for pneumatic applications with a temperature range up to $70\,^{\circ}\text{C}$ and a pressure range up to $16\,\text{bar}$. Tubing $0.D.\varnothing$ of $3,\,4,\,6,\,8,\,10,\,12$ and $14\,\text{mm}$ with connecting threads M5, M7 and $6\,^{1}\!/\text{s} \dots 6\,^{1}\!/\text{s} \dots$

NPQP



Technical data → Internet: npqp

Polypropylene fitting for use in applications with extreme media influences. For pneumatic applications with a temperature range up to 60 °C and a pressure range up to 10 bar. Tubing 0.D.Ø of 4, 6, 8, 10 and 12 mm with connecting threads R¹/8 ... R¹/2.

Feature

FESTO

Functional push-in fittings product range

QSK, self-sealing push-in fitting



Technical data → Internet: qsk

Push-in fitting that blocks the air flow after the tubing is disconnected. For pneumatic applications with a temperature range up to $60~^{\circ}C$ and a pressure range up to 14~bar. Tubing O.D. \oslash of 4, 6, 8, 10~and 12~mm with connecting threads M5, $R^1/8~\dots$ $R^1/2$ and $G^1/8\dots$ $G^1/2$.

QSR, rotary push-in fitting



Technical data → Internet: qsr

Push-in fitting with swivel connection, rotatable by 360°. The ball bearing enables rotating movements in the application up to max. 500 rpm. For pneumatic applications with a temperature range up to 60 °C and a pressure range up to 14 bar. Tubing 0.D.Ø of 4, 6, 8, 10 and 12 mm with connecting threads M5, R½ and G½ ... R½ and G½ ... G½.

Quick connectors product range

NPCK



Technical data → Internet: npck

Stainless steel fitting for use in areas subject to intensive cleaning. Highest level of corrosion resistance (CRC 4). For pneumatic applications with a temperature range up to 120 °C and a pressure range up to 12 bar. Tubing $0.D.\varnothing$ of 4, 6, 8 and 10 mm with connecting thread M5 and $G^{1}/8...G^{3}/8$.

Click fittings product range

NPKA



Technical data → Internet: npka

Plastic fitting for easy installation with one-hand operation. Hydrolysis resistant, FDA compliant and easy to clean. For pneumatic applications with a temperature range up to 60 °C and a pressure range up to 10 bar. Tubing 0.D. 6 mm with connecting thread G½.





General technical data	
Size	Standard
Design	Push-pull principle
Type of seal on threaded plug	Sealing ring
Nominal tightening torque [Nm]	1 ±20% at male thread M5
	3 ±20% at male thread M7
	6 ±20% at male thread G½
	7.5 ±20% at male thread G ¹ / ₄
	9 ±20% at male thread G3/8
	9 ±20% at male thread G½

Operating and environmental condition	S
Operating pressure complete [bar]	-0.95 +16
temperature range	
Operating medium	Compressed air in accordance with ISO 8573-1:2010 [7:-:-]
Note on operating/pilot medium	Operation with lubricated medium possible
Ambient temperature [°C]	-20 +70
Corrosion resistance class CRC ¹⁾	1

1) Corrosion resistance class CRC 1 to Festo standard FN 940070
Low corrosion stress. For dry indoor applications or transport and storage protection. Also applies to parts behind covers, in the non-visible interior area, and parts which are covered in the application (e.g. drive trunnions).

Materials			
Туре	NPQM	NPQM-H	NPQM-LK/LH/LFK
Housing	Nickel-plated brass		
Nut	-	Nickel-plated brass	-
Hollow bolt	-	-	Nickel-plated brass
Tubing seal	NBR		
Note on materials	RoHS-compliant		

Tube assembly/dismantling

Assembly

The prerequisite for ensuring that the inside seal is securely held and protected against damage is that the tube is cut into straight lengths and deburred.

- Insert tubing until the end stop.
 It is important to ensure that the tubing is inserted into the inside
- seal. Depending on the tolerance position of the tubing and the seal, the contact of the tubing with the seal may be wrongly interpreted as the end stop.
- Check that the tubing connector is securely held by pulling gently on the tube.

Dismantling

- The tubing can be detached easily by pressing and holding down the releasing ring. Remove the tubing carefully from the fitting.
- Before re-using the tubing, remove the damaged part by cutting it off.



When a push-in sleeve is used as a quick coupling plug, an optimum and safe connection exists only if products from the same family are used.

This means that a NPQM push-in sleeve may be used only with an NPQM push-in connector. The slot in the push-in sleeve must engage securely in the counterpart.

Push-in fittings NPQM Product range overview



Version	Туре	Connection D)1				Connection D	2	→ Page/	
		M thread	R thread	G thread	Tubing O.D.	Push-in	Tubing O.D.	Push-in	Internet	
						sleeve \varnothing		sleeve \varnothing		
Push-in fitti	ng – Male threa	d with internal	external hexa	gon					<u> </u>	
	NPQM-D	-	-	G1/8	_	-	4, 6, 8	-	9	
				G1/4			6, 8, 10, 12			
				G3/8			8, 10, 12, 14			
				G½			10, 12, 14			
_				0 / 2			10, 12, 14			
Push-in fitti	ng – Female thro	ad with extern	ıal heyagon							
~	NPQM-D	_	_	G ¹ /8	T_	Τ_	4, 6, 8	_	10	
	Q 5			070			٦, ٥, ٥			
				G ¹ / ₄			6, 8, 10	-		
				074			0, 8, 10			
Duch-in fitti	ng – Male threa	d with internal	hovagon							
r usii-iii iittii	NPQM-DK	M5	iicxagoii	-	1-	1_	4, 6	_	10	
	NFQWI-DK	INIO	_	_	_	_	4, 0	_	10	
90		M7								
		IVI /					4, 6			
Push-in con										
Push-in coni					4		4		11	
	NPQM-D	_	_	_	4		4	_	11	
(a)					6	_	6			
					8		8			
					10		10			
					12		12			
					14		14			
Push-in con	nector with pusl	1-in sleeve	Т	1				т		
	NPQM-D	_	_	-	4	-	_	6,8	11	
					6			4, 8, 10, 12,		
								14		
					8			6, 10, 12, 14	i l	
					10			12, 14		
					12			14		
	-	1		-	-					
Push-in slee	ve									
\sim	NPQM-D	-	-	-	-	4	_	4	12	
0						6		6		
						8		8	1	
						10	7	10	1	
						12	\dashv	12	-	
						14		14		
						14		14		
Push-in hull	thead connector									
r usii-iii bull	NPQM-H	I _			4	1_	T_	_	12	
	M. GMU	1		_		-			12	
ON THE					6	4				
					8	4				
					10	4				
			1	1	12					

Push-in fittings NPQM Product range overview

FESTO

1	Version	Туре	Connection					Connection D		→ Page
			M thread	R thread	G thread	Tubing O.D.	Push-in sleeve \varnothing	Tubing O.D.	Push-in sleeve Ø	Internet
е	Push-in L-fit	ting – Male thr	ead with exter	nal hexagon						
	\sim	NPQM-L	M5	T-	-	_	_	4, 6	_	13
			_		G1/8			4, 6, 8		
					G1/4			6, 8, 10, 12		
					G3/8			8, 10, 12, 14		
					G ¹ / ₂			10, 12, 14		
	Push-in L-fit	ting – Male thr		al hexagon			1	12.4	ı	14.
		NPQM-LK	M5		-	_	_	3, 4	-	14
			-		G1/8			4, 6, 8	-	
					G1/4			6, 8, 10		
					G3/8			10		
	Duch in L 64	ting – Male thr	a a d	aal bayaaan						
	Pusii-iii L-iii	NPQM-LH	M5	-	T_	_	1_	4, 6	-	15
		MI QMI-LII	_		G ¹ /8			4, 6, 8		15
				G ¹ / ₄	_		6, 8	1		
				G3/8			8, 10, 12			
					070			0, 10, 12		
	Two-way mu	ltiple distributo	or – Male threa	d with internal	hexagon					
		NPQM-LFK	_	_	G ¹ /8	_	T_	4, 6, 8	_	16
								,,,,,		
					G1/4			6, 8		
	000									
	Push-in L-co	nnector								
		NPQM-L	-	-	-	4	-	4	-	17
						6	1	6	1	
		1				8		8	1	
						0				
						10	_	10		
								10 12		
						10				
						10 12	-	12		
	Push-in L-co	nnector with pu	ush-in sleeve			10 12		12		
	Push-in L-co	nnector with pu	ush-in sleeve	-	-	10 12	 -	12	4	17
	Push-in L-co		ısh-in sleeve	-	-	10 12 14	-	12	4 6	17
	Push-in L-co		ush-in sleeve	-	-	10 12 14		12		17

Push-in fittings NPQM Product range overview



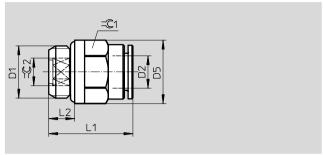
Design	Version	Туре	Connection	D1				Connection D)2	→ Page/				
			M thread	R thread	G thread	Tubing O.D.	Push-in	Tubing O.D.	Push-in	Internet				
							sleeve \varnothing		sleeve \varnothing					
T-shape	Push-in T-fit		read with exter	nal hexagon										
		NPQM-T	-	-	G1/8	_	-	4, 6, 8	-	18				
					G1/4			6, 8, 10						
					G3/8			8, 10, 12						
					G1/2			12						
	Push-in T-co						T	1.		1.2				
		NPQM-T	-	-	-	4		4	_	19				
						6		6						
						8		8						
						10	-	12						
						14	-	14						
						14		14						
	Push-in T-co	Push-in T-connector with push-in sleeve												
		NPQM-T	_	-	_	4	_	_	4	19				
						6			6	1				
						8			8					
						10			10					
Y-shape	Push-in Y-co													
		NPQM-Y	-	-	-	4	_	4	_	20				
						6		6						
						8		8						
						10		10						
						12		12						
		NPQM-Y	-	-	-	6		4	_	20				
		reducing				8	-	6						
						10		8						



Push-in fitting NPQM-D

Male thread with internal/external hexagon





Dimensions a	and ordering	data									
Connection	Nominal size	Tubing O.D.	D5 Ø	L1	L2	=© 1	=© 2	Weight/ piece	Part No.	Туре	PU ¹⁾
D1	[mm]	D2						[g]			
G thread with	sealing ring	5									
G1/8	3.0	4	13.0	16.5	5.0	9	3	6.1	558661	NPQM-D-G18-Q4-P10	10
	4.0	6	13.5	19.5	5.0	12	4	9.0	558662	NPQM-D-G18-Q6-P10	10
	6.0	8	13.0	23.5	5.0	13	6	11.4	558663	NPQM-D-G18-Q8-P10	10
G1/4	4.0	6	16.0	19.5	6.5	12	4	12.7	558664	NPQM-D-G14-Q6-P10	10
	6.0	8	16.0	21.5	6.5	14	6	13.6	558665	NPQM-D-G14-Q8-P10	10
	8.0	10	16.0	27.5	6.5	15	8	17.4	558666	NPQM-D-G14-Q10-P10	10
	8.0	12	16.0	28.5	6.5	19	8	26.2	558667	NPQM-D-G14-Q12-P10	10
G3/8	6.0	8	20.0	21.0	7.0	14	6	20.1	558668	NPQM-D-G38-Q8-P10	10
	8.0	10	20.0	25.0	7.0	16	8	22.6	558669	NPQM-D-G38-Q10-P10	10
	10.0	12	20.0	28.5	7.0	19	10	28.9	558670	NPQM-D-G38-Q12-P10	10
	10.0	14	20.0	32.0	7.0	22	10	37.5	570450	NPQM-D-G38-Q14-P10	1
G1/2	8.0	10	25.0	25.5	8.5	16	8	34.5	558671	NPQM-D-G12-Q10-P10	10
	10.0	12	25.0	26.5	8.5	19	10	36.1	558672	NPQM-D-G12-Q12-P10	10
	12.0	14	25.0	32.0	8.5	22	12	42.4	570451	NPQM-D-G12-Q14-P10	1

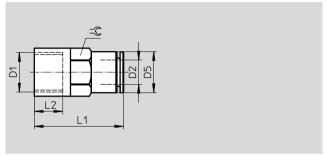
¹⁾ Packaging unit



Push-in fitting NPQM-D

Female thread with external hexagon





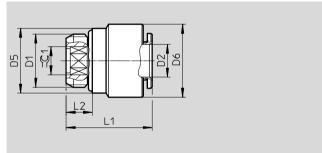
Dimensions a	nd ordering	data								
Connection	Nominal size	Tubing O.D.	D5 Ø	L1	L2	=©	Weight/ piece	Part No.	Туре	PU ¹⁾
D1	[mm]	D2					[g]			
G thread										
G1/8	3.0	4	9.0	23.5	7.5	9	10.0	558674	NPQM-D-G18F-Q4-P10	10
	5.0	6	12.0	26.0	7.5	12	15.1	558675	NPQM-D-G18F-Q6-P10	10
	7.0	8	14.0	26.0	7.5	14	17.5	558676	NPQM-D-G18F-Q8-P10	10
G1/4	5.0	6	12.0	30.0	11.0	12	18.5	558678	NPQM-D-G14F-Q6-P10	10
	7.0	8	14.0	30.0	11.0	14	20.2	558679	NPQM-D-G14F-Q8-P10	10
	9.0	10	16.0	32.0	11.0	16	24.4	558680	NPQM-D-G14F-Q10-P10	10

¹⁾ Packaging unit

Push-in fitting NPQM-DK

Male thread with internal hexagon





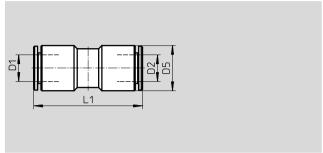
Dimensions a	nd ordering	data									
Connection	Nominal size	Tubing O.D.	D5 Ø	D6 ∅	L1	L2	=©	Weight/ piece	Part No.	Туре	PU ¹⁾
D1	[mm]	D2						[g]			
Metric thread	with sealing	ring									
M5	2.5	4	8.0	9.0	19.0	4.0	2.5	4.6	558657	NPQM-DK-M5-Q4-P10	10
	2.5	6	8.0	12.0	22.0	4.0	2.5	8.6	558658	NPQM-DK-M5-Q6-P10	10
M7	3.0	4	9.0	9.0	20.0	5.0	3.0	-	558659	NPQM-DK-M7-Q4-P10	10
	3.0	6	9.0	12.0	23.0	5.0	3.0	-	558660	NPQM-DK-M7-Q6-P10	10

¹⁾ Packaging unit

FESTO

Push-in connector NPQM-D



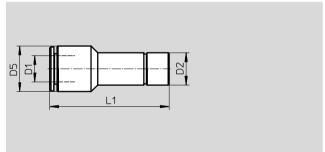


Dimensions a	and ordering	data						
Tubing O.D.	Nominal	Tubing O.D.	D5	L1	Weight/	Part No.	Туре	PU ¹⁾
	size		Ø		piece			
D1	[mm]	D2			[g]			
4	3.0	4	9.0	28.0	6.8	558760	NPQM-D-Q4-E-P10	10
6	5.0	6	12.0	33.5	15.0	558761	NPQM-D-Q6-E-P10	10
8	7.0	8	14.0	34.0	18.0	558762	NPQM-D-Q8-E-P10	10
10	9.0	10	16.0	38.5	22.5	558763	NPQM-D-Q10-E-P10	10
12	11.0	12	19.0	41.0	36.6	558764	NPQM-D-Q12-E-P10	10
14	13.0	14	22.0	47.0	47.4	570452	NPQM-D-Q14-E-P10	1

¹⁾ Packaging unit

Push-in connector NPQM-D with push-in sleeve





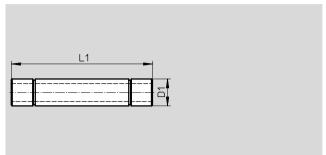
Dimensions	and ordering	; data						
Tubing O.D.	Nominal	Push-in	D5	L1	Weight/	Part No.	Туре	PU ¹⁾
	size	sleeve \varnothing	Ø		piece			
D1	[mm]	D2			[g]			
4	3.0	6	9.0	33.5	7.0	558765	NPQM-D-Q4-S6-P10	10
	3.5	8	9.0	33.5	10.0	558766	NPQM-D-Q4-S8-P10	10
6	2.5	4	12.0	35.5	10.0	558767	NPQM-D-Q6-S4-P10	10
	5.0	8	12.0	35.0	11.5	558768	NPQM-D-Q6-S8-P10	10
	5.5	10	12.0	36.5	15.5	558769	NPQM-D-Q6-S10-P10	10
	5.5	12	12.0	35.5	22.2	558770	NPQM-D-Q6-S12-P10	10
	5.0	14	14.0	37.5	25.0	570457	NPQM-D-Q6-S14-P10	1
8	4.0	6	14.0	39.5	13.5	558771	NPQM-D-Q8-S6-P10	10
	7.0	10	14.0	37.0	15.0	558772	NPQM-D-Q8-S10-P10	10
	7.0	12	14.0	39.0	23.0	558773	NPQM-D-Q8-S12-P10	10
	7.0	14	14.0	38.5	31.5	570458	NPQM-D-Q8-S14-P10	1
10	9.0	12	16.0	42.0	20.0	558774	NPQM-D-Q10-S12-P10	10
	9.0	14	16.0	42.0	29.5	570456	NPQM-D-Q10-S14-P10	1
12	11.0	14	19.0	43.0	24.0	570459	NPQM-D-Q12-S14-P10	1

¹⁾ Packaging unit



Push-in sleeve NPQM-D



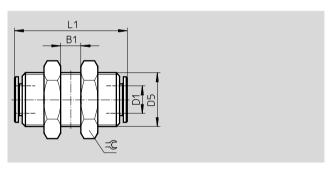


Dimensions	and ordering d	ata				
Push-in	Nominal	L1	Weight/	Part No.	Туре	PU ¹⁾
sleeve \varnothing	size		piece			
D1	[mm]		[g]			
4	2.0	35.0	2.8	558811	NPQM-D-S4-E-P10	10
6	4.0	40.0	5.5	558812	NPQM-D-S6-E-P10	10
8	6.0	42.0	7.5	558813	NPQM-D-S8-E-P10	10
10	8.0	50.0	11.0	558814	NPQM-D-S10-E-P10	10
12	10.0	53.0	14.0	558815	NPQM-D-S12-E-P10	10
14	12.0	54.0	18.5	570455	NPQM-D-S14-E-P10	1

¹⁾ Packaging unit

Push-in bulkhead connector NPQM-H





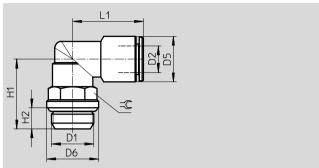
Dimensions a	nd ordering	data							
Tubing O.D.	Nominal	D5	B1	L1	=©	Weight/	Part No.	Туре	PU ¹⁾
	size					piece			
D1	[mm]					[g]			
4	3.0	M12x1	11.0	28.0	16	23.5	558806	NPQM-H-Q4-E-P10	10
6	5.0	M14x1	16.0	34.0	18	33.0	558807	NPQM-H-Q6-E-P10	10
8	7.0	M16x1	17.0	34.0	20	39.5	558808	NPQM-H-Q8-E-P10	10
10	9.0	M18x1	19.0	39.0	22	51.5	558809	NPQM-H-Q10-E-P10	10
12	11.0	M20x1	20.0	41.0	24	60.0	558810	NPQM-H-Q12-E-P10	10

¹⁾ Packaging unit

FESTO

Push-in L-fitting NPQM-L Male thread with external hexagon





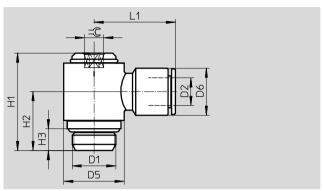
Dimensions a	and ordering	data										
Connection	Nominal	Tubing O.D.	D5	D6	H1	H2	L1	=©	Weight/	Part No.	Туре	PU ¹⁾
	size		Ø	Ø					piece			
D1	[mm]	D2							[g]			
Metric thread	with sealing	gring										
M5	3.0	4	9.0	8.0	14.0	4.0	17.5	9	8.8	558704	NPQM-L-M5-Q4-P10	10
	3.5	6	12.0	8.0	14.0	4.0	20.5	9	11.9	558705	NPQM-L-M5-Q6-P10	10
												,
G thread with	sealing ring											
G1/8	3.0	4	9.0	13.0	18.0	5.0	19.5	13	15.7	558708	NPQM-L-G18-Q4-P10	10
	5.0	6	12.0	13.0	18.0	5.0	22.0	13	18.5	558709	NPQM-L-G18-Q6-P10	10
	5.5	8	14.0	13.0	18.0	5.0	22.5	13	22.0	558710	NPQM-L-G18-Q8-P10	10
G1/4	5.0	6	12.0	16.0	21.5	6.5	22.0	13	21.8	558711	NPQM-L-G14-Q6-P10	10
	5.5	8	14.0	16.0	21.5	6.5	22.5	13	25.3	558712	NPQM-L-G14-Q8-P10	10
	8.5	10	16.0	16.0	22.0	6.5	26.0	16	34.0	558713	NPQM-L-G14-Q10-P10	10
	11.0	12	19.0	16.0	25.5	6.5	28.5	20	58.5	558714	NPQM-L-G14-Q12-P10	10
G3/8	6.0	8	14.0	20.0	25.5	7.0	23.0	16	37.7	558715	NPQM-L-G38-Q8-P10	10
	8.5	10	16.0	20.0	25.5	7.0	26.0	16	39.2	558716	NPQM-L-G38-Q10-P10	10
	11.0	12	19.0	20.0	26.0	7.0	28.5	20	56.1	558717	NPQM-L-G38-Q12-P10	10
	12.0	14	22.0	20.0	26.0	7.0	31.0	20	61.6	570460	NPQM-L-G38-Q14-P10	1
G1/2	8.5	10	16.0	25.0	27.5	8.5	26.0	16	43.2	558718	NPQM-L-G12-Q10-P10	10
	11.0	12	19.0	25.0	30.5	8.5	28.5	20	65.1	558719	NPQM-L-G12-Q12-P10	10
	12.0	14	22.0	25.0	30.5	8.5	31.0	20	69.9	570461	NPQM-L-G12-Q14-P10	1

¹⁾ Packaging unit

FESTO

Push-in L-fitting NPQM-LK Male thread with internal hexagon





Dimensions	and ordering	data											
Connection D1	Nominal size [mm]	Tubing O.D. D2	D5 Ø	D6 Ø	H1	H2	Н3	L1	¥	Weight/ piece [g]	Part No.	Туре	PU ¹⁾
Metric threa	d with sealing	g ring											
M5	2.0	3	10.0	7.0	19.0	11.0	4.0	15.0	3	8.1	558816	NPQM-LK-M5-Q3-P10	10
	2.0	4	10.0	9.0	19.0	11.0	4.0	18.5	3	10.1	558817	NPQM-LK-M5-Q4-P10	10
	h sealing ring			T		Τ .	Τ .			T			
G1/8	4.0	4	14.0	9.0	25.5	15.0	5.0	20.5	4	22.2	558818	NPQM-LK-G18-Q4-P10	10
	4.0	6	14.0	12.0	25.5	15.0	5.0	22.5	4	24.4	558819	NPQM-LK-G18-Q6-P10	10
	4.0	8	14.0	14.0	25.5	15.0	5.0	23.5	4	25.7	558820	NPQM-LK-G18-Q8-P10	10
G1/4	5.5	6	18.0	12.0	29.0	17.5	6.5	24.0	5	39.3	558821	NPQM-LK-G14-Q6-P10	10
	5.5	8	18.0	14.0	29.0	17.5	6.5	24.5	5	39.1	558822	NPQM-LK-G14-Q8-P10	10
	5.5	10	18.0	16.0	29.0	17.5	6.5	27.0	5	43.6	558823	NPQM-LK-G14-Q10-P10	10
G3/8	7.0	10	22.0	16.0	32.5	19.5	7.0	29.0	6	62.2	558825	NPQM-LK-G38-Q10-P10	10

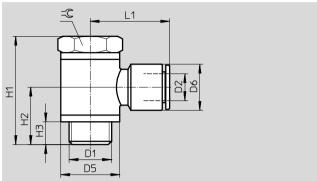
¹⁾ Packaging unit



Push-in L-fitting NPQM-LH

Male thread with external hexagon





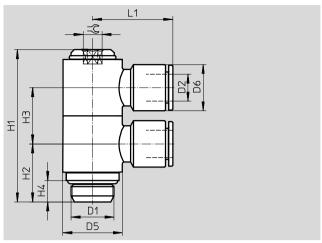
Dimensions a	and ordering	; data											
Connection	Nominal	Tubing O.D.	D5	D6	H1	H2	Н3	L1	=©	Weight/	Part No.	Туре	PU ¹⁾
	size		Ø	Ø						piece			
D1	[mm]	D2								[g]			
Metric thread	with sealing	g ring											
M5	3.0	4	10.0	9.0	18.5	10.0	4.0	18.5	8	-	558827	NPQM-LH-M5-Q4-P10	10
	3.5	6	10.0	12.0	18.5	10.0	4.0	21.5	8	-	558828	NPQM-LH-M5-Q6-P10	10
G thread with	sealing ring	5											
G1/8	3.0	4	14.0	9.0	27.0	14.0	5.0	20.5	14	-	558829	NPQM-LH-G18-Q4-P10	10
	5.0	6	14.0	12.0	27.0	14.0	5.0	22.5	14	-	558830	NPQM-LH-G18-Q6-P10	10
	6.5	8	14.0	14.0	27.0	14.0	5.0	23.5	14	-	558831	NPQM-LH-G18-Q8-P10	10
G1/4	5.0	6	18.0	12.0	31.5	16.5	6.5	24.0	17	-	558832	NPQM-LH-G14-Q6-P10	10
	6.5	8	18.0	14.0	31.5	16.5	6.5	24.5	17	-	558833	NPQM-LH-G14-Q8-P10	10
G3/8	7.0	8	22.0	14.0	36.0	18.5	7.0	26.5	20	-	558834	NPQM-LH-G38-Q8-P10	10
	8.5	10	22.0	16.0	36.0	18.5	7.0	29.0	20	-	558835	NPQM-LH-G38-Q10-P10	10
	10.5	12	22.0	19.0	36.0	18.5	7.0	29.5	20	-	558836	NPQM-LH-G38-Q12-P10	10

¹⁾ Packaging unit

FESTO

Multiple distributor NPQM-LFK Male thread with internal hexagon





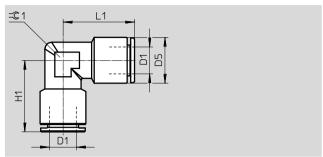
Dimensions a	nd ordering	data												
Connection	Nominal	Tubing O.D.	D5	D6	H1	H2	Н3	H4	L1	=©	Weight/	Part No.	Туре	PU ¹⁾
	size		Ø	Ø							piece			
D1	[mm]	D2									[g]			
G1/8	4.0	4	14.0	9.0	40.5	15.0	15.0	5.0	20.5	4	40.0	558837	NPQM-LFK-G18-Q4-P10	10
	4.0	6	14.0	12.0	40.5	15.0	15.0	5.0	22.5	4	46.0	558838	NPQM-LFK-G18-Q6-P10	10
	4.0	8	14.0	14.0	40.5	15.0	15.0	5.0	23.5	4	50.0	558839	NPQM-LFK-G18-Q8-P10	10
G1/4	5.5	6	18.0	12.0	46.0	17.5	17.0	6.5	24.0	5	69.5	558840	NPQM-LFK-G14-Q6-P10	10
	5.5	8	18.0	14.0	46.0	17.5	17.0	6.5	24.5	5	69.5	558841	NPQM-LFK-G14-Q8-P10	10

¹⁾ Packaging unit

FESTO

Push-in L-connector NPQM-L



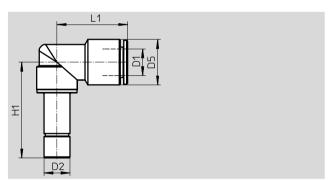


Dimensions a	and ordering	data							
Tubing O.D.	Nominal	D5	H1	L1	=© 1	Weight/	Part No.	Type	PU ¹⁾
	size	Ø				piece			
D1	[mm]					[g]			
4	3.0	9.0	17.5	17.5	8	9.0	558776	NPQM-L-Q4-E-P10	10
6	5.0	12.0	20.5	20.5	10	16.5	558777	NPQM-L-Q6-E-P10	10
8	7.0	14.0	22.5	22.5	12	22.0	558778	NPQM-L-Q8-E-P10	10
10	9.0	16.0	25.0	25.0	14	29.5	558779	NPQM-L-Q10-E-P10	10
12	11.0	19.0	26.5	26.5	18	48.5	558780	NPQM-L-Q12-E-P10	10
14	12.0	22.0	31.5	31.5	18	58.0	570453	NPQM-L-Q14-E-P10	1

¹⁾ Packaging unit

Push-in L-connector NPQM-L with push-in sleeve





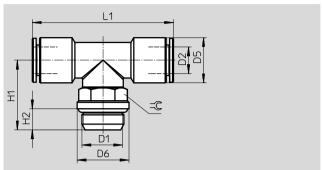
Dimensions a	ınd ordering	data							
Tubing O.D.	Nominal	Push-in	D5	H1	L1	Weight/	Part No.	Туре	PU ¹⁾
	size	sleeve \varnothing	Ø			piece			
D1	[mm]	D2				[g]			
4	3.0	4	9.0	25.5	19.5	14.0	558781	NPQM-L-Q4-S4-P10	10
6	5.0	6	12.0	29.5	22.0	17.0	558782	NPQM-L-Q6-S6-P10	10
8	5.5	8	14.0	29.5	22.5	20.5	558783	NPQM-L-Q8-S8-P10	10
10	8.5	10	16.0	33.5	26.0	30.0	558784	NPQM-L-Q10-S10-P10	10

¹⁾ Packaging unit



Push-in T-fitting NPQM-T Male thread with external hexagon





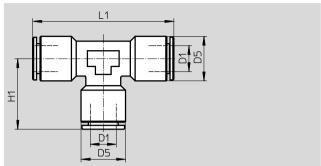
Dimensions	and ordering	data										
Connection	Nominal	Tubing O.D.	D5	D6	H1	H2	L1	=©	Weight/	Part No.	Туре	PU ¹⁾
	size		Ø	Ø					piece			
D1	[mm]	D2							[g]			
G thread with	n sealing ring											
G1/8	3.0	4	9.0	13.0	18.0	5.0	39.0	13	20.2	558736	NPQM-T-G18-Q4-P10	10
	5.0	6	12.0	13.0	18.0	5.0	44.0	13	25.2	558737	NPQM-T-G18-Q6-P10	10
	5.5	8	14.0	13.0	18.0	5.0	45.0	13	30.7	558738	NPQM-T-G18-Q8-P10	10
G1/4	5.0	6	12.0	16.0	21.5	6.5	44.0	13	29.1	558739	NPQM-T-G14-Q6-P10	10
	5.5	8	14.0	16.0	21.5	6.5	45.0	13	33.6	558740	NPQM-T-G14-Q8-P10	10
	8.5	10	16.0	16.0	22.0	6.5	52.0	16	44.4	558741	NPQM-T-G14-Q10-P10	10
G3/8	6.0	8	14.0	20.0	25.5	7.0	46.0	16	46.4	558743	NPQM-T-G38-Q8-P10	10
	8.5	10	16.0	20.0	25.5	7.0	52.0	16	49.7	558744	NPQM-T-G38-Q10-P10	10
	11.0	12	19.0	20.0	26.0	7.0	57.0	20	75.3	558745	NPQM-T-G38-Q12-P10	10
G1/2	11.0	12	19.0	25.0	30.5	8.5	57.0	20	82.0	558747	NPQM-T-G12-Q12-P10	10

¹⁾ Packaging unit



Push-in T-connector NPQM-T



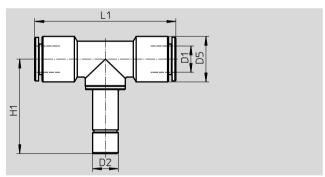


Dimensions a	and ordering	data						
Tubing O.D.	Nominal	D5	H1	L1	Weight/	Part No.	Туре	PU ¹⁾
	size	Ø			piece			
D1	[mm]				[g]			
4	3.0	9.0	17.5	35.0	12.5	558786	NPQM-T-Q4-E-P10	10
6	5.0	12.0	20.0	40.0	22.5	558787	NPQM-T-Q6-E-P10	10
8	7.0	14.0	21.0	42.0	28.4	558788	NPQM-T-Q8-E-P10	10
10	9.0	16.0	24.5	49.0	39.2	558789	NPQM-T-Q10-E-P10	10
12	11.0	19.0	26.0	52.0	61.3	558790	NPQM-T-Q12-E-P10	10
14	12.0	22.0	30.5	61.0	77.1	570454	NPQM-T-Q14-E-P10	1

¹⁾ Packaging unit

Push-in T-connector NPQM-T with push-in sleeve





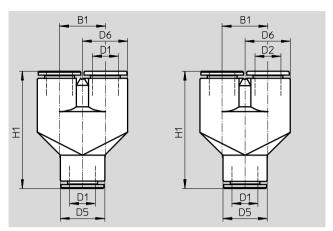
Dimensions a	nd ordering	data							
Tubing O.D.	Nominal	Push-in	D5	H1	L1	Weight/	Part No.	Туре	PU ¹⁾
	size	sleeve \varnothing	Ø			piece			
D1	[mm]	D2				[g]			
4	3.0	4	9.0	25.5	39.0	18.5	558791	NPQM-T-Q4-S4-P10	10
6	5.0	6	12.0	29.5	44.0	24.5	558792	NPQM-T-Q6-S6-P10	10
O	5.0	U	12.0	27.5	44.0	24.5	330132	NFQW-1-Q0-30-F10	10
8	5.5	8	14.0	29.5	45.0	29.0	558793	NPQM-T-Q8-S8-P10	10

¹⁾ Packaging unit

FESTO

Push-in Y-connector NPQM-Y





Dimensions a	ınd ordering	; data								
Tubing O.D.	Nominal size [mm]	Tubing O.D.	D5 ∅	D6 ∅	B1	H1	Weight/ piece [g]	Part No.	Туре	PU ¹⁾
4	3.5	-	9.0	9.25	9.5	29.5	13.5	558798	NPQM-Y-Q4-E-P10	10
6	5.5	_	12.0	12.25	12.5	36.0	32.0	558799	NPQM-Y-Q6-E-P10	10
8	7.5	_	14.0	14.25	14.5	37.5	42.5	558800	NPQM-Y-Q8-E-P10	10
10	9.5	_	16.0	16.25	16.5	44.5	-	558801	NPQM-Y-Q10-E-P10	10
12	11.5	_	19.0	19.25	19.5	49.0	-	558802	NPQM-Y-Q12-E-P10	10
Reducing										
U	2.5	Ι,	12.0	42.25	12.5	26.0		FF0003	NDOM V OC OC DAG	10
6	3.5	4	12.0	12.25	12.5	36.0	-	558803	NPQM-Y-Q6-Q4-P10	10
8	5.5	6	14.0	14.25	14.5	38.5	-	558804	NPQM-Y-Q8-Q6-P10	10
10	7.5	8	16.0	16.25	16.5	44.0	-	558805	NPQM-Y-Q10-Q8-P10	10

¹⁾ Packaging unit