

Overview

The CT series low-alternating current sensors can be used to detect very low current levels and for overcurrent protection in electronic appliances.

Applications

Typical applications include overcurrent detection in microcontroller-based equipment, refrigerators, air conditioners, inductive heating, servo motors, inverters, UPSs and SMPS.

Benefits

- High sensitivity
- High-performance
- Compact and lightweight
- · Mountable on printed circuit boards
- RoHS compliant



CT-05 Type



CT-06 Type



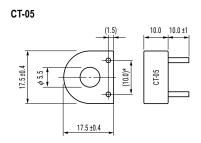
СТ-07 Туре

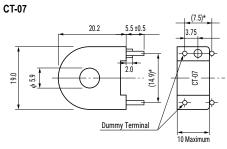


Ordering Information

CT-	06-	50
Series	Shape Classification	Number of Turns
СТ	05 06 07	Blank (CT-05 only) = 500 turns 50 = 500 turns 75 = 750 turns 100 = 1,000 turns

Dimensions in mm



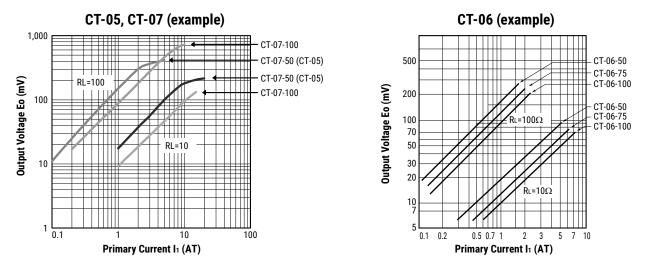


CT-06			
	22.4	L1	(7.1 Maximum)
18.0 0.1			<u> </u>

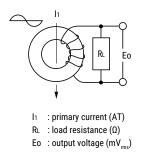
Part Number	L1 (±5)	L2 (±2)
CT-06-50	54.0	
CT-06-75	56.0	4.0
CT-06-100	85.0	5.0



AC Output Characteristics



Measuring Circuit



Environmental Compliance

All CT sensors are RoHS compliant.





Specifications

ltem	Performance Characteristics
Hole Diameter	5.5 – 6.0 mm
Turns	500 - 1,000
Operating Temperature Range	-20°C to +80°C
Storage Temperature Range	-5°C to +40°C

Table 1 – Ratings & Part Number Reference

Part Number	Hole Diameter (mm)	Turns	Core	Lead Wires	Material	Weight (g)
CT-05	Φ 5.5	500	Permalloy	Φ 0.6 mm pin connectors	Phenolic resin case, epoxy-filled	4.4
CT-06-50	Φ 6.0	500	Permalloy	Polyethylene sheath • 0.5 mm single wire	Phenolic resin case, silicon-filled	4.5
CT-06-75	Φ 6.0	750	Permalloy	Polyethylene sheath • 0.5 mm single wire	Phenolic resin case, silicon-filled	4.8
CT-06-100	Φ 6.0	1,000	Permalloy	Polyethylene sheath • 0.5 mm single wire	Phenolic resin case, silicon-filled	5.0
CT-07-50	Φ 5.9	500	Permalloy	Φ 0.8 mm pin connectors	Phenolic resin case, epoxy-filled	5.4
CT-07-100	Φ 5.9	1,000	Permalloy	Φ 0.8 mm pin connectors	Phenolic resin case, epoxy-filled	5.6

Soldering Process

CT-05 & CT-07 Type

Flow Soldering	Preheating temperature	90 – 150°C	
	Preheating time	within 90 seconds	
	Heating temperature	260°C	
	Heating time	within 5 seconds	
Iron Soldering	Temperature of tip	350°C or lower	
	Worktime	within 3 seconds	

СТ-06 Туре

Iron Soldering	Temperature of tip	350°C or lower
	Worktime	within 3 seconds

Packaging

Туре	Packaging Type	Pieces Per Box
CT-05		1,200
CT-06	Tray	560
CT-07		1,200



Handling Precautions

Precautions for Product Storage

Current sensors should be stored in normal working environments. While the sensors are quite robust in other environments, exposure to high temperatures, high humidity, corrosive atmospheres, and long-term storage degrade solderability.

KEMET recommends that maximum storage temperature not exceed 40°C and maximum storage humidity not exceed 70% relative humidity. Atmospheres should be free of chlorine and sulfur-bearing compounds. Temperature fluctuations should be minimized to avoid condensation on the parts. Avoid storage near strong magnetic fields, as they can magnetize the product and cause its characteristics to change.

For optimized solderability, the stock of current sensors should be used within 12 months of receipt.

Before Using Low Alternating Current Sensors

- Do NOT drop or apply any other mechanical stress, as such stresses may change performance characteristics.
- Conduct a preliminary study when heating by current conduction (required).
- Do NOT use the low alternating current sensors opened between secondary output terminals. Heat build-up in the magnetic core may occur, resulting in damage to the parts by coil melting.

Export Control

For customers in Japan

For products that are controlled items subject to the "Foreign Exchange and Foreign Trade Law" of Japan, the export license specified by the law is required for export.

For customers outside Japan

Sensors should not be used or sold for use in the development, production, stockpiling or utilization of any conventional weapons or mass-destructive weapons (nuclear weapons, chemical or biological weapons, or missiles), or any other weapons.



KEMET Electronics Corporation Sales Offices

For a complete list of our global sales offices, please visit www.kemet.com/sales.

Disclaimer

All product specifications, statements, information and data (collectively, the "Information") in this datasheet are subject to change. The customer is responsible for checking and verifying the extent to which the Information contained in this publication is applicable to an order at the time the order is placed. All Information given herein is believed to be accurate and reliable, but it is presented without guarantee, warranty, or responsibility of any kind, expressed or implied.

Statements of suitability for certain applications are based on KEMET Electronics Corporation's ("KEMET") knowledge of typical operating conditions for such applications, but are not intended to constitute – and KEMET specifically disclaims – any warranty concerning suitability for a specific customer application or use. The Information is intended for use only by customers who have the requisite experience and capability to determine the correct products for their application. Any technical advice inferred from this Information or otherwise provided by KEMET with reference to the use of KEMET's products is given gratis, and KEMET assumes no obligation or liability for the advice given or results obtained.

Although KEMET designs and manufactures its products to the most stringent quality and safety standards, given the current state of the art, isolated component failures may still occur. Accordingly, customer applications which require a high degree of reliability or safety should employ suitable designs or other safeguards (such as installation of protective circuitry or redundancies) in order to ensure that the failure of an electrical component does not result in a risk of personal injury or property damage.

Although all product-related warnings, cautions and notes must be observed, the customer should not assume that all safety measures are indicted or that other measures may not be required.

KEMET is a registered trademark of KEMET Electronics Corporation.

6