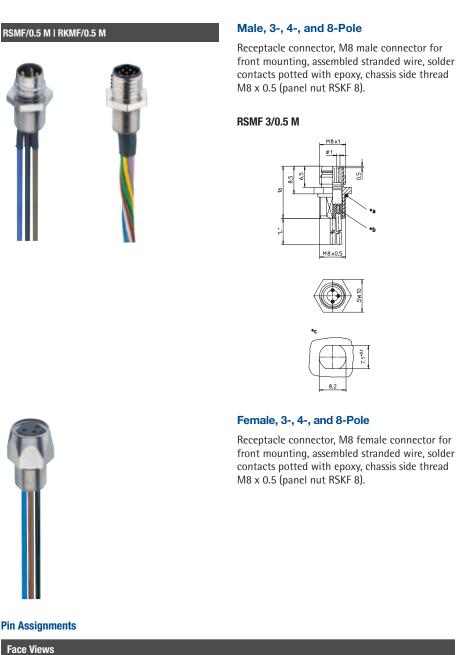



### M8-Receptacle Connectors In Accordance With IEC 61076-2-104







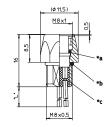




\*a O-ring enclosed separately \*b solder contacts potted with epoxy \*c cut out "L" 0.5 m





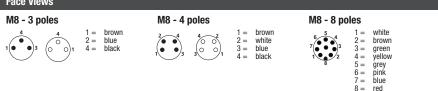






\*a O-Ring \*b O-ring enclosed separately \*c solder contacts potted with epoxy \*d cut out "L"0,5 m

## **Pin Assignments**





# M8-Receptacle Connectors In Accordance With IEC 61076-2-104

RSMF/0.5 M | RKMF/0.5 M

### **Technical Data**

#### Environmental

Degree of protection Operating temperature range	IP 67 / NEMA 6P -25°C (-13°F) / +80°C (+176°F)	
Mechanical		
Housing / Molded body	CuZn, nickel-plated	
Insert	PA	

Contact	CuZn, pre-nickeled and 0.8 microns gold-plated
0-ring	FKM
Electrical	
Contact resistance	$RSMF: \le 5 \ m\Omega$
Nominal current at 40°C	RSMF 8: 1 A
	RSMF: 4 A
Nominal voltage	60 V
	RSMF 8: 32 V
Test voltage	1.5 kV eff. / 60 s
	RSMF 8: 0.8 kV eff. / 60 s
Insulation resistance	$> 10^9 \Omega$
Pollution degree	3

Part Number		Pins	Characteristics
RSMF 3/0,5 M	RKMF 3/0,5 M	3	
RSMF 4/0,5 M	RKMF 4/0,5 M	4	
RSMF 8/0,5 M		8	