CLIFF COMBI-JACK COMBINED JACK / XLR IN ONE BODY



The hybrid Jack / XLR offers space saving opportunities in designs where jacks and XLR may be not used simultaneously, or where space available is inadequate to use separate components. **FEATURES:**

• Panel mounting by self tap screws.

- XLR with retention spring.
- Optional push latch for all models.
- Optional grounding switch on XLR.
- Optional mono unswitched jack.
- Optional stereo unswitched jack.
- Optional stereo switched jack.
- Optional horizontal PCB mounting.
- Optional vertical PCB mounting.
- Optional solder tag wiring.
- UL94 Approved materials.

SPECIFICATION - XLR

Insertion force : $0.3 \sim 4.0$ kgf Contact Resistance: Initial: Max $30m\Omega$

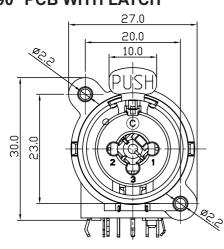
SPECIFICATION - JACK SOCKET

Insertion force : $0.3 \sim 3.0$ kgf Contact Resistance: Initial: Max $30m\Omega$

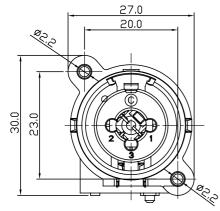
Cliff Electronic Components, Ltd. 76 Holmethorpe Avenue, Holmethorpe Ind. Est. Redhill, Surrey RH1 2PF. England Tel: +44 (0) 1737 771375 Fax: +44 (0) 1737 766012 Email: sales@cliffuk.co.uk



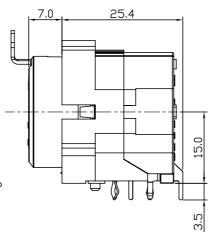
GENERAL DIMENSIONS 90° PCB WITH LATCH



SOLDER TAG TYPE



VERTICAL PCB WITH LATCH

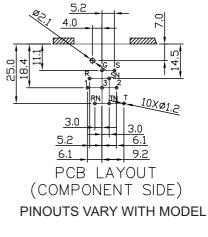


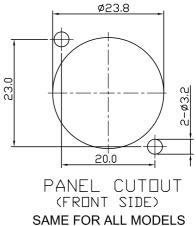
24.0

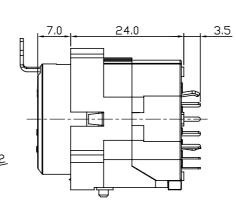
4.5

I-C

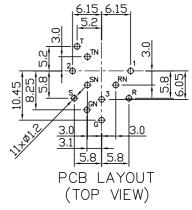
7.0



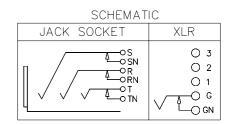








VARIANTS	STEREO JACK	STEREO JACK
	UNSCREENED	SCREENED
90" PCB		
WITHOUT XLR GROUND SCREEN	FC2410	FC2420
WITH XLR GROUND SCREEN		FC2430
VERTICAL PCB		
WITHOUT XLR GROUND SCREEN	FC2440	FC2450
WITH XLR GROUND SCREEN		FC2460
SOLDER TAGS		
WITHOUT XLR GROUND SCREEN	FC2470	FC2480
WITH XLR GROUND SCREEN		FC2490



PINOUTS VARY WITH MODEL

For Push latch version - Add L to P/No. e.g. FC2410L

For further information, contact sales@cliffuk.co.uk