

T-1 (3mm) BI-LEVEL LED INDICATOR

Part Number: L-710A8FG/1G1ID GREEN HIGH EFFICIENCY RED

Features

- •PRE-TRIMMED LEADS FOR PC MOUNTING.
- •I.C. COMPATIBLE.
- •BLACK CASE ENHANCES CONTRAST RATIO.
- •WIDE VIEWING ANGLE.
- •HIGH RELIABILITY LIFE MEASURED IN YEARS.
- •UL RATING: 94V-0.
- •HOUSING MATERIAL: TYPE 66 NYLON.
- •RoHS COMPLIANT.

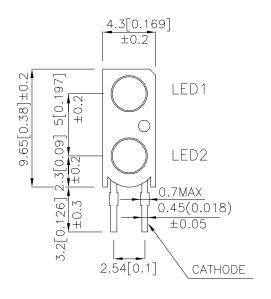
Description

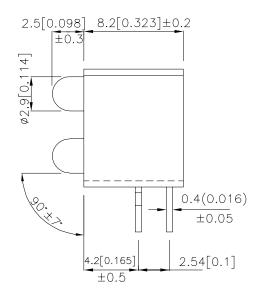
The Green source color devices are made with Gallium Phosphide Green Light Emitting Diode.

The High Efficiency Red source color devices are made with Gallium Arsenide Phosphide on Gallium Phosphide Orange Light Emitting Diode.

Package Dimensions

LED 1: L-710A8GD(GREEN)LED 2: L-710A8ID(RED)





Notes:

- 1. All dimensions are in millimeters (inches).
- 2. Tolerance is ±0.25(0.01") unless otherwise noted.

 3. Lead spacing is measured where leads emerge from the package.
- 4. Specifications are subject to change without notice.





SPEC NO: DSAG0944 **REV NO: V.3** DATE: MAY/16/2007 PAGE: 1 OF 4 APPROVED: WYNEC CHECKED: Allen Liu DRAWN: W.J.HUA

Kingbright

Selection Guide

Part No.	Dice	Lens Type	Iv (mcd) [2] @ 10mA		Viewing Angle [1]
			Min.	Тур.	201/2
L-710A8FG/1G1ID	GREEN (GaP)	GREEN DIFFUSED	8	20	40°
L-7 TUAOFG/TGTID	HIGH EFFICIENCY RED (GaAsP/GaP)	RED DIFFUSED	12	25	40°

Notes

- 1. θ 1/2 is the angle from optical centerline where the luminous intensity is 1/2 the optical centerline value.
- 2. Luminous Intensity / Luminous Flux: +/-15%.

Electrical / Optical Characteristics at Ta=25°C

				,		
Symbol	Parameter	Device	Тур.	Max.	Units	Test Conditions
λpeak	Peak Wavelength	Green High Efficiency Red	565 627		nm	Ir=10mA
λD [1]	Dominant Wavelength	Green High Efficiency Red	568 625		nm	Ir=10mA
Δλ1/2	Spectral Line Half-width	Green High Efficiency Red	30 45		nm	IF=10mA
С	Capacitance	Green High Efficiency Red	15 15		pF	VF=0V;f=1MHz
VF [2]	Forward Voltage	Green High Efficiency Red	2.0 1.9	2.5 2.5	V	Ir=10mA
lr	Reverse Current	Green High Efficiency Red		10 10	uA	VR = 5V

Notes:

- 1. Wavelength: +/-1nm.
- 2. Forward Voltage: +/-0.1V.

Absolute Maximum Ratings at Ta=25°C

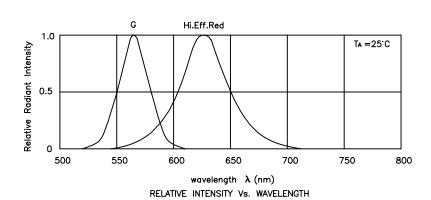
Parameter	Green	High Efficiency Red	Units		
Power dissipation	62.5	75	mW		
DC Forward Current	25	30	mA		
Peak Forward Current [1]	140	160	mA		
Reverse Voltage	5	5	V		
Operating/storage Temperature	-40°C To +85°C				
Lead Solder Temperature [2]	260°C For 3 Seconds				
Lead Solder Temperature [3]	260°C For 5 Seconds				

Notes

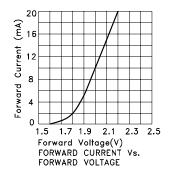
- 1. 1/10 Duty Cycle, 0.1ms Pulse Width.
- 2. 2mm below package base.
- 3. 5mm below package base.

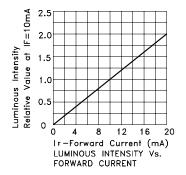
SPEC NO: DSAG0944 REV NO: V.3 DATE: MAY/16/2007 PAGE: 2 OF 4
APPROVED: WYNEC CHECKED: Allen Liu DRAWN: W.J.HUA

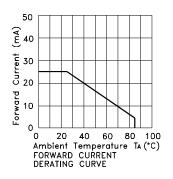
Kingbright

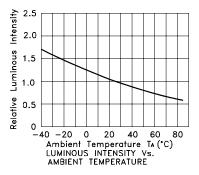


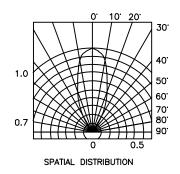
L-710A8FG/1G1ID Green







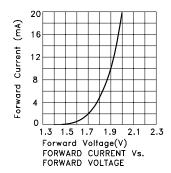


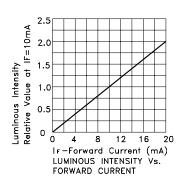


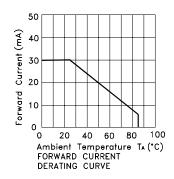
SPEC NO: DSAG0944 REV NO: V.3 DATE: MAY/16/2007 PAGE: 3 OF 4
APPROVED: WYNEC CHECKED: Allen Liu DRAWN: W.J.HUA

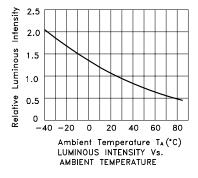
Kingbright

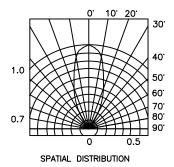
High Efficiency Red











SPEC NO: DSAG0944 REV NO: V.3 DATE: MAY/16/2007 PAGE: 4 OF 4
APPROVED: WYNEC CHECKED: Allen Liu DRAWN: W.J.HUA