# Kingbright

### T-1 3/4 (5mm) BI-COLOR RIGHT ANGLE LED INDICATOR

L-59BL/1EGW

HIGH EFFICIENCY RED GREEN

#### Features

- PRE-TRIMMED LEADS FOR PC BOARD MOUNTING.
- 3 LEADS WITH COMMON CATHODE LEAD.
- I.C. COMPATIBLE.
- BLACK CASE ENHANCES CONTRAST RATIO.
- WIDE VIEWING ANGLE.
- HIGH RELIABILITY LIFE MEASURED IN YEARS.
- UL RATING : 94V-0.
- HOUSING MATERIAL: TYPE 66 NYLON.

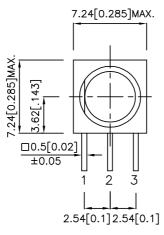
•RoHS COMPLIANT.

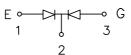
#### Description

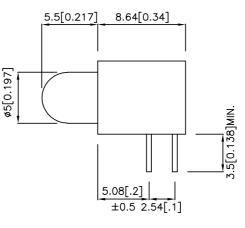
The High Efficiency Red source color devices are made With Gallium Arsenide Phosphide on Gallium Phosphide Orange Light Emitting Diode.

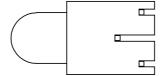
The Green source color devices are made with Gallium Phosphide Green Light Emitting Diode.

#### Package Dimensions









Notes:

- 1. All dimensions are in millimeters (inches).
- 2. Tolerance is  $\pm 0.25(0.01")$  unless otherwise noted.
- 3. Lead spacing is measured where the leads emerge from the package.

4. Specifications are subject to change without notice.

REV NO: V.8 CHECKED: Allen Liu DATE: MAR/25/2005 DRAWN: X.Y.XIA PAGE: 1 OF 3

## Kingbright

Selection Guide								
Part No.	Dice	Lens Type	lv (mcd) @ 20mA		Viewing Angle			
			Min.	Тур.	2 0 1/2			
L-59BL/1EGW	HIGH EFFICIENCY RED (GaAsP/GaP)	WHITE DIFFUSED	18	60	60°			
	GREEN (GaP)	WHITE DIFFUSED	18	50				

Note:

1.01/2 is the angle from optical centerline where the luminous intensity is 1/2 the optical centerline value.

### Electrical / Optical Characteristics at TA=25°C

Symbol	Parameter	Device	Тур.	Max.	Units	Test Conditions
λpeak	Peak Wavelength	High Efficiency Red Green	627 565		nm	I <sub>F</sub> =20mA
λD	Dominant Wavelength	High Efficiency Red Green	625 568		nm	I <sub>F</sub> =20mA
Δλ1/2	Spectral Line Half-width	High Efficiency Red Green	45 30		nm	I <sub>F</sub> =20mA
С	Capacitance	High Efficiency Red Green	15 15		pF	V <sub>F</sub> =0V;f=1MHz
V <sub>F</sub>	Forward Voltage	High Efficiency Red Green	2.0 2.2	2.5 2.5	V	I <sub>F</sub> =20mA
lr	Reverse Current	All		10	uA	Vr = 5V

### Absolute Maximum Ratings at TA=25°C

Parameter	High Efficiency Red	Green	Units		
Power dissipation	105	105	mW		
DC Forward Current	30	25	mA		
Peak Forward Current [1]	160	140	mA		
Reverse Voltage	5	V			
Operating/storage Temperature	-40°C To +85°C				
Lead Solder Temperature [2]	260°C For 3 Seconds				
Lead Solder Temperature [3]	260°C For 5 Seconds				

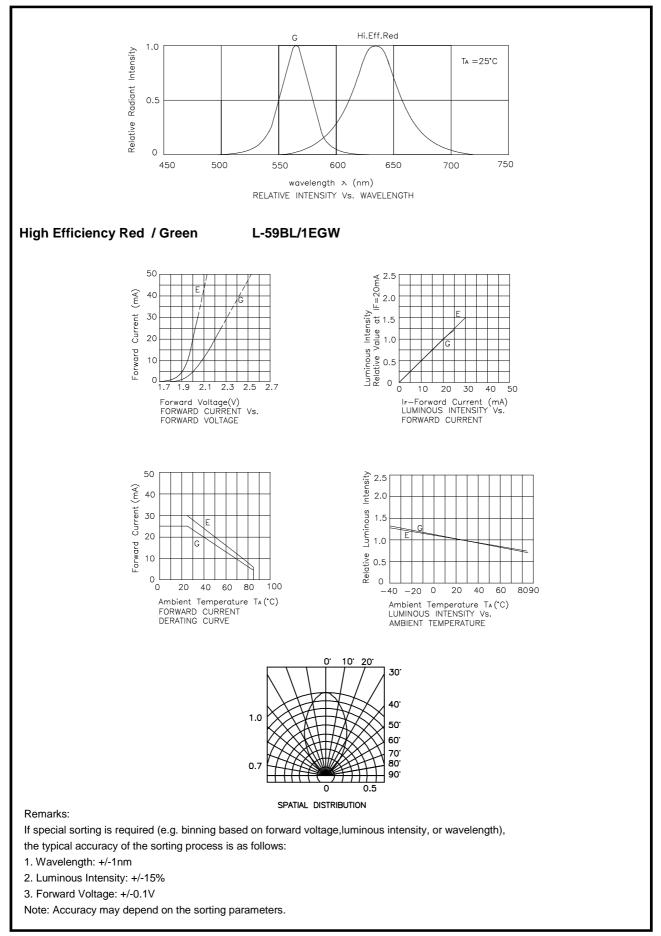
Notes:

1. 1/10 Duty Cycle, 0.1ms Pulse Width.

2. 2mm below package base.

3. 5mm below package base.

# Kingbright



REV NO: V.8 CHECKED: Allen Liu DATE: MAR/25/2005 DRAWN: X.Y.XIA