RTI-01 TRANSLATOR IR/EXTA FREE

MANUAL INSTRUCTION

Za/el



DESCRIPTION

RTI-01 device connected directly to 230 V~ socket is used to control radio devices by means of a standard IR remote control. After a suitable push-button programming procedure is finished the device changes the signal from IR remote control to radio signal - in this way it allows to control any receiver of EXTA FREE system.

FEATURES

- possibility to control EXTA FREE receivers by means of IR remote control,
- cooperation with many coding systems of IR remote controls,
- possibility to programme 31 push-buttons of IR remote controls,
- energy-saving device used to constant operation,
- low power consumption,
- possibility of simultaneous switching on/ switching off any number of EXTA FREE system receivers,
- possibility of increasing operation range by means of RTN-01 retransmitter.



The device is designed for single-phase installation and must be installed in accordance with standards valid in a particular country. The device should be connected according to the details included in this operat-

ing manual. Installation, connection and control should be carried out by a qualified electrician staff, who act in accordance with the service manual and the device functions.

In case of casing dismantling an electric shock may occur, and the guarantee is lost then. Before installation make sure the connection cables are not under voltage. The cruciform head screwdriver 3,5 mm should be used to instal the device. Improper transport, storage, and use of the device influence its wrong functioning. It is not advisable to instal the device in the following cases: if any device part is missing or the device is damaged or deformed. In case of improper functioning of the device contact the producer.



The symbol means selective collecting of electrical and electronic equipment. It is forbidden to put the used equipment together with other waste

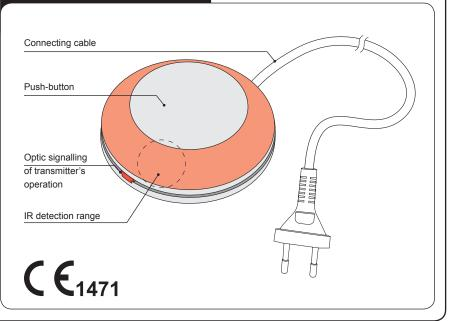
ZAMEL Sp. z o.o.

ul. Zielona 27, 43-200 Pszczyna, Poland tel. +48 (32) 210 46 65, fax +48 (32) 210 80 04 www.zamelcet.com, e-mail: marketing@zamel.pl

TECHNICAL DATA

RTI-01					
Input (supply) terminals:	connecting cable with flat plug				
Connecting cable length:	1,5 m				
Input rated voltage:	230 V AC				
Input voltage tolerance:	+10 ÷ -15 %				
Nominal frequency:	50 / 60 Hz				
Nominal power consumption:	0,4 W				
Transmission:	radio 868,32 MHz				
Transmission way:	unidirectional				
Coding:	addressing transmission				
Maximum number of IR remote control push-buttons:	31				
Range:	up to 200 m in the open area				
Optic signalling of transmission:	LED red diode				
Ambient temperature range:	-10 ÷ +55 °C				
Operating position:	free				
Casing protection degree:	IP20 (EN 60529)				
Protection level:	11				
Overvoltage category:	11				
Pollution degree:	2				
Surge voltage:	1 kV (EN 61000-4-5)				
Dimensions:	Ø75 x 40 mm				
Weight:	0,018 kg				
Reference standard:	ETSI EN 300 220-1, ETSI EN 300 220-2, EN 60950, EN 61000				

APPEARANCE



OPERATION

After pressing the previously programmed push-button of the IR remote control, the transmitter sends a signal with the frequency of 868,32 MHz which controls EXTA FREE receiver. Push-button press code and push-button release code are sent, however the specific character of different IR coding systems may cause system operation delay (maximum 0,5 second). LED red diode indicates transmission is in progress.

PROGRAMMING



Press a push-button in RTI-01 device for about 2 seconds, then release it. LED red diode switches on (constant signal).



Press chosen IR remote control push-button.

6 RTI-01 reacts by means of LED diode:

- a. quick pulsating signal: remote control push-button was properly programmed,
 b. signal switches off for 1 second: remote control push-button was programmed before, RTI-01 returns to the status of waiting for pressing another remote control push-button,
- c. three slow flashes: maximum number of remote controls' push-buttons was remembered, currently pressed push-button was not programmed.

DELETION OF REMOTE CONTROL PUSH-BUTTONS

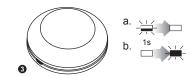
CHOSEN PUSH-BUTTON DELETION





Press a push-button in RTI-01 device for about 5 seconds. then release it. LED red diode switches on and then it switches off for 1 second.

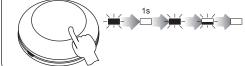
Press the IR remote control push-button which will be deleted.



- RTI-01 reacts by means of LED diode:
- a. quick pulsating signal: remote control push-button was properly deleted, b. signal switches off for 1 second: remote control push-button was not found in memory, RTI-01 returns to the status of waiting for pressing another push-button to be deleted.

DELETION OF ALL PUSH-BUTTONS (WHOLE MEMORY DELETION)

1s



Press a push-button in RTI-01 device for about 10 seconds, then release it. LED red diode switches on and then it switches off for 1 second and switches on again - it pulsates few times and switches off. All push-buttons were deleted from memory

COOPERATION AND OPERATING RANGE

Symbol:	ROP-01	ROP-02	ROB-01	SRP-02	SRP-03	RWG-01	RWL-01	ROM-01	ROM-10	RDP-01	RTN-01
RNK-02	180 m	200 m	200 m	200 m	200 m	250 m	180 m	250 m	250 m	180 m	250 m
RNK-04	180 m	200 m	200 m	200 m	200 m	250 m	180 m	250 m	250 m	180 m	250 m
P-256/8	230 m	250 m	250 m	250 m	250 m	300 m	200 m	300 m	300 m	230 m	300 m
P-257/4 (2)	180 m	200 m	200 m	200 m	200 m	250 m	180 m	250 m	250 m	180 m	250 m
RNM-10	230 m	250 m	250 m	250 m	250 m	300 m	200 m	300 m	300 m	230 m	300 m
RNP-01	160 m	180 m	180 m	180 m	180 m	200 m	160 m	200 m	200 m	160 m	200 m
RNP-02	160 m	180 m	180 m	180 m	180 m	200 m	160 m	200 m	200 m	160 m	200 m
RNL-01	160 m	180 m	180 m	lack*	lack*	200 m	160 m	200 m	200 m	160 m	200 m
RTN-01	200 m	200 m	200 m	200 m	200 m	250 m	200 m	250 m	250 m	200 m	250 m
RCR-01	160 m	180 m	180 m	lack*	lack*	200 m	160 m	200 m	200 m	160 m	200 m
RTI-01	160 m	180 m	180 m	180 m	180 m	200 m	160 m	200 m	200 m	160 m	200 m
RXM-01	230 m	250 m	250 m	250 m	250 m	300 m	200 m	300 m	300 m	230 m	300 m
* 1 shannel transmit	1 abaptal transmitters do not acconstate with roller blind controllers										

* - 1-channel transmitters do not cooperate with roller blind controllers. CAUTION: The given range concerns open area - an ideal condition without any natural or artificial obstacles. If there are some obstacles between a transmitter and a receiver, it is advisable to decrease the range according to: wood and plaster: from 5 to 20 %, bricks: from 10 to 40 %, reinforced concrete: from 40 to 80 %, metal: from 90 to 100%, glass: from 10 to 20 %. Over- and underground medium and high electrical power lines, radio and television transmitters, GSM transmitters set close to a device system have also a negative influence on the range.

WARRANTY CARD

There is 24 months guarantee on the product	
1	 ZAMEL provides a two-year warranty for its products. The ZAMEL warranty does not cover: a) mechanical defects resulting from transport, loading / unloading or other circumstances b) defects resulting from incorrect installation or operation of ZAMEL products; c) defects resulting from any changes made by CUS- TOMERS or third parties, to products sold or equipment necessary for the correct operation of products sold; d) defects resulting from force majeure or other aleatory events for which ZAMEL is not liable; e) power supply (batteries) to be equipped with a device in the moment of sale (if they appear);
	 All complaints in relation to the warranty must be provided by the CUSTOMER in writing to the retailer after discovering a defect.; ZAMEL will review complaints in accordance with existing regulations.;
	 The way a complaint is settled, e.g. replacement of the product, replaced or refund, is left to the discretion of ZAMEL. Guarantee does not exclude, does not limit, nor does it suspend the rights of the PURCHASER resulting from the discrepancy between the goods and the contract.
Salesman stamp and signature, date of sale	