Product data sheet Characteristics

XS8C4A4PCP20

inductive sensor XS8 40x40x117 - PBT - Sn40 mm - 12..48VDC - terminals





Main

Range of product	OsiSense XS	
Series name	General purpose	<u>\$</u>
Sensor type	Inductive proximity sensor	
Device application	Mobile equipment	ة 4
Sensor name	XS8	
Sensor design	Form 40 x 40 x 117	
Size	117 mm	
Body type	Fixed	# # # *
Detector flush mounting acceptance	Non flush mountable	<u> </u>
Material	Plastic	
Enclosure material	PBT	
Type of output signal	Discrete	
Wiring technique	4-wire	
[Sn] nominal sensing distance	40 mm	
Discrete output function	1 NO + 1 NC	. <u>v</u>
Output circuit type	DC	
Discrete output type	PNP	
Electrical connection	Screw-clamp terminals, clamping capacity: 4 x 1.5 mm ²	no de la companya de
[Us] rated supply voltage	1248 V DC with reverse polarity protection	 n n
Switching capacity in mA	<= 200 mA with overload and short-circuit protection	netroi Popped
IP degree of protection	IP65 conforming to IEC 60529 IP67 conforming to IEC 60529 IP69K conforming to DIN 40050	i do
		. <u>.</u> .

Complementary

Complementary		Ţ
Safety level	SILCL 2 conforming to IEC 62061	ية.
	PL = d conforming to EN/ISO 13849-1	È:
	SIL 2 conforming to EN/IEC 61508	
Safety reliability data	SFF = 92 %	. <u></u>

DC = 75 % with appropriate safety controller	
MTTFd = 1546 years	
DEUA - 7 1E 0 1/b	

Detection face	5 positions turret head
Front material	PBT
Sensing range	> 1540 mm
Operating zone	032 mm
Differential travel	315% of Sr
Repeat accuracy	<= 3% of Sr
Cable entry number	1 tapped entry for M20 x 1.5 cable gland
Status LED	LED green for supply on LED yellow for output state
Supply voltage limits	1058 V DC
Switching frequency	<= 200 Hz
Voltage drop	<= 2 V at closed state
Current consumption	015 mA at no-load
Delay first up	<= 7.5 ms
Delay response	<= 1.4 ms
Delay recovery	<= 2.5 ms
Marking	CE
Height	40 mm
Length	40 mm
Width	117 mm
Product weight	0.244 kg

Environment

Product certifications	UL CCC E2 TÜV CSA
Ambient air temperature for operation	-2570 °C
Ambient air temperature for storage	-4085 °C
Vibration resistance	25 gn amplitude = +/- 2 mm (f = 1055 Hz) conforming to IEC 60068-2-6
Shock resistance	50 gn for 11 ms conforming to EN 60068-2-27

Offer Sustainability

Sustainable offer status	Green Premium product
RoHS (date code: YYWW)	Compliant - since 1213 - Schneider Electric declaration of conformity
	Schneider Electric declaration of conformity
REACh	Reference not containing SVHC above the threshold
	Reference not containing SVHC above the threshold
Product environmental profile	Available
	Product environmental
Product end of life instructions	Need no specific recycling operations

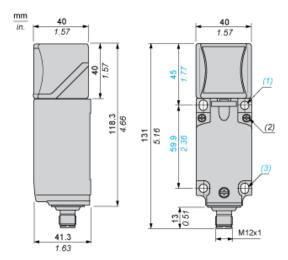
Contractual warranty

Ochtraditian Wallanty	
Warranty period	18 months

Product data sheet **Dimensions Drawings**

XS8C4A4PCP20

Dimensions



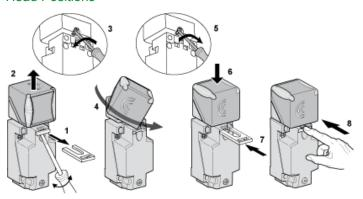
- (1) (2) (3)
- 2 holes Ø 5,45 mm / Ø 0.21 in. (Tightening torque: < 1,5 Nm / < 13.3 lb-in.) 3 screws M3,5. (Tightening torque: < 1,2 Nm / < 10.6 lb-in.) 2 elongated holes 5,4 x 7,4 mm / 0.21 x 0.29 in. (Tightening torque: < 1,5 Nm / < 13.3 lb-in.)

Product data sheet Mounting and Clearance

XS8C4A4PCP20

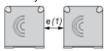
Mounting

Head Positions



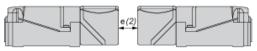
Setting-up Precautions

Side by Side



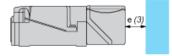
e (1) ≥ 160

Face to Face



e (2) ≥ 320

Facing a Metal Object



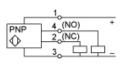
e (3) ≥ 120

Product data sheet Connections and Schema

XS8C4A4PCP20

Wiring Schemes

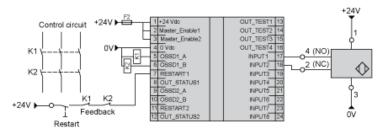
4-Wire DC



XS8C4A4PCP20

SIL 2 Wiring Scheme

With Preventa XPSMF40 Safety PLC



SFF: (Safe Failure Fraction): 92,68 % DC: (Diagnosis Coverage): 75,8 %