Product data sheet Characteristics

XS8C4A1PCN12

inductive sensor XS8 40x40x117 - PBT - Sn20 mm - 12..48VDC - terminals





Main

Range of product	OsiSense XS	
Series name	General purpose	<u>{</u>
Sensor type	Inductive proximity sensor	
Device application	Mobile equipment	
Sensor name	XS8	
Sensor design	Form 40 x 40 x 117	reliability
Size	117 mm	
Body type	Fixed	uitability
Detector flush mounting acceptance	Flush mountable	S
Material	Plastic	imi
Enclosure material	PBT	a
Type of output signal	Discrete	
Wiring technique	4-wire	
[Sn] nominal sensing distance	20 mm	
Discrete output function	1 NO + 1 NC	. <u>v.</u>
Output circuit type	DC	 or or
Discrete output type	PNP	
Electrical connection	Screw-clamp terminals, clamping capacity: 4 x 1.5 mm²	Substitute
[Us] rated supply voltage	1248 V DC with reverse polarity protection	
Switching capacity in mA	<= 200 mA with overload and short-circuit protection	
IP degree of protection	IP65 conforming to IEC 60529 IP67 conforming to IEC 60529 IP69K conforming to DIN 40050	ion is not intended
		<u>.</u>

Complementary		
Safety level	SILCL 2 conforming to IEC 62061	
	PL = d conforming to EN/ISO 13849-1	Ė
	SIL 2 conforming to EN/IEC 61508	ā
Safety reliability data	SFF = 92 %	

DC = 75 % with appropriate safety controller	
MTTFd = 1546 years	
DELIA - 7 4E 0 1/b	

Detection face	5 positions turret head
Front material	PBT
Sensing range	> 1540 mm
Operating zone	016 mm
Differential travel	315% of Sr
Repeat accuracy	<= 3% of Sr
Cable entry number	1 tapped entry for 1/2" NPT cable gland
Status LED	LED green for supply on LED yellow for output state
Supply voltage limits	1058 V DC
Switching frequency	<= 300 Hz
Voltage drop	<= 2 V at closed state
Current consumption	015 mA at no-load
Delay first up	<= 7.5 ms
Delay response	<= 1.2 ms
Delay recovery	<= 1.8 ms
Marking	CE
Height	40 mm
Length	40 mm
Width	117 mm
Product weight	0.244 kg

Environment

CSA
CCC
ΤÜV
E2
UL
-2570 °C
-4085 °C
25 gn amplitude = +/- 2 mm (f = 1055 Hz) conforming to IEC 60068-2-6
50 gn for 11 ms conforming to EN 60068-2-27

Offer Sustainability

Sustainable offer status	Green Premium product	
RoHS (date code: YYWW)	Compliant - since 1213 - Schneider Electric declaration of conformity	
	Schneider Electric declaration of conformity	
REACh	Reference not containing SVHC above the threshold	
	Reference not containing SVHC above the threshold	
Product environmental profile	Available	
	Product environmental	
Product end of life instructions	Need no specific recycling operations	

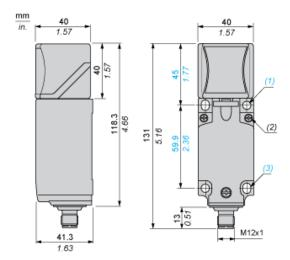
Contractual warranty

Contractical Warranty	
Warranty period	18 months

Product data sheet **Dimensions Drawings**

XS8C4A1PCN12

Dimensions



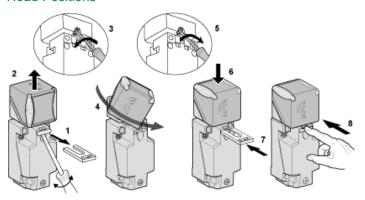
- 2 holes Ø 5,45 mm / Ø 0.21 in. (Tightening torque: < 1,5 Nm / < 13.3 lb-in.) 3 screws M3,5. (Tightening torque: < 1,2 Nm / < 10.6 lb-in.) 2 elongated holes 5,4 x 7,4 mm / 0.21 x 0.29 in. (Tightening torque: < 1,5 Nm / < 13.3 lb-in.) (1) (2) (3)

Product data sheet Mounting and Clearance

XS8C4A1PCN12

Mounting

Head Positions

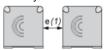


XS8C4A1PCN12

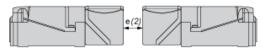
Setting-up Precautions

Minimum Mounting Distances (mm)

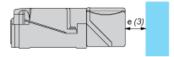
Side by Side



e (1) ≥ 80 Face to Face



e (2) ≥ 160 Facing a Metal Object



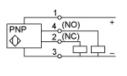
e (3) ≥ 60

Product data sheet Connections and Schema

XS8C4A1PCN12

Wiring Schemes

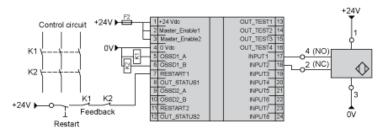
4-Wire DC



XS8C4A1PCN12

SIL 2 Wiring Scheme

With Preventa XPSMF40 Safety PLC



SFF: (Safe Failure Fraction): 92,68 % DC: (Diagnosis Coverage): 75,8 %