Product data sheet Characteristics

XS8C4A1PCM12

inductive sensor XS8 40x40x117 - PBT - Sn20 mm - 12..48VDC - M12





Main

TT COLO		
Range of product	OsiSense XS	
Series name	General purpose	
Sensor type	Inductive proximity sensor	
Device application	Mobile equipment	
Sensor name	XS8	
Sensor design	Form 40 x 40 x 117	
Size	117 mm	
Body type	Fixed	
Detector flush mounting acceptance	Flush mountable	
Material	Plastic	
Enclosure material	PBT	
Type of output signal	Discrete	
Wiring technique	4-wire	
[Sn] nominal sensing distance	20 mm	
Discrete output function	1 NO + 1 NC	
Output circuit type	DC	
Discrete output type	PNP	
Electrical connection	4 pins M12 male connector	
[Us] rated supply voltage	1248 V DC with reverse polarity protection	
Switching capacity in mA	<= 200 mA with overload and short-circuit protection	
IP degree of protection IP65 conforming to IEC 60529 IP67 conforming to IEC 60529 IP69K conforming to DIN 40050		

Complementary		
Safety level	SILCL 2 conforming to IEC 62061	ية.
	PL = d conforming to EN/ISO 13849-1	Ė
	SIL 2 conforming to EN/IEC 61508	ā
Safety reliability data	SFF = 92 %	

DC = 75 % with appropriate safety controller		
MTTFd = 1546 years		
PFHd = 7.4E-8 1/h		

Detection face	5 positions turret head	
Front material	PBT	
Sensing range	> 1540 mm	
Operating zone	016 mm	
Differential travel	315% of Sr	
Repeat accuracy	<= 3% of Sr	
Status LED	1 LED green for supply on 1 LED yellow for output state	
Supply voltage limits	1058 V DC	
Switching frequency	<= 300 Hz	
Voltage drop	<= 2 V at closed state	
Current consumption	015 mA at no-load	
Delay first up	<= 7.5 ms	
Delay response	<= 1.2 ms	
Delay recovery	<= 1.8 ms	
Marking	CE	
Height	40 mm	
Length	40 mm	
Width	129 mm	
Product weight	0.244 kg	

Environment

Environment		
Product certifications	CCC	
	CSA	
	ΤÜV	
	UL	
	E2	
Ambient air temperature for operation	n -2570 °C	
Ambient air temperature for storage	-4085 °C	
Vibration resistance	25 gn amplitude = +/- 2 mm (f = 1055 Hz) conforming to IEC 60068-2-6	
Shock resistance	50 gn for 11 ms conforming to EN 60068-2-27	

Offer Sustainability

Green Premium product	
Compliant - since 1213 - Schneider Electric declaration of conformity	
Schneider Electric declaration of conformity	
Reference not containing SVHC above the threshold	
Reference not containing SVHC above the threshold	
Available	
Product environmental	
Need no specific recycling operations	
	Compliant - since 1213 - Schneider Electric declaration of conformity Schneider Electric declaration of conformity Reference not containing SVHC above the threshold Reference not containing SVHC above the threshold Available Product environmental

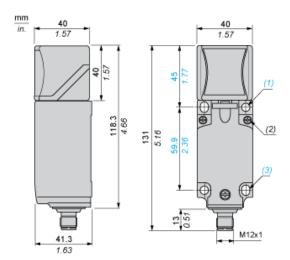
Contractual warranty

Warranty period	18 months	

Product data sheet **Dimensions Drawings**

XS8C4A1PCM12

Dimensions



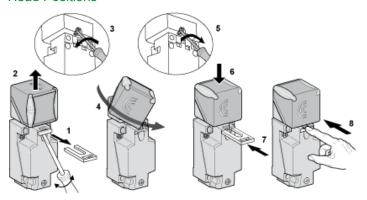
- 2 holes Ø 5,45 mm / Ø 0.21 in. (Tightening torque: < 1,5 Nm / < 13.3 lb-in.) 3 screws M3,5. (Tightening torque: < 1,2 Nm / < 10.6 lb-in.) 2 elongated holes 5,4 x 7,4 mm / 0.21 x 0.29 in. (Tightening torque: < 1,5 Nm / < 13.3 lb-in.) (1) (2) (3)

Product data sheet Mounting and Clearance

XS8C4A1PCM12

Mounting

Head Positions

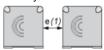


XS8C4A1PCM12

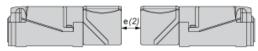
Setting-up Precautions

Minimum Mounting Distances (mm)

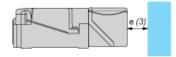
Side by Side



e (1) ≥ 80 Face to Face



e (2) ≥ 160 Facing a Metal Object



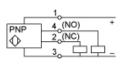
e (3) ≥ 60

Product data sheet Connections and Schema

XS8C4A1PCM12

Wiring Schemes

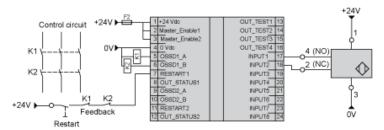
4-Wire DC



XS8C4A1PCM12

SIL 2 Wiring Scheme

With Preventa XPSMF40 Safety PLC



SFF: (Safe Failure Fraction): 92,68 % DC: (Diagnosis Coverage): 75,8 %