Product data sheet Characteristics

XS8C4A1NCG13

inductive sensor XS8 40x40x117 - PBT - Sn20 mm - 12..48VDC - terminals





Main

Range of product	OsiSense XS	
Series name	General purpose	
Sensor type	Inductive proximity sensor	
Device application	Mobile equipment	
Sensor name	XS8	
Sensor design	Form 40 x 40 x 117	
Size	117 mm	
Body type	Fixed	: : : : : :
Detector flush mounting acceptance	Flush mountable	
Material	Plastic	
Enclosure material	PBT	
Type of output signal	Discrete	
Wiring technique	4-wire	
[Sn] nominal sensing distance	20 mm	ç
Discrete output function	1 NO + 1 NC	.0
Output circuit type	DC	
Discrete output type	NPN	
Electrical connection	Screw-clamp terminals, clamping capacity: 4 x 1.5 mm²	
[Us] rated supply voltage	1248 V DC with reverse polarity protection	0
Switching capacity in mA	<= 200 mA with overload and short-circuit protection	
IP degree of protection	IP65 conforming to IEC 60529 IP67 conforming to IEC 60529 IP69K conforming to DIN 40050	
		<u>.</u>

Complementary

Complementary		
Detection face	5 positions turret head	
Front material	PBT	e
Sensing range	> 1540 mm	<u></u> 2

Operating zone	016 mm
Differential travel	315% of Sr
Repeat accuracy	<= 3% of Sr
Cable entry number	1 tapped entry for Pg 13.5 cable gland
Status LED	1 LED green for supply on 1 LED yellow for output state
Supply voltage limits	1058 V DC
Switching frequency	<= 300 Hz
Voltage drop	<= 2 V at closed state
Current consumption	015 mA at no-load
Delay first up	<= 7.5 ms
Delay response	<= 1.2 ms
Delay recovery	<= 1.8 ms
Marking	CE
Height	40 mm
Length	40 mm
Width	117 mm
Product weight	0.244 kg

Environment

Livioninon		
Product certifications	CCC	
	CSA	
	UL	
	E2	
Ambient air temperature for operation	-2570 °C	
Ambient air temperature for storage	-4085 °C	
Vibration resistance	25 gn amplitude = +/- 2 mm (f = 1055 Hz) conforming to IEC 60068-2-6	
Shock resistance	50 gn for 11 ms conforming to EN 60068-2-27	

Offer Sustainability

Sustainable offer status	Green Premium product	
RoHS (date code: YYWW)	Compliant - since 1213 - Schneider Electric declaration of conformity	
	Schneider Electric declaration of conformity	
REACh	Reference not containing SVHC above the threshold	
	Reference not containing SVHC above the threshold	
Product environmental profile	Available	
	Product environmental	
Product end of life instructions	Need no specific recycling operations	

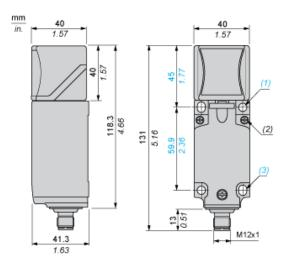
Contractual warranty

Contractual warranty		
Warranty period	18 months	

Product data sheet **Dimensions Drawings**

XS8C4A1NCG13

Dimensions



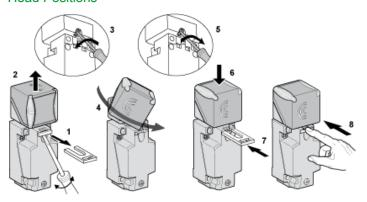
- (1) (2) (3)
- 2 holes Ø 5,45 mm / Ø 0.21 in. (Tightening torque: < 1,5 Nm / < 13.3 lb-in.) 3 screws M3,5. (Tightening torque: < 1,2 Nm / < 10.6 lb-in.) 2 elongated holes 5,4 x 7,4 mm / 0.21 x 0.29 in. (Tightening torque: < 1,5 Nm / < 13.3 lb-in.)

Product data sheet Mounting and Clearance

XS8C4A1NCG13

Mounting

Head Positions

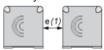


XS8C4A1NCG13

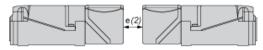
Setting-up Precautions

Minimum Mounting Distances (mm)

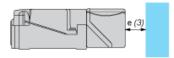
Side by Side



e (1) ≥ 80 Face to Face



e (2) ≥ 160 Facing a Metal Object



e (3) ≥ 60

Product data sheet Connections and Schema

XS8C4A1NCG13

Wiring Schemes

4-Wire DC

