



Innovator in Electronics

Murata Manufacturing Co., Ltd.

Cat.No.S21E-4



HIC[®] in this catalog are the trademarks of Murata Manufacturing Co., Ltd.

Part	Numbering
1	Dual Type Pyroelectric Infrared Sensor IRA-E700 Series
2	Quad Type Pyroelectric Infrared Sensor IRA-E900 Series
3	Quad Type Pyroelectric Infrared Sensor IRA-E940ST1 Series
4	Temperature Compensation Single Type Pyroelectric Infrared Sensor
	IRA-E420 Series
Pyro	pelectric Infrared Sensor IRA Series Characteristics Data
Fres	snel Lens
Noti	ice



Part Numbering		
Pyroelectric Infrared Sensor		
(Part Number) IR A- E710ST 1 1 2 3 4		
Product ID		
ОТуре		
3 Characteristics		
Individual Specification Code		
* Part Number shows only an example which might be different from actual part number		

from actual part number. * "Ocharacteristics" and "Olndividual Specification Code" might have different digit number from actual Part Number.





Dual Type Pyroelectric Infrared Sensor IRA-E700 Series

Pyroelectric infrared sensors, IRA series, exhibit high sensitivity and reliable performance made possible by Murata's ceramic technology and Hybrid IC technique expertise developed over many years. IRA-E700 series realizes cost benefits and higher performance with a new infrared sensor element of improved material parameters and fabrication.

IRA-E700 series is available in two types.

IRA-E710ST0 has enhanced immunity to RFI (Radio Frequency Interference).

Features


- 1. High sensitivity and excellent S/N ratio
- 2. High stability to temperature changes
- 3. Slight movement can be detectable.
- 4. High immunity to external noise (Vibration, RFI etc.)
- 5. Custom design is available.
- 6. Higher in cost-performance

Applications

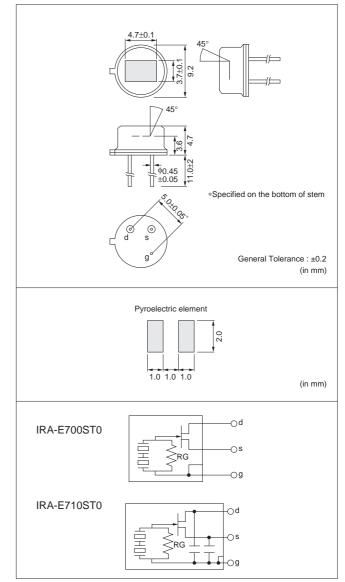
- 1. Security
- 2. Lighting appliances
- 3. Household or other appliances

■Rating (25°C)

Part Number	IRA-E700ST0	IRA-E710ST0
Responsivity (500K, 1Hz, 1Hz)	4.3mV _{p-p} (Typ.)	
Field of View	$\theta_1 = \theta_2$	2=45°
Optical Filter	5µm loi	ng-pass
Electrode	(2.0×1.0	0mm)×2
Supply Voltage	2 to	15V
Operating Temperature	-40 to	o 70℃
Storage Temperature	-40 to 85℃	



Dimensions & Circuit Diagrams





Quad Type Pyroelectric Infrared Sensor IRA-E900 Series

Pyroelectric infrared sensors, IRA series, exhibit high sensitivity and reliable performance made possible by Murata's ceramic technology and Hybrid IC technique expertise developed over many years. IRA-E900 series realizes cost benefits and higher performance with a new infrared sensor element of

improved material parameters and fabrication. IRA-E900 series is available in two types. IRA-E910ST1 has enhanced immunity to RFI (Radio Frequency Interference).

Features


- 1. High sensitivity and excellent S/N ratio
- 2. High stability to temperature changes
- 3. Slight movement can be detectable.
- 4. Non directional sensing with wide F.O.V.
- 5. High immunity to external noise (Vibration, RFI etc.)
- 6. Custom design is available.
- 7. Higher in cost-performance

Applications

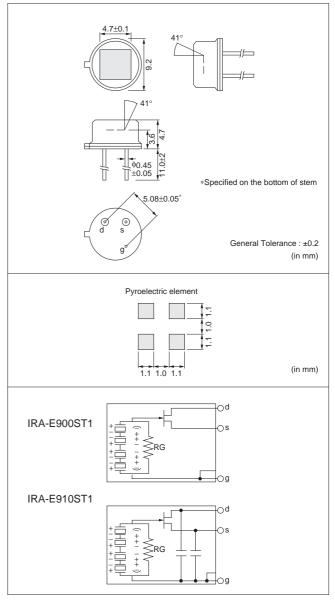
- 1. Security
- 2. Lighting appliances
- 3. Household or other appliances

■ Rating (25°C)

Part Number	IRA-E900ST1	IRA-E910ST1
Responsivity (500K, 1Hz, 1Hz)	3.3mV _{p-p} (Typ.)	
Field of View	$\theta_1=\theta_2=41^{\circ}$	
Optical Filter	5µm long-pass	
Electrode (1.1×1.1mm)×4		1mm)×4
Supply Voltage	3 to	15V
Operating Temperature	-25 to 55℃	
Storage Temperature	-40 to 85℃	



Dimensions & Circuit Diagrams







Quad Type Pyroelectric Infrared Sensor IRA-E940ST1 Series

muRata

3

Pyroelectric infrared sensors, IRA series, exhibit high sensitivity and reliable performance made possible by Murata's ceramic technology and Hybrid IC technique expertise developed over many years.

IRA-E940ST1 realizes cost benefits and higher performance with a new infrared sensor element of improved material parameters and fabrication.

IRA-E940ST1 which has quad elements and 2 outputs will detect the human body more correctly with OR/AND logic circuit.

Features


- 1. High sensitivity and excellent S/N ratio
- 2. High stability to temperature changes
- 3. High immunity to external noise (Vibration, RFI etc.)
- 4. Higher in cost-performance
- 5. Custom design is available.

Applications

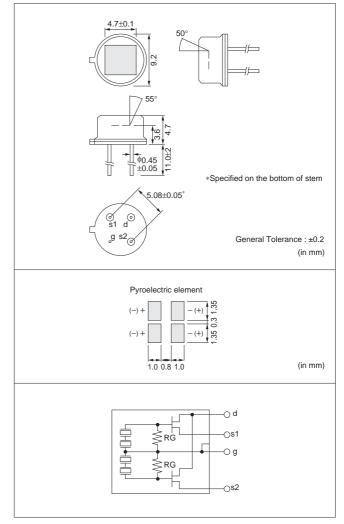
- 1. Security
- 2. Lighting appliances
- 3. Household or other appliances

■ Rating (25°C)

Part Number	IRA-E940ST1
Responsivity (500K, 1Hz, 1Hz)	3.3mV _{p-p} (Тур.)
Field of View	$\theta_1=55^\circ, \theta_2=50^\circ$
Optical Filter	5µm long-pass
Electrode	(1.35×1.0mm)×4
Supply Voltage	2 to 15V
Operating Temperature	-25 to 55℃
Storage Temperature	-40 to 85℃



Dimensions & Circuit Diagrams







Temperature Compensation Single Type Pyroelectric Infrared Sensor IRA-E420 Series

Single type pyroelectric infrared sensors IRA-E420 series have a temperature compensation element. They are suitable for flame detection and gas detection.


Features

- 1. High stability against abrupt ambient temperature changes
- 2. High immunity to external noise (Vibration, RFI etc.)
- 3. Custom design is available with varying optical filter.

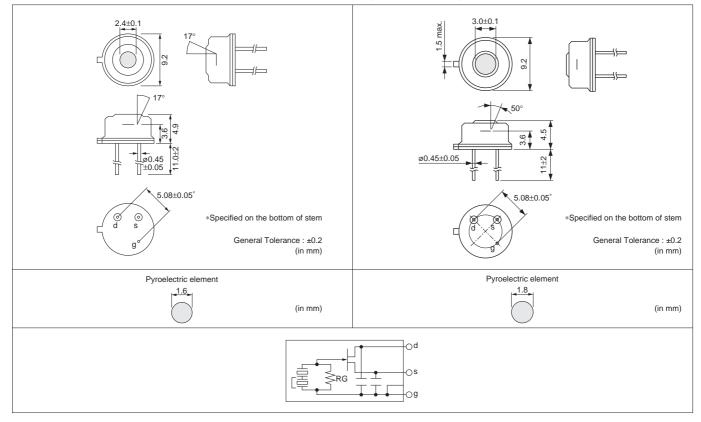
Applications

Part Number	Optical Filter	Applications
IRA-E420S1	Silicon	1-15µm infrared detection
IRA-E420QW1	4.3µm band-pass	Flame detection
IRA-E420SW1	4.45µm band-pass	Flame detection

Dimensions & Circuit Diagrams (IRA-E420S1, IRA-E420QW1)



(IRA-E420SW1)





ANote Please read rating and ACAUTION (for storage, operating, rating, soldering, mounting and handling) in this PDF catalog to prevent smoking and/or burning, etc. This catalog has only typical specifications. Therefore, you are requested to approve our product specifications or to transact the approval sheet for product specifications before ordering.

■ Rating (25°C)

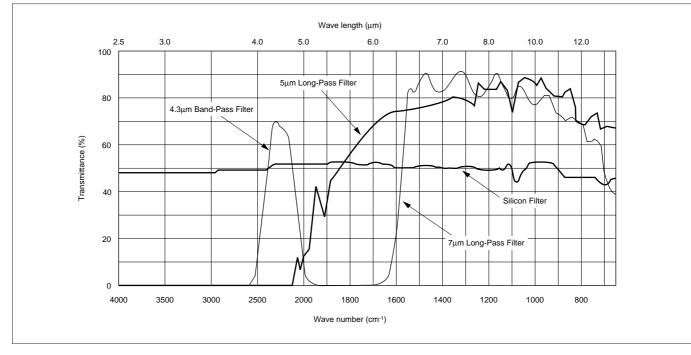
Part Number	IRA-E420S1	IRA-E420QW1	IRA-E420SW1
Responsivity (500K, 1Hz, 1Hz)	3.4mV _{p-p} (Тур.)	1.3mV _{p-p} (Typ.)*	0.45mV _{p-p} (Typ.)
Field of View	$\theta_1 = \theta_2$	=17°	$\theta_1 = \theta_2 = 50^{\circ}$
Optical Filter	Silicon	4.3µm band-pass	4.45µm band-pass
Electrode	ø1.6mm		ø1.8mm
Supply Voltage	3 to 15V		1
Operating Temperature	-25 to 70°C	-25 to 55℃	-25 to 70°C
Storage Temperature		-30 to 100℃	

* 700K, 5Hz, 1Hz

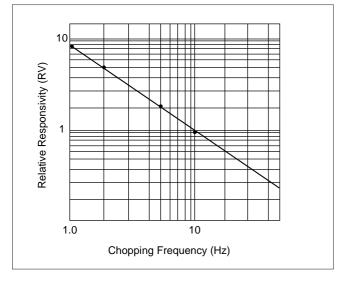


Pyroelectric Infrared Sensor IRA Series Characteristics Data

Spectral Response of Window Materials



Frequency Characteristics



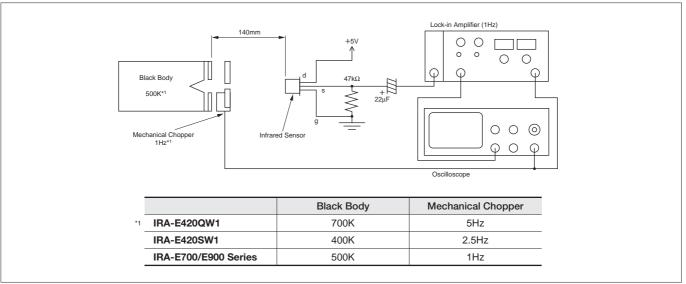


4

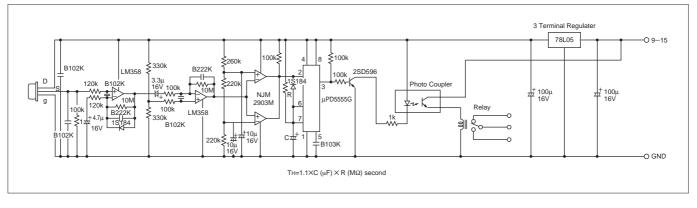


Pyroelectric Infrared Sensor IRA Series Characteristics Data

Test Method of Sensitivity



■ Typical Application Circuit (Human Detection)





Pyroelectric Infrared Sensor IRA Series Characteristics Data

Reliability Test

IRA-E700 series, IRA-E900 series

Item	Test Conditions	Criteria	
High Temperature	100°C for 500 hrs.		
Low Temperature	-40°C for 500 hrs.	After test completion, leave for three hours in	
Humidity	60°C, 95% RH for 500 hrs.	normal humidity temperature conditions, and	
Heat Cycle	20 times of following cycle. −25°C, 30 min.⇔Room temp., 30 min.⊕ 分Room temp., 30 min.⇔55°C, 30 min.	then measure. 1. External appearance: No significant damage	
Vibration	Apply vibration of amplitude of 1.5mm with 10 to 55Hz band to each of 3 perpendicular directions for 60 min.	2. Sensitivity: Tolerance within 20% deviation from original	
Shock	Apply shock of 100G sinewave by standard shock tester to each of 3 perpendicular directions.	value 3. Noise: Maximum tolerance +100mV of original valu	
Soldering Heat	Immerse up to 3.0mm from can case in solder bath of 260±5℃ for 10±1 s.		
Hermetic Sealing	Conform to MIL-STD-202F chapter 112D, condition D. Immerse in fluorocarbon bath (FC-40) of 125±5℃ for 20 s.	No generation of bubbles	

IRA-E420 series

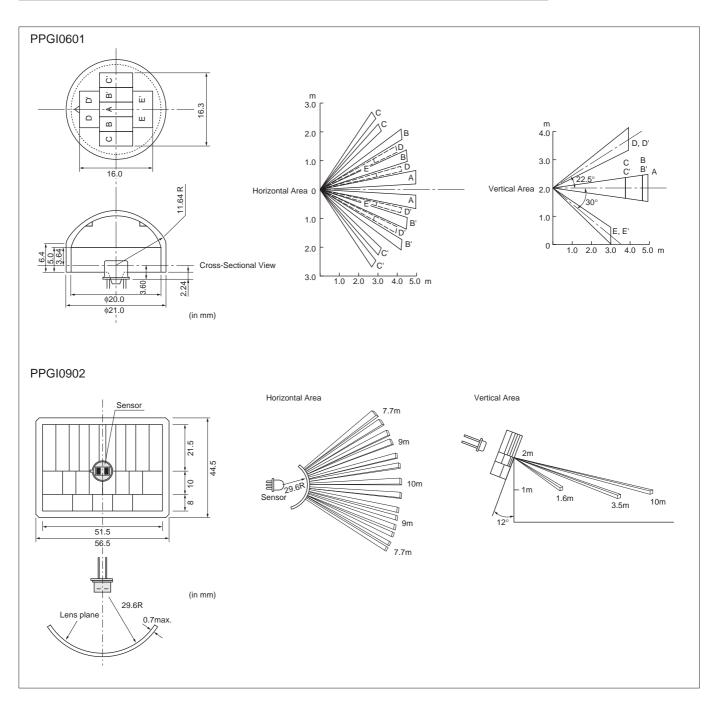
Item	Test Conditions	Criteria	
High Temperature	100°C for 500 hrs.	After test completion, locus for three hours in	
Low Temperature	−30℃ for 500 hrs.	After test completion, leave for three hours in	
Humidity	60°C, 95% RH for 500 hrs.	normal humidity temperature conditions, and	
	20 times of following cycle.	then measure.	
Heat Cycle	cle −25℃, 30 min.⇔Room temp., 30 min.⊕	1. External appearance:	
	û Room temp., 30 min.⇔55℃, 30 min.	No significant damage	
	Apply vibration of amplitude of 1.5mm with 10 to 55Hz band to each of 3	2. Sensitivity:	
Vibration	perpendicular directions for 60 min.	Tolerance within 20% deviation from original	
	Apply shock of 100G sinewave by standard shock tester to each of 3	value	
Shock	perpendicular directions.	3. Noise:	
Soldering Heat	Immerse up to 3.0mm from can case in solder bath of $260\pm5^{\circ}C$ for 10 ± 1 s.	Maximum tolerance +100mV of original val	
	Conform to MIL-STD-202F chapter 112D, condition D.		
Hermetic Sealing	Immerse in fluorocarbon bath (FC-40) of 125±5℃ for 20 s.	No generation of bubbles	



4

Pyroelectric Infrared Sensors/Fresnel Lens

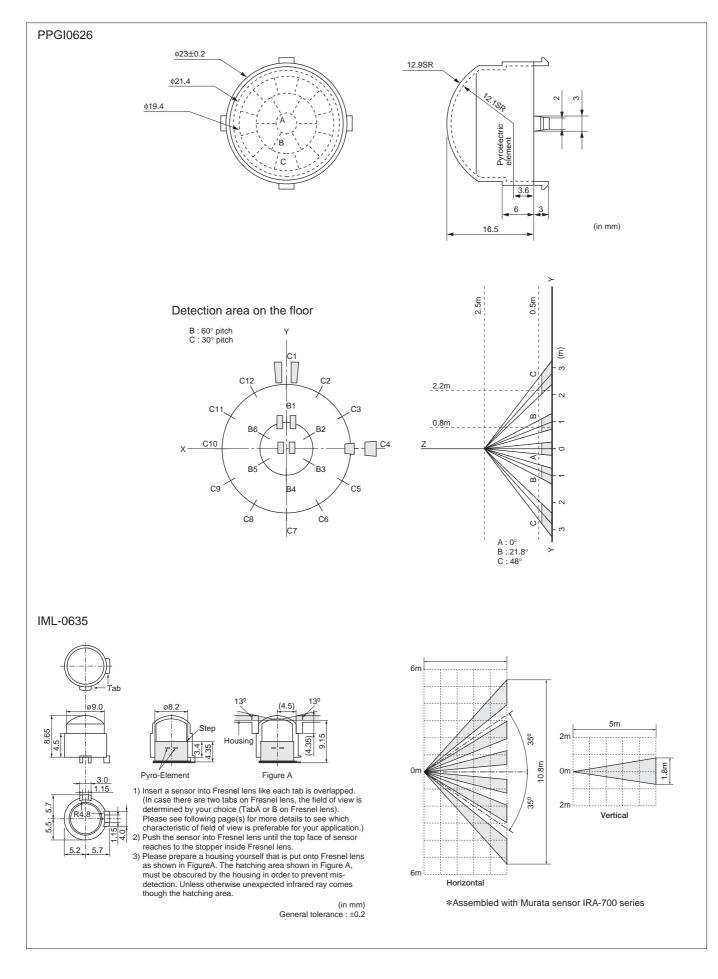






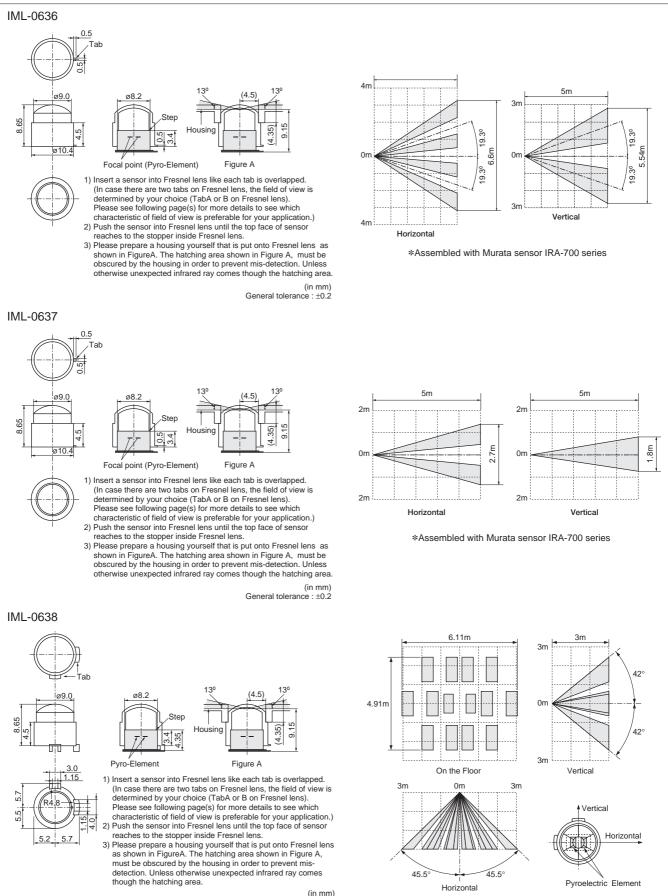
Pyroelectric Infrared Sensors/Fresnel Lens





muRata

Pyroelectric Infrared Sensors/Fresnel Lens



Freshel lens are available upon request.

Assembled with Murata sensor IRA-700 Series

General tolerance : ±0.2



Notice

Notice

1. Caution (Design)

- (1) Please make sure that your product has been evaluated and confirmed against your specifications when our product is mounted to your product.
- (2) Be sure to provide an appropriate fail-safe function on your product to prevent a second damage that may be caused by the abnormal function or the failure of our product.
- (3) In case of outdoor use, suitable optical filter and water and humidity proof structure should be applied.
- (4) To prevent failure or malfunction, please use a stabilized power supply.
- (5) Please avoid using the sensor in the following conditions because it may cause failure or malfunction.
 - (a) in such a fluid as water, alcohol etc. corrosive gas $(SO_2, Cl_2, NO_x \text{ etc.})$ or sea breeze
 - (b) in high humidity
 - (c) in a place exposed directly to sunlight or headlights of automobile
 - (d) in a place exposed to rapid ambient temperature change
 - (e) in a place exposed directly to an air-conditioner or heat vent
 - (f) strong vibrations
 - (g) in a place exposed to strong electromagnetic field
 - (h) in such a place where infrared ray is shaded
 - (i) in any other place similar to the above (a) through (h)

2. Caution (Mounting)

(1) Soldering

(a) Hand soldering should be applied.

(b) Soldering should be done quickly as following.

Temperature of soldering iron : 350°C		
Distance from can case	Period of time	
1 to 3mm	Within 3 seconds per point	
Over 3mm	Within 10 seconds per point	

(c) Soldering flux should be rosin flux and not contain more than 0.2wt% chlorine.

Soldering flux should be removed after soldering.

(2) Cleaning

Soldering flux should be removed after soldering. Soldering flux may cause malfunction or degradation of character unless sufficiently cleaned.

3. Caution (Handling and Storage)

- (1) The optical filter of the sensor should not be scratched or soiled.
- (2) Strong shock should be avoided.
- (3) Electrostatics and strong electromagnetic field should be avoided.
- (4) The sensor should be kept on conductive sponge.
- (5) High temperature, high humidity, fluid such as water or alcohol etc., corrosive gas (SO₂, Cl₂, NO_x etc.) and sea breeze should be avoided.



1. Export Control

(For customers outside Japan)

Murata products should not be used or sold for use in the development, production, stockpiling or utilization of any conventional weapons or mass-destructive weapons (nuclear weapons, chemical or biological weapons, or missiles), or any other weapons.

(For customers in Japan) For products which are controlled items subject to the "Foreign Exchange and Foreign Trade Law" of Japan, the export license specified by the law is required for export.

2. Please contact our sales representatives or product engineers before using the products in this catalog for the applications listed below, which require especially high reliability for the prevention of defects which might directly damage to a third party's life, body or property, or when one of our products is intended for use in applications other than those specified in this catalog.

- 1 Aircraft equipment
 - 2 Aerospace equipment ④ Power plant equipment
- ③ Undersea equipment
- (5) Medical equipment
- 6 Transportation equipment (vehicles, trains, ships, etc.)
- ⑦ Traffic signal equipment
- (8) Disaster prevention / crime prevention equipment (9) Data-processing equipment 1 Application of similar complexity and/or reliability requirements to the applications listed in the above
- 3. Product specifications in this catalog are as of August 2005. They are subject to change or our products in it may be discontinued without advance notice. Please check with our sales representatives or product engineers before ordering. If there are any questions, please contact our sales representatives or product engineers
- 4. Please read rating and ACAUTION (for storage, operating, rating, soldering, mounting and handling) in this catalog to prevent smoking and/or burning, etc.
- 5. This catalog has only typical specifications because there is no space for detailed specifications. Therefore, please approve our product specifications or transact the approval sheet for product specifications before ordering.
- 6. Please note that unless otherwise specified, we shall assume no responsibility whatsoever for any conflict or dispute that may occur in connection with the effect of our and/or a third party's intellectual property rights and other related rights in consideration of your use of our products and/or information described or contained in our catalogs. In this connection, no representation shall be made to the effect that any third parties are authorized to use the rights mentioned above under licenses without our consent.
- 7. No ozone depleting substances (ODS) under the Montreal Protocol are used in our manufacturing process.

muRata Murata Manufacturing Co., Ltd.

http://www.murata.com/

Head Office

1-10-1, Higashi Kotari, Nagaokakyo-shi, Kyoto 617-8555, Japan Phone: 81-75-951-9111

International Division 3-29-12, Shibuya, Shibuya-ku, Tokyo 150-0002, Japan Phone: 81-3-5469-6123 Fax: 81-3-5469-6155 E-mail: intl@murata.co.jp